



Staff Achievements

Dr. MOHAMED KHAISAR

Awards:

JSS Prathibha Prashasthi 3rd Rank in MTech for VTU

Prof. VIJAYA RAGHU B

"Shishyaru Mechida Guru" awardee for the year 2012 in Techinical Education by Negila Yogi Sangha, Mysore

Prof. Y D CHETHAN

 Secured "BEST PAPER AWARD" for the technical paper entitled "Machined Surface Monitoring in Turning Using Histogram Analysis by Machine Vision" in "International Conference on Emerging Trends in Materials and Manufacturing Engineering (IMME17) held in National Institute Technology,(NIT-Trichy) Tiruchirappalli during March 10-12,2017

Prof. KISHAN G S

"Guru Bhushana" awardee for the year 2017 by Karnataka Rajya Shikshara Parishath

Prof. RAKESH R

 $1^{\rm st}$ Rank and Gold Medalist in MTech Industrial Automation Engineering, at VTU Belagavi for the year 2013

Sd/-Dr. Mohammed Khaisar Head of the Department, Department of Mechanical Engineering MIT Mysore





| 1 | INTERCOLLEGIATE TECHNICAL QUIZ & TECHNICAL TALK COMPETITION | Vidya Vardhaka College of Engineering, Mysore | First prize Sanjana U Ajjanna in TECHNICAL TALK Third prize Rakesh Sharma & Rabin Pradhan in TECHNICAL QUIZ |
|---|--|--|--|
| 2 | AQUEST QUIZ COMPETION | Vidya Vardhaka College of Engineering, Mysore | 2nd PRIZE ARVIND L & RAKESH S 3rd PRIZE NISHANTH R & MAHENDRA GOWDA |

Sd/-Dr. Mohammed Khaisar Head of the Department, Department of Mechanical Engineering

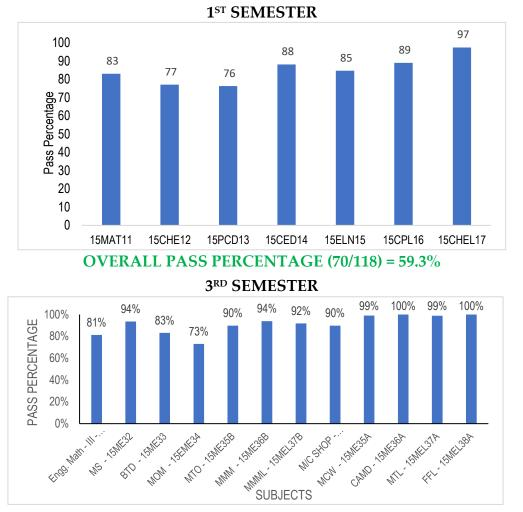
MIT Mysore





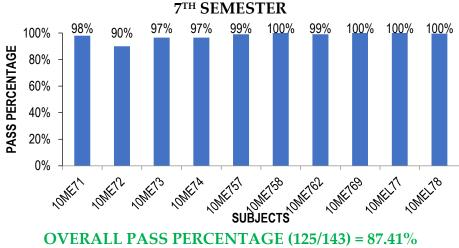
Result Analysis

ACADEMIC YEAR 2016-17 (ODD SEMESTER)



OVERALL PASS PERCENTAGE (88/144) = 61.11%

5TH SEMESTER RESULT ANALYSIS - 5TH SEM - 2016-17 (ODD SEGM() 100% 99% 99% 96% 97% 95% 100% 88% PASS PERCENTAGE 80% 60% 40% 20% 0% 10AL51 10ME52 10ME53 10ME54 10ME55 10ME5610MEL5710MEL58 SUBJECTS OVERALL PASS PERCENTAGE (100/124) = 80.64%



OVERALL PASS PERCENTAGE (125/143) = 87.41%

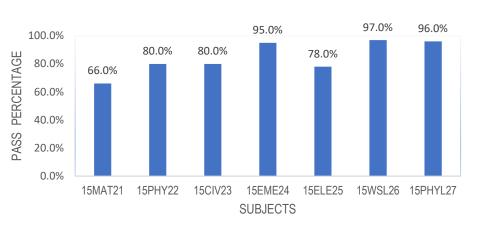




Result Analysis

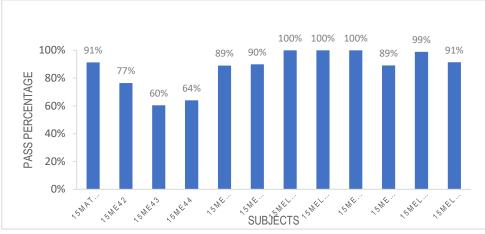
ACADEMIC YEAR 2016-17 (EVEN SEMESTER)

2ND SEMESTER

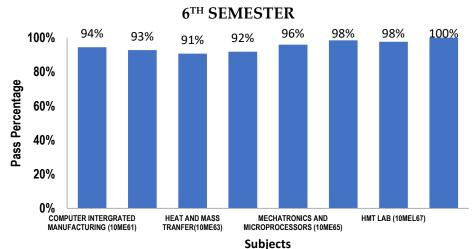


OVERALL PASS PERCENTAGE (66/117) = 60%

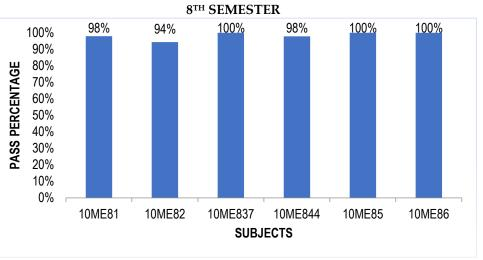
4TH SEMESTER



OVERALL PASS PERCENTAGE (64/139) = 46%



OVERALL PASS PERCENTAGE (90/124) = 73%



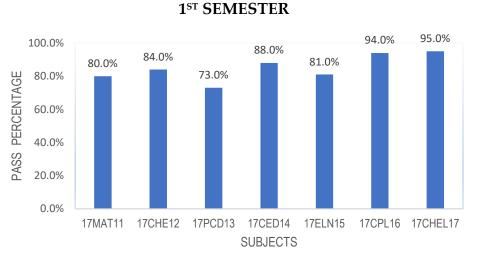
OVERALL PASS PERCENTAGE (133/143) = 93.00%



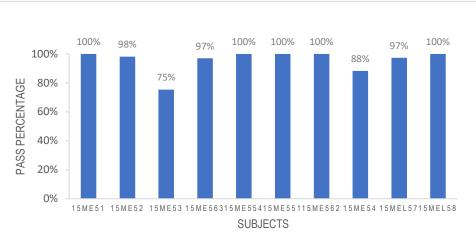


Result Analysis

ACADEMIC YEAR 2017-18 (ODD SEMESTER)

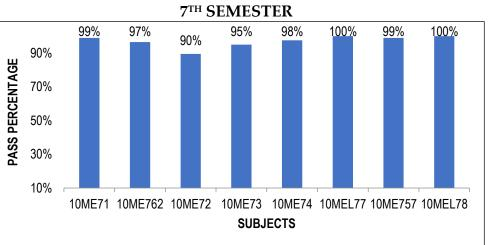


OVERALL PASS PERCENTAGE (75/120) = 62.50%



OVERALL PASS PERCENTAGE (80/114) =70.17 %





OVERALL PASS PERCENTAGE (100/122) =81.90 %

3RD SEMESTER


5TH SEMESTER



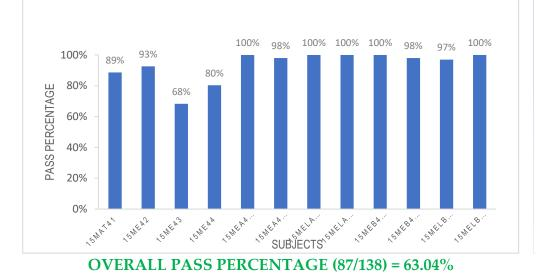


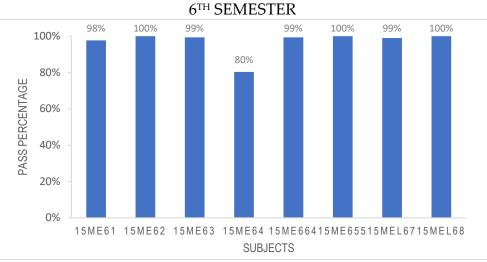
Result Analysis

ACADEMIC YEAR 2017-18 (EVEN SEMESTER)

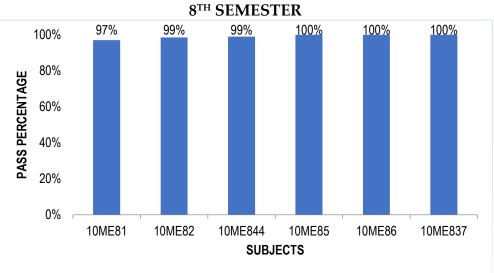


OVERALL PASS PERCENTAGE (82/117) = 70% 4TH SEMESTER





OVERALL PASS PERCENTAGE (82/114) =71.92 %



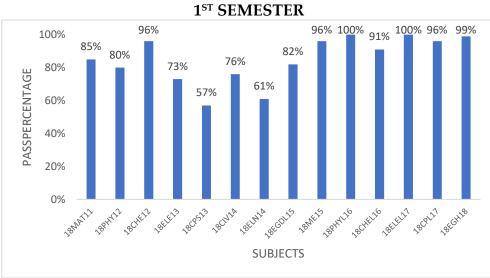
OVERALL PASS PERCENTAGE (121/127) = 95.27%



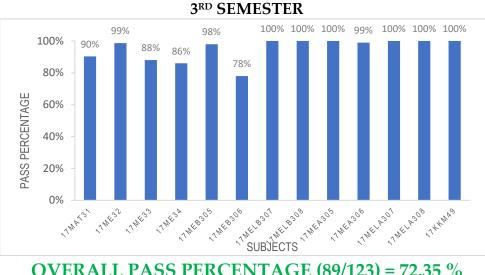


Result Analysis



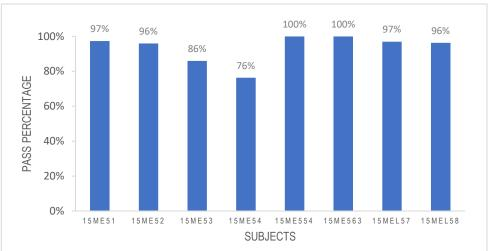


OVERALL PASS PERCENTAGE (48/104) = 46.15%

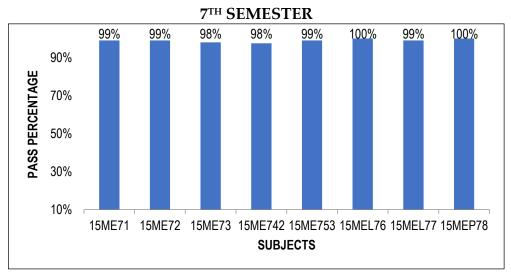


OVERALL PASS PERCENTAGE (89/123) = 72.35 %

5TH SEMESTER



OVERALL PASS PERCENTAGE (99/142) = 69.71%



OVERALL PASS PERCENTAGE (109/112) =97.32 %





Result Analysis

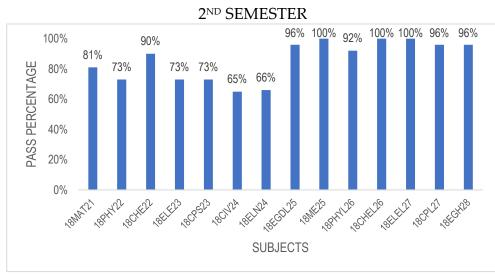
ACADEMIC YEAR 2018-19 (EVEN SEMESTER)

100% 100%

95%

TMELBA

TMELBA ...



OVERALL PASS PERCENTAGE (57/101) = 56.43% 4TH SEMESTER

90%

SUBJECTS THE LAB.

17/1/18405

TMEBADO

89%

82%

17MEA405

TMEAA

17MEA400

OVERALL PASS PERCENTAGE (58/121) =47.93%

53%

100%

80%

60%

40%

20%

0%

TMATA

PASS PERCENTAGE

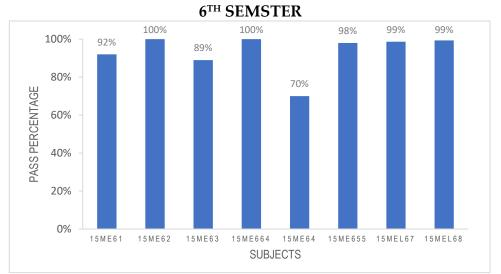
89%

86%

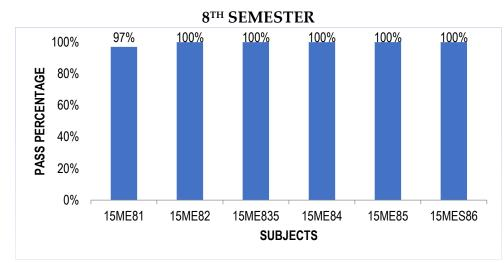
TWEAD

, TMEAS

100% 100% 100%



OVERALL PASS PERCENTAGE (91/141) =64.45%




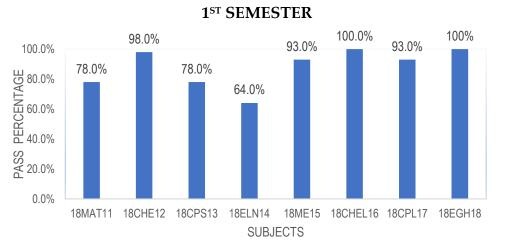
OVERALL PASS PERCENTAGE (108/112) = 96.43%



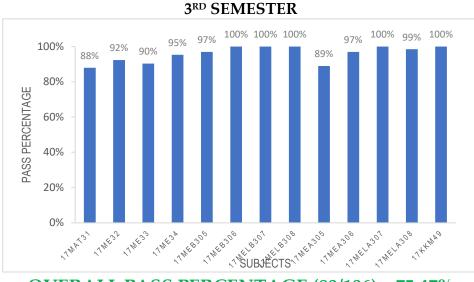


Result Analysis





OVERALL PASS PERCENTAGE (24/45) = 53.33%

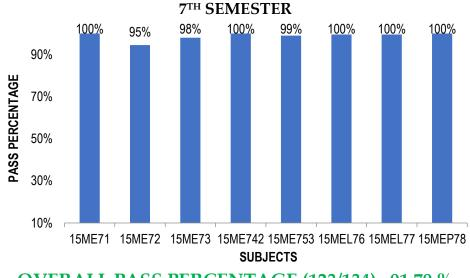


OVERALL PASS PERCENTAGE (80/106) = 75.47%

99% 97% 96% 100% 100% 100% 99% 97% 96% 76% 84% 100%

5TH SEMSTER

OVERALL PASS PERCENTAGE (81/115) = 70.43%



OVERALL PASS PERCENTAGE (123/134) =91.79 %





100

100

15MEL67

100%

15ME85

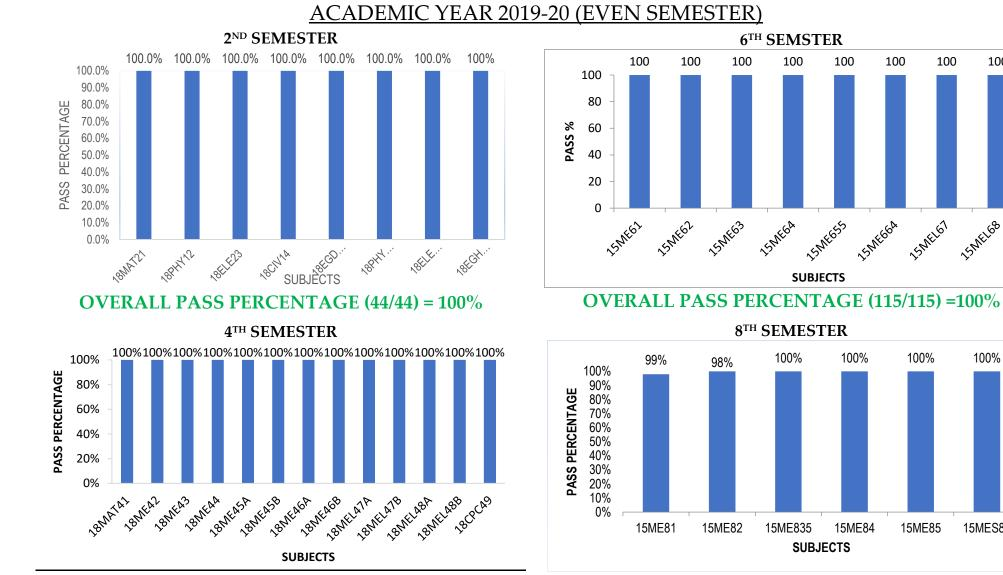
15MEL68

100%

15MES86

100

Result Analysis



OVERALL PASS PERCENTAGE (106/106) =100%

OVERALL PASS PERCENTAGE (130/133) = 97%