

MAHARAJA INSTITUTE OF TECHNOLOGY MYSORE Autonomous Institution Affiliated to VTU

> Competency Based Syllabus (CBS) for Computer Science & Business System (CS&BS) (Under Outcome Based Education (OBE) and Choice-Based Credit System (CBCS))

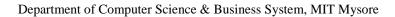
Offered for 3rd to 4th Semesters of Study

In

Partial Fulfillment for the Award of Bachelor's Degree in

Computer Science and Business System 2023 Scheme

Scheme Effective from the academic year 2023-24



Index	Description						
1	Prerequisites						
2	Competencies						
3	Syllabus						
4	Syllabus Timeline						
5	Teaching-Learning Process Strategies						
6	Assessment Details						
7	Learning Objectives						
8	Course Outcomes and Mapping with POs/ PSOs						
9	Assessment Plan						
10	Future with this Subject						

General Contents of Competency Based Syllabus Document

3rd Semester Basic Science Course (BS) BIOLOGY FOR ENGINEERS M23BBIOK301

1.Prerequisites

S/L	Proficiency	Prerequisites
1.	Basic Knowledge of Biology	A basic understanding of high school-level biology concepts can be beneficial. This includes knowledge of cell structure, basic physiology, and fundamental biological processes.
2.	Basic Knowledge of Biochemistry	Familiarity with major biological molecules and their application (carbohydrates, proteins, lipids, nucleic acids, vitamins, enzymes, and hormones).
3.	Basic Knowledge of Mathematics and Physics	Understanding the human anatomy and physiological systems in comparison with bioengineering principles.
4.	Basic Concepts of Design	Understanding of basic design and system thinking, which will help in bioengineering design and nature-bioinspired materials and mechanisms.
5.	Engineering Fundamentals	Ability to analyze and apply basic engineering principles to solve biological problems.

2.Competencies

S/L	Competency	KSA Description
		Knowledge:
		Understand the fundamentals of Cell Biology
	Cell Structure	Skills:
1.	and Function	• Efficient file manipulation, text pro.
		Attitudes:
		• Appreciate the complexity and diversity of cellular structures.
		• Demonstrate an interest in how biomolecules contribute to life processes.
		Knowledge:
		• Understanding the applications of Biomolecules.
2.	Biomolecules	Skills:
2.		• Analyze and apply the knowledge of Biomolecules.
		Attitudes:
		• Demonstrate an interest in how biomolecules contribute to life processes.
	Anatomical	Knowledge:
	Principles for	• Understanding the human anatomical administration.
	Bioengineering Design	Skills:
3.		 Apply knowledge of human anatomy to bioengineering projects
		Attitudes:
		• Appreciate the ingenuity of biological systems and their engineering potential.
		• Exhibit creativity in applying anatomical principles to engineering problems.
		Knowledge:
	Nature-	• Comprehend the principles behind bioinspired materials and mechanisms
	Bioinspired	Skills:
	Materials and	• Analyze and apply knowledge of natural principles to design innovative materials
4.	Mechanisms	and systems.
		Attitudes:
		• Demonstrate curiosity about how natural systems work and their potential
		applications.
		• Exhibit a proactive approach to learning from nature to solve engineering
		challenges. Knowledge:
	Trends In	6
5.	Bioengineering	• Comprehend the principles and applications behind bioengineering. Skills:
	2 0	 Analyze and apply knowledge of bioengineering principles to understand various
		Anaryze and appry knowledge of obengineering principles to understand various

Department of Computer Science & Business System, MIT Mysore



environmental and industrial contexts.
Attitudes:
• Demonstrate curiosity about how natural systems work and their potential
applications.
• Exhibit a proactive approach to learning from nature to solve engineering
challenges.

3.Syllabus

BIOLOGY FOR ENGINEERS SEMESTER –III									
Course Code M23BBIOK301 CIE Marks 50									
Number of Lecture Hours/Week (L: T: P: S)	Number of Lecture Hours/Week (L: T: P: S)(1:0:0:0)SEE Marks50								
Total Number of Lecture Hours15 HoursTotal Marks100									
Credits 01 Exam Hours 01									
Commo abiantiman									

Course objectives:

• To acquaint the students with fundamental biological principles and their application to bioengineering.

- To enable the students to understand the bio-design principles to create novel devices and structures.
- To show the students how biological systems can be re-designed as substitute products for natural systems.
- To encourage students to create an interdisciplinary view of biological engineering.

MODULE - 1 (3 Hours)

CELL BIOLOGY

Introduction to cell (Types, structure, and major functions of Cells and Cell Organelles) Stem cells and their application. Biomolecules: Properties and functions of Carbohydrates, Nucleic acids, Proteins, Lipids, Enzymes, Vitamins, and Hormones.

MODULE 2 (3 Hours)

BIOMOLECULES AND THEIR APPLICATION

Carbohydrates as Cellulose-based water filters, PHA and PLA as Bioplastics, Nucleic acids in Vaccines and Diagnosis, Proteins in food production (Plant-based protein, Whey protein, and Meat analogs), Lipids as biodiesel, and cleaning agents/detergents, Enzymes in Biosensors fabrication, Food processing, Detergent formulation, and Textile processing.

MODULE 3 (3 Hours)

ADAPTATION OF ANATOMICAL PRINCIPLES FOR BIOENGINEERING DESIGN

Brain as a CPU System. Eye as a Camera System. Heart as a Pump System. Lungs as Purification System. Kidney as a Filtration System.

MODULE 4 (3 Hours)

NATURE-BIOINSPIRED MATERIALS AND MECHANISMS

Echolocation, Photosynthesis. Bird Flying, Lotus Leaf Effect, Plant Burrs, Sharkskin, Kingfisher Beak. Human Blood Substitutes - Hemoglobin-Based Oxygen Carriers (Hbocs) and Perfluorocarbons (Pfcs).

MODULE 5 (3 Hours)

TRENDS IN BIOENGINEERING:

Scaffolds In Muscular, Skeletal Systems and Tissue Engineering, Bioprinting Techniques and Materials. Electrical Tongue and Electrical Nose in Food Science, DNA Origami and Biocomputing, Bioimaging, and Artificial Intelligence for Disease Diagnosis. Bioconcrete. Bioremediation. Biomining.

Text Book:

- 1. Biology for Engineers, Rajendra Singh C and Rathnakar Rao N, Rajendra Singh C and Rathnakar Rao N Publishing, Bengaluru, 2023.
- 2. Biology for Engineers, Thyagarajan S., Selvamurugan N., Rajesh M.P., Nazeer R.A., Thilagaraj W., Barathi S., and Jaganthan M.K., Tata McGraw-Hill, New Delhi, 2012.

Reference Books:

- 1. Human Physiology, Stuart Fox, Krista Rompolski, McGraw-Hill eBook. 16th Edition, 2022
- 2. Biology for Engineers, Arthur T. Johnson, CRC Press, Taylor and Francis, 2011
- 3. Biomedical Instrumentation, Leslie Cromwell, Prentice Hall 2011.
- 4. Biology for Engineers, Sohini Singh and Tanu Allen, Vayu Education of India, New Delhi, 2014.
- 5. Biomimetics: Nature-Based Innovation, Yoseph Bar-Cohen, 1st edition, 2012, CRC Press.
- 6. Bio-Inspired Artificial Intelligence: Theories, Methods and Technologies, D. Floreano and C. Mattiussi,

MIT Press, 2008.

- 7. Bioremediation of heavy metals: bacterial participation, by C R Sunilkumar, N GeethaA C Udayashankar Lambert Academic Publishing, 2019.
- 8. 3D Bioprinting: Fundamentals, Principles and Applications by Ibrahim Ozbolat, Academic Press, 2016.
- 9. Electronic Noses and Tongues in Food Science, Maria Rodriguez Mende, Academic Press, 2016.

Web links and Video Lectures (e-Resources):

https://nptel.ac.in/courses/121106008

4. Syllabus Timeline

S/L	Syllabus Timeline	Description
1	Week 1-2: Cell Biology	Competency: Understand cell biology and biomolecule functions. Knowledge: Understand and describe the types, structures, and major functions of cells and their organelles. Skills: Identify and describe the importance of the cell
2	Week 3-5: Biomolecules and their Applications	Competency: Apply knowledge of biomolecules to real-world applications Knowledge: Understand the properties and functions of key biomolecules: carbohydrates, nucleic acids, proteins, lipids, enzymes, vitamins, and hormones. Skills: Analyze the role of various biomolecules
3	Week 6-8: Adaptation Of Anatomical Principles for Bioengineering Design	Competency: Translate anatomical principles into bioengineering designs. Knowledge: Understand anatomical principles to bioengineering designs, drawing analogies such as the brain as a CPU system, the eye as a camera system, the heart as a pump system, the lungs as a purification system, and the kidney as a filtration system. Skills: Analyze the role of human anatomy with bioengineering principles
4	Week 9-10: Nature- Bioinspired Materials and Mechanisms	Competency: Utilize bioinspired materials and mechanisms. Knowledge: Understand and explain natural bio-inspired mechanisms. Skills: Apply knowledge of natural principles to design innovative materials and systems.
5	Week 11-12: Trends in Bioengineering	Competency: Keep abreast of current trends and technologies in bioengineering. Knowledge: Understand the principles and applications of various bioengineering mechanisms. Skills: Apply knowledge of biology in engineering trends in various filed of science.

5. Teaching-Learning Process Strategies

S/L	TLP Strategies:	Description								
1	Lecture Method	Explanation via real-life problems, situation modeling, deliberation of solutions, hands-on sessions, reflective and questioning /inquiry-based teaching.								
2	Live Demonstration	Instructions with interactions in classroom lectures (physical/hybrid).								
3	Collaborative Learning	Encourage collaborative learning for improved competency application.								
4	ICT Tools	Use of ICT tools, including YouTube videos, related MOOCs, AR/VR/MR tools.								
5	Problem-Based Learning (PBL)	Implement PBL to enhance analytical skills and practical application of competencies								
6	Multiple Representations	Introduce topics in various representations to reinforce competencies								
7	Gamification Tools	Use of gamification tools (in both physical/hybrid classes) for creative learning outcomes								
8	Student Seminars	Solo, group /oral presentations.								
9	Model Making	Demonstration using working models.								

6. Assessment Details (both CIE and SEE)									
Components Number Weightage Max. Marks Min. Mark									
(i)	Internal Assessment-Tests (A)	2	50%	25	10				
(ii)	Assignments/Quiz/Activity (B)	2	50%	25	10				
TotalMarks (A+B)5020									

The CIE question paper shall have MCQ set for 25 questions, each carrying one mark.

Average internal assessment shall be the average of the 2 test marks conducted.

Semester End Exam (SEE)

The SEE question paper shall have MCQ set for 50 questions, each carrying one mark. The time duration for SEE is one hour

7. Learning Objectives

S/L	Learning Objectives	Description								
1	Understanding the fundamentals of Cell	Students will understand the types, structures, and functions of cells and their organelles.								
2	Analyze the application of Biomolecules	Students will be able to analyze the practical applications of carbohydrates, proteins, nucleic acids, lipids, and enzymes.								
3	Bioengineered System Models	Students will be able to translate anatomical principles into bioengineering designs.								
4	Bioinspired Mechanism Models	Students will be able to explore and replicate nature-inspired materials and mechanisms.								
5	Emerging Bioengineering Technology Models	Students will be able to understand and demonstrate the latest trends in bioengineering.								

8. Course Outcomes (COs) and Mapping with POs/ PSOs Course Outcomes (COs)

Course Outcomes (
COs	Description
M23BBIOK301.1	Elucidate the fundamentals of biological concepts employing pertinent health, and engineering applications.
M23BBIOK301.2	Assess the biological ideologies for the design and development of novel bioengineering solutions.
M23BBIOK301.3	Substantiate and apply the ideologies amid nature-inspired biomimetics perceptions for explicit engineering solutions.
M23BBIOK301.4	Exploring innovative bio-based solutions for relevant biological complications.

CO-PO-PSO Mapping

COs/POs	PO1	PO2	PO3	PO4	PO5	PO6	PO7	PO8	PO9	PO10	PO11	PO12	PSO1	PSO2
M23BBIOK301.1	3	-	-	-	-	-	3	-	-	-	-	3	-	-
M23BBIOK301.2	3	-	3	-	-	3	-	-	-	-	-	3	-	-
M23BBIOK301.3	3	3	3	-	-	-	3	-	-	-	-	3	-	-
M23BBIOK301.4	3	-	3	-	3	-	3	-	-	-	-	-	-	-
M23BBIOK301	3	3	3		3	3	3	-	-	-	-	3	-	-

9. Assessment Plan

Continuous Internal Evaluation (CIE)

	CO1	CO2	CO3	CO4	Total
Module 1	10				10
Module 2		10			10
Module 3			10		10

2023 Scheme - 3 rd to 4 th Sem Compet	tency Based Syllabi for B.E in CS & BS
---	--

		1	5 5		
Module 4				10	10
Module 5	3	2	3	2	10
Total	10	10	10	10	50
		Semester End Exa	mination (SEE)		
	CO1	CO2	CO3	CO4	Total
Module 1	20				20
Module 2		20			20
Module 3			20		20
Module 4				20	20
Module 5	5	5	5	5	20
Total	25	25	25	25	100

Conditions for SEE Paper Setting:

Each module of the SEE question paper should be allocated with questions for 20% of the total SEE marks

10. Future with this Subject

By equipping students with the knowledge, skills, and attitudes necessary to excel in bioengineering, the "Biology for Engineers" course prepares them for a future where they can make significant contributions to healthcare, environmental sustainability, and numerous other fields where biology and engineering intersect.

Future Trends in Bioengineering

- 1. **Personalized Medicine:** Understanding genetics and molecular biology to design personalized medical treatments.
 - Applications: Developing patient-specific drugs, gene therapy, and personalized treatment plans based on individual genetic profiles.
- 2. **Regenerative Medicine and Tissue Engineering:** Studying stem cells, scaffolding materials, and growth factors.
 - Applications: Creating artificial organs, repairing damaged tissues, and developing bioengineered skin for burn victims.
- 3. **Bioprinting:** Learning about 3D printing techniques and biomaterials.
 - Applications: Printing tissues and organs, developing complex tissue structures for research and therapeutic use.
- 4. Synthetic Biology: Engineering biological systems for new functions.

Applications: Designing microorganisms to produce biofuels, clean pollutants, or synthesize pharmaceuticals.

- 5. Biomedical Imaging and Diagnostics: Understanding imaging technologies and diagnostic tools.
 - Applications: Advancing MRI, CT scans, and other imaging technologies to improve diagnostic accuracy and patient outcomes.
- 6. Wearable Health Technologies: Integrating biology with electronics and materials science.
 - Applications: Developing wearable devices that monitor health metrics, detect diseases early, and provide real-time health data to patients and doctors.

3 rd Semester	Professional Course (PC)
5 Semester	LOGIC DESIGN AND COMPUTER ORGANIZATION

1. Prerequisites

S/L	Proficiency	Prerequisites
1.	Basic Digital Logic	Understanding of Boolean algebra. Familiarity with fundamental digital logic concepts such as gates, flip-flops, and combinational and sequential circuits.
2.	Electronic Circuits	Knowledge of basic electronic components and circuits. Understanding of voltage, current, and their behavior in electronic circuits.
3.	Mathematics	Proficiency in algebra for Boolean expression simplification using K-map techniques
4.	Programming Concepts	Basic understanding of programming concepts
5.	Logic Circuit Analysis	Ability to analyze and design logic circuits, including combinational and sequential circuits
6.	Basic Understanding of Digital Logic	Knowledge of basic digital logic gates (AND, OR, NOT, etc.). Understanding of Boolean algebra and logic simplification techniques
7.	Fundamental Electronics Knowledge	Knowledge of basic digital logic gates (AND, OR, NOT, etc.). Understanding of Boolean algebra and logic simplification techniques
8.	Fundamental Electronics Knowledge	Basic understanding of electronic components, circuits, and their behavior. Knowledge of binary number system and arithmetic.
9.	Programming Fundamentals	Basic programming skills, as the course involves digital system design
10.	Previous Coursework	Completion of introductory courses in Basic electronics or a related field

2. Competencies

C /T	mpetencies			
S/L	Competency	KSA Description		
1.	Boolean Expression Simplification	 Knowledge: Understanding of Boolean algebra principles. Knowledge of Karnaugh maps and Quine-McCluskey minimization techniques. Skills: Ability to apply K-map techniques for Boolean expression simplification. Proficiency in utilizing Quine-McCluskey minimization techniques. 		
		Attitudes:		
2.	Combinational Logic Circuits Knowledge: Understanding of combinational logic principles and canonical forms. Skills: Designing combinational logic circuits based on specifications. Analyzing and evaluating the performance of combinational logic circuits. Attitudes: Appreciation for the role of combinational logic in digital systems.			
3.	Sequential Logic Circuits	 Knowledge: Understanding of flip-flops, registers, and sequential logic principles. Skills: Designing sequential logic circuits with flip-flops. Optimizing the behavior of sequential circuits. Attitudes: Valuing the importance of sequential logic in digital system functionality 		
4.	Assembly language Knowledge: Understanding the structure of assembly language modules. Knowledge of assembly language operators and data types. Skills: Applying ASP for digital system design. Describing digital systems using assembly programming language. Attitudes: Openness to learning and using hardware description languages for design.			
5.	Logic Design	Knowledge:		

	with MSI Components			
	and PLDs	Utilizing programmable logic devices (PLDs) in logic design. Attitudes:		
		Appreciation for the versatility of MSI components and PLDs in digital logic design.		
		Knowledge: Understanding the characteristics of flip-flops.		
		Skills: Designing and analyzing binary ripple counters and synchronous binary		
6.	Flip-Flops and	counters.		
0.	its	Implementing mod-n counters using different flip-flops.		
	Applications	Attitudes:		
		Recognizing the significance of flip-flops in sequential logic circuits		
	Computer Knowledge: Basic operational unit of computer system			
structure and Branch Instruction and Addressing modes		Branch Instruction and Addressing modes		
7.	machine	Skills: Writing Assembly language program		
	instructions	Encoding the Machine Instructions		
		Attitudes: Openness to learning and using assembly language program for design		
Knowledge: Functions of I/O devices and memory		Knowledge: Functions of I/O devices and memory units		
	Input/Output	Study of Interrupts and Exceptions		
8.	and memory	Skills: Measuring the performance of the computer system		
o.	unit	How to prioritize the Interrupt		
		Attitudes: Valuing the importance of different input/output and memory units in		
		digital system functionality		

3. Syllabus

5. Synabus				
	D COMPUTER ORGANIZ	ZATION		
	EMESTER – III		1	
Course Code	M23BCS302	CIE Marks	50	
Number of Lecture Hours/Week(L: T: P: S)	(3:0:0:0)	SEE Marks	50	
Total Number of Lecture Hours	40 Hours	Total Marks	100	
Credits	03	Exam Hours	03	
Course objectives: This course will enable stud	ents to:			
1. Explain the functionality of binary logi				
2. Illustrate the working of different comb	pinational circuits			
3. Illustrate the working of different flipfl				
4. Realize the basic concepts of computer				
5. Illustrate the working of I/O and memo	ry units			
	Module -1			
Introduction to Digital Logic: Binary Logic,	Boolean algebra, Canonical	and standard form	s, digital logic	
gates, IC digital logic families, simplification of	f Boolean expressions using l	k-map techniques up	to 4 variables	
(including don't-care condition), NAND-NOR i	mplementation, Quine-McCl	usky method.		
Text1: 2.1 to 2.8, 3.1 to 3.3, 3.5, 3.6, 3.8, 3.9				
Module -2				
Combinational logic and its applications: Introduction, Design procedure, adders, subtractors, Code conversions, , multilevel NAND and NOR, Exclusive OR and Equivalence function, binary adder and subtractor circuits, decimal adder, magnitude comparator, decoder, encoder, multiplexer, PROM, PLA Text1: 4.1 to 4.9, 5.1 to 5.8				
	Module -3			
Sequential logic and its applications: introd	luction, flip flops, SR latch	, gated SR latch, I	D Latch, Edge	
triggered D flip flop, JK, T, SR, Master slave	e flip flop, Shift registers, r	ipple counter, analy	sis of clocked	
sequential circuits.				
Text1: 6.1 to 6.9, 7.1 to 7.5				
	Module -4			
Fundamentals of computer structure and m				
Performance, Memory location and addresses, Memory Operations, Instruction and Instructions sequencing,				
addressing modes, assembly language,				
Text 2: 1.3, 1.4, 1.6(1.6:1, 3, 4, 7), 2.2, 2.3, 2.4,	2.5, 2.6			
	Module -5			



Organization of Input/output and memory unit: Accessing I/O devices, Interrupts, Direct memory access, I/O interfaces (PCI, USB, SCSI), RAM memories, ROM memories, Memory hierarchy in cost, speed and size, cache memory and its mapping techniques, pipelining technique. **Text2: 4.1, 4.2(exept4.4.6), 4.4, 4.7, 5.2, 5.3, 5.4, 5.5(5.5.1, 5.5.2)**

Text Books:

1.M. Morris Mano, Digital logic and computer desig, Pearson, 2011

2. Carl Hamachar, ZvokoVranesic, Safwat Zaky, Computer organization, 5th edition, Tata McGraw Hill, 2002

Reference Books:

1. Donald D Givonne, Digital principles and design, Tata McGraw Hill, 2002.

2. Shuangbao Paul wang, Robert S. Ledley Computer Architecture and Security, 2013

4. Syllabus Timeline

S/L	Syllabus Timeline	Description
1	Week 1-2: Introduction to Digital Logic	Competency: Boolean Expression Simplification Knowledge: Boolean algebra principles, Karnaugh maps, and Quine- McCluskey techniques. Skills: Applying K-map techniques, utilizing Quine-McCluskey techniques.
2	Week 3-4: Combinational logic and its applications	Competency: Logic Design with MSI Components and PLDs Knowledge: MSI component functionalities, Programmable Logic Devices (PLDs). Skills: Implementing binary adders, subtractors, and combinational circuits
3	Week 5-6: Sequential logic and its applications	Competency: Sequential Logic Circuits Knowledge: Sequential logic principles, Flip-flop characteristics, and counting circuits. Skills: Designing and optimizing sequential logic circuits
4	Week 7-8: Fundamentals of computer structure and machine instructions	Competency: Basic Computer structure Knowledge: Basic operations of computer system Skills: Writing Assembly language program, Encoding Machine instructions
5	Week 9-10: Organization of Input/Output and memory unit	Competency: Study of Input/output devices and Memory unit Knowledge : Structural organization of I/O device and memory unit Skills : Measuring the performance of the computer system

5. Teaching-Learning Process Strategies

S/L	TLP Strategies:	Description
1	Lecture Method	Utilize various teaching methods within the lecture format to reinforce competencies.
2	Collaborative Learning	Encourage collaborative learning for improved competency application.
3	Higher Order Thinking (HOTS) Questions:	Pose HOTS questions to stimulate critical thinking related to each competency.
4	Problem-Based Learning (PBL)	Implement PBL to enhance analytical skills and practical application of competencies
5	Multiple Representations	Introduce topics in various representations to reinforce competencies
6	Real-World Application	Discuss practical applications to connect theoretical concepts with real-world competencies.
7	Flipped Class Technique	Utilize a flipped class approach, providing materials before class to facilitate deeper understanding of competencies
8	Programming Assignments	Assign programming tasks to reinforce practical skills associated with competencies.



6. Assessment Details (both CIE and SEE)

The weightage of Continuous Internal Evaluation (CIE) is 50% and for Semester End Exam (SEE) is 50%. The minimum passing mark for the CIE is 40% of the maximum marks (20 marks out of 50). A student shall be deemed to have satisfied the academic requirements and earned the credits allotted to each subject/ course if the student secures not less than 35% (18 Marks out of 50) in the semester-end examination(SEE), and a minimum of 40% (40 marks out of 100) in the sum total of the CIE (Continuous Internal Evaluation) and SEE (Semester End Examination) taken together

Continuous Internal Evaluation:

	Components		Weightage	Max. Marks	Min. Marks
(i)	Internal Assessment-Tests (A)	2	50%	25	10
(ii)	Assignments/Quiz/Activity (B)	2	50%	25	10
	Total Marks			50	20

Final CIE Marks =(A) + (B)

Average internal assessment shall be the average of the 2 test marks conducted.

CIE methods /question paper is designed to attain the different levels of Bloom's taxonomy as per the outcome defined for the course.

Semester End Examination:

Theory SEE will be conducted as per the scheduled timetable, with common question papers for the subject (duration 03 hours)

- 1. Question paper pattern will be ten questions. Each question is set for 20marks. The medium of the question paper shall be English unless otherwise it is mentioned.
- 2. There shall be 2 question from each module, each of the two questions under a module (with a maximum of 3 sub questions), may have mix of topics under that module if necessary.
- 3. The students have to answer 5 full questions selecting one full question from each module.
- 4. Marks scored will be proportionally scaled down to 50 marks

S/L	Learning Objectives	Description
1	Understanding Digital Design Fundamentals	Students will grasp the fundamental concepts of digital logic design, including Boolean algebra, logic gates, combinational and sequential circuits, and finite state machines
2	Designing Combinational and Sequential Circuits	Students will learn to design and implement combinational circuits such as adders, multiplexers, and decoders, as well as sequential circuits such as flip-flops.
3	Project-Based Learning	Through hands-on projects, students will apply their knowledge of digital design to design, implement, simulate, and verify complex digital systems, reinforcing their understanding of theoretical concepts
4	Collaboration and Communication Skills	Students will work collaboratively in teams on design projects, enhancing their ability to communicate effectively, share ideas, and solve problems collectively.
5	Ethical and Professional Responsibility	Students will understand the ethical and professional responsibilities associated with digital design, including respecting intellectual property rights, ensuring design reliability and security, and adhering to industry standards and best practices.

7. Learning Objectives

8. Course Outcomes (COs) and Mapping with POs/ PSOs

Course Outcomes (COs)

COs	Description
M23BCS302.1	Apply the reduction techniques to solve the boolean expressions.
M23BCS302.2	Construct various combinational circuits using simplification techniques.
M23BCS302.3	Develop flip-flop applications for sequential logic circuits.
M23BCS302.4	Apply the fundamentals of addressing modes to develop ALP.
M23BCS302.5	Utilize the concepts of I/O and memory units to measure the performance.

СО-РО-І	PSO Ma	apping												
COs/POs	PO1	PO2	PO3	PO4	PO5	PO6	PO7	PO8	PO9	PO10	PO11	PO12	PSO1	PSO2
M23BCS302.1	3	-	-	-	-	-	-	-	-	-	-	-	3	3
M23BCS302.2	-	3	-	-	-	-	-	-	-	-	-	-	3	3
M23BCS302.3	-	-	3	-	-	-	-	-	-	-	-	-	3	3
M23BCS302.4	3	-	-	-	-	-	-	-	-	-	-	-	3	3
M23BCS302.5	3	-	-	-	-	-	-	-	-	-	-	-	3	3
M23BCS302	3	3	3	-	-	-	-	-	-	-	-	-	3	3

9. Assessment Plan

Continuous Internal Evaluation (CIE)

		commadab	meet mar 13, arac			
	CO1	CO2	CO3	CO4	CO5	Total
Module 1	10					10
Module 2		10				10
Module 3			10			10
Module 4				10		10
Module 5					10	10
Total	10	10	10	10	10	50
		Semester	End Examination	on (SEE)		

		Demester 1		jii (BEE)		
	CO1	CO2	CO3	CO4	CO5	Total
Module 1	20					20
Module 2		20				20
Module 3			20			20
Module 4				20		20
Module 5					20	20
Total	20	20	20	20	20	100

Conditions for SEE Paper Setting:

Each module of SEE question paper should be allocated with questions for 20% of the total SEE marks

10. Future with this Subject

The "Logic Design and Computer Organization" course in the third semester of the B.E program lays a strong foundation for several future courses in the undergraduate program. The contributions of this subject extend across various areas, enhancing the students' understanding and skills in the field of digital systems. Here are some notable contributions:

• Advanced Digital Design Courses: The knowledge gained in this course, covering principles of combinational and sequential logic circuits serves as a prerequisite for more advanced courses in digital design. Students can delvelop deeper into topics such as FPGA-based design, advanced digital system architectures, and high-performance digital systems.

• **Embedded Systems:** Understanding application of Logic design and Computer Organization is crucial for students pursuing courses related to embedded systems (Iot projects).

• VLSI Design: The course provides a solid foundation for students interested in pursuing VLSI (Very Large Scale Integration) design courses. The principles of combinational and sequential logic, are essential for designing complex integrated circuits.

3 rd Semester	Integrated Professional Course (IPC) Operating Systems	M23BCS303
--------------------------	---	-----------

1. Prerequisites

S/L	Proficiency	Prerequisites
1	Basic programming skills	Understanding of programming concepts and experience in a programming language such as C, C++, Java, or Python
2	Computer architecture	Basic understanding of computer organization and architecture, including concepts like memory hierarchy, CPU operations, and input/output systems.
3	Data structures and algorithms	Familiarity with fundamental data structures (arrays, linked lists, trees, etc.) and algorithms (sorting, searching, etc.).
4	Computer Organization	Knowledge of how hardware components interact at a low level is helpful. This includes concepts like machine instructions, addressing modes, memory management, and I/O operations.
5	Databases	Basic understanding of databases and file management systems is helpful as operating systems often interact with databases for storing and retrieving data.

2. Competencies

2. C	Competencies Competency	KSA Description
5/L	Competency	Knowledge : Understanding of different operating system architectures (e.g.,
1	Operating System Fundamentals	Skills: Ability to configure and install various operating system atentectures (e.g., memory management, process scheduling, and input/output subsystems. Skills: Ability to configure and install various operating systems (e.g., Windows, Linux, macOS, UNIX). Proficiency in troubleshooting OS-related issues. Attitude: explain the core components of an operating system and how they interact, diagnose common OS-related performance issues, and optimize the OS for better resource utilization.
2	System Administration	 Knowledge: Understanding of system administration tasks such as user management, system security, backup, software installation, and system configuration. Skills: Proficiency in managing user accounts, configuring system services, managing file systems, applying patches, and performing system backups. Attitude: perform routine administrative tasks, automate repetitive tasks through scripts, and ensure that the operating system is secure and running efficiently.
3	File System Management	 Knowledge: Understanding of different types of file systems (e.g., NTFS, ext4, APFS, FAT32). Knowledge of file system structures, data storage, permissions, and disk management tools. Skills: Ability to create, mount, and manage file systems. Proficiency in handling disk partitions, optimizing file system performance, and resolving file system-related issues. Attitude: recover data from damaged or corrupted file systems, implement proper file access permissions, and ensure data integrity in an OS.
4	Memory Management	 Knowledge: Understanding of memory hierarchy, paging, segmentation, and virtual memory. Knowledge of memory allocation techniques and OS strategies to handle memory (e.g., paging, swapping). Skills: Ability to monitor and troubleshoot memory usage in the operating system, such as detecting memory leaks, managing memory usage, and optimizing virtual memory. Attitude: design efficient memory management techniques for both hardware and software, ensure that system memory is allocated properly, and minimize the occurrence of out-of-memory errors.
5	Process Management	 Knowledge: Understanding of how processes are created, scheduled, and terminated. Familiarity with multithreading, multitasking, process synchronization, and interprocess communication (IPC). Skills: Ability to manage processes using command-line tools or GUI utilities. Proficiency in using OS utilities to track process states and system resource consumption.

Attitude: implement and manage process scheduling strategies, optimize resource allocation, and troubleshoot process deadlocks or race conditions.

3. Syllabus

		RATING SYSTEMS					
SEMESTER – III							
Course	Code	M23BCS303	CIE Marks	50			
Numbe	er of Lecture Hours/Week(L: T: P: S)	(3:0:2:0)	SEE Marks	50			
Total N	Jumber of Lecture Hours	40 Hours Theory + 20 Hours Practical	Total Marks	100			
Credits		04	Exam Hours	03			
 Base of the second secon	• Analyze the main tasks carried out by the operating systems Process and thread management, CPU scheduling algorithms, memory management and deadlocks.						
		Module -1					
Introduction to operating systems: What operating systems do; Computer System organization; Computer System architecture; Operating System operations(dual-mode and multi mode);computing environments; System structures: Operating system services; User - Operating System interface; System calls; Types of system calls; operating system structures. textbook 1- chapter 1(1.1,1.2,1.3,1.5,1.11) chapter 2 (2.1,2.2,2.3,2.4,2.7)							
		Module -2					
thread I Pre-em Priority textboo Proces hardwa Deadlo Deadlo textboo Structu	s Synchronization: Synchronization: Thure; Mutex locks; Semaphores; Classicatek characterization; Methods for handlick detection and recovery from deadlock. bk 1-chapter 5(5.1,5.2,5.3,5.4,5.5,5.6,5.7) ry Management: Background; Swappi re of page table; Virtual Memory Mation of frames; Thrashing.	uling - Basic Concepts, CPU I/O I g Criteria; Scheduling Algorithms .1,4.2,4.3,4.4,4.6) chapter 6(6.1,6. Module -3 e critical section problem; Peterso al problems of synchronization; ling deadlocks; Deadlock prevo chapter 7(7.1-7.7) Module -4 ing; Contiguous memory alloca inggement: Background; Deman	Burst Cycle; CF s – FCFS, SJF, .2,6.3) on's solution; Sy Deadlocks : S ention; Deadlo	U Scheduler – Round-Robin, ynchronization System model; ck avoidance; ation; Paging;			
	textbook 1-chapter 8(8.1-8.6) chapter 9(9.1,9.2,9.4,9.5,9.6)						
		Module -5					
File Sy system Allocat structure textboo	mounting; File sharing; Implementing I tion methods; Free space management. St re; Disk attachment; Disk scheduling; ok 1-chapter 11(11.1-11.5)chapter 12(12.1 ption: Implement all the program in c pro	orage management: overview of -12.5)chapter 10(10.1-10.4) gramming language.	; File system in	nplementation;			
File Sy system Allocat structur textboo Descrip	mounting; File sharing; Implementing I tion methods; Free space management. St re; Disk attachment; Disk scheduling; ok 1-chapter 11(11.1-11.5)chapter 12(12.1 ption: Implement all the program in c pro PRACT	File system: File system structure orage management: overview of -12.5)chapter 10(10.1-10.4) gramming language. TCAL COMPONENT	; File system in Mass storage s	nplementation; tructures; Disk			
File Sy system Allocat structur textboo	mounting; File sharing; Implementing I tion methods; Free space management. St re; Disk attachment; Disk scheduling; ok 1-chapter 11(11.1-11.5)chapter 12(12.1 ption: Implement all the program in c pro	File system: File system structure orage management: overview of -12.5)chapter 10(10.1-10.4) gramming language. TCAL COMPONENT	; File system in Mass storage s	nplementation; tructures; Disk			
File Sy system Allocat structur textboo Descrip	mounting; File sharing; Implementing I tion methods; Free space management. St re; Disk attachment; Disk scheduling; ok 1-chapter 11(11.1-11.5)chapter 12(12.1 ption: Implement all the program in c pro PRACT Develop a c program to implement the	File system: File system structure orage management: overview of -12.5)chapter 10(10.1-10.4) gramming language. TCAL COMPONENT e Process system calls (fork (), o	; File system in Mass storage s exec(), wait(), o	nplementation; tructures; Disk			
File Sy system Allocat structur textboo Descrip	mounting; File sharing; Implementing I tion methods; Free space management. St re; Disk attachment; Disk scheduling; ok 1-chapter 11(11.1-11.5)chapter 12(12.1 ption: Implement all the program in c pro PRACT Develop a c program to implement the terminate process) Simulate the following CPU scheduling	File system: File system structure orage management: overview of -12.5)chapter 10(10.1-10.4) gramming language. TCAL COMPONENT e Process system calls (fork (), o g algorithms to find turnaround ti	; File system in Mass storage s exec(), wait(), o ime and waiting	nplementation; tructures; Disk			
textbodFile SysystemAllocatstructurtextbodDescrip1.2.	mounting; File sharing; Implementing I tion methods; Free space management. St re; Disk attachment; Disk scheduling; ok 1-chapter 11(11.1-11.5)chapter 12(12.1 ption: Implement all the program in c pro PRACT Develop a c program to implement the terminate process) Simulate the following CPU scheduling b)Round Robin	File system: File system structure orage management: overview of -12.5)chapter 10(10.1-10.4) gramming language. TCAL COMPONENT e Process system calls (fork (), o g algorithms to find turnaround ti cer-consumer problem using sema tes interprocess communication b	; File system in Mass storage s exec(), wait(), o ime and waiting phores etween a reader	nplementation; tructures; Disk create process, g time a)FCFS			

Department of Computer Science & Business System, MIT Mysore

2023 Scheme - 3^{rd} to 4^{th} Sem Competency Based Syllabi for B.E in CS & BS

 6. Develop a C program to simulate the following contiguous memory allocation Techniques: a) Worst fit b) Best fit 7. Develop a C program to simulate page replacement algorithms: a) FIFO b) LRU 8. Simulate following File Organization Techniques a) Single level directory b) Two level directory 9. Develop a C program to simulate the Linked file allocation strategies 10. Develop a C program to simulate SCAN disk scheduling algorithm Text Books: 1. Alwehem Silbergehete, Deter Deer Celuin, Cross Corner Operating System Corners other dision. Wiley, India 					
 7. Develop a C program to simulate page replacement algorithms: a) FIFO b) LRU 8. Simulate following File Organization Techniques a) Single level directory b) Two level directory 9. Develop a C program to simulate the Linked file allocation strategies 10. Develop a C program to simulate SCAN disk scheduling algorithm Text Books: 					
 8. Simulate following File Organization Techniques a) Single level directory b) Two level directory 9. Develop a C program to simulate the Linked file allocation strategies 10. Develop a C program to simulate SCAN disk scheduling algorithm Text Books: 					
10. Develop a C program to simulate SCAN disk scheduling algorithm Text Books:					
Text Books:					
1 Abusham Silhamahata Datas Daen Calain, Casa Casas Operating System Concerts Oth edition, Wiley India					
1. Abraham Silberschatz, Peter Baer Galvin, Greg Gagne, Operating System Concepts 9th edition, Wiley-India,					
2018					
2.D.M Dhamdhere, Operating Systems: A Concept Based Approach 3rd Ed, McGraw- Hill, 2013					
Reference Books:					
1.P.C.P. Bhatt, An Introduction to Operating Systems: Concepts and Practice 4th Edition, PHI(EEE), 2014.					
2. William Stallings Operating Systems: Internals and Design Principles, 6th Edition, Pearson.					
Web links and Video Lectures (e-Resources):					
https://nptel.ac.in/courses/106105214					
https://www.geeksforgeeks.org/operating-systems/					
tps://www.youtube.com/playlist?list=PLBlnK6fEyqRiVhbXDGLXDk_OQAeuVcp2O					
Practice exercises for the lab portion that are not on the syllabus:					
1. Simulate the SJF CPU scheduling algorithm to find turnaround time and waiting time					
2. Simulate the PRIORITY CPU scheduling algorithms to find turnaround time and waiting time					
 Develop a C program to simulate Dining philosophers problem using semaphores Develop a C program to simulate Bounded-buffer problem using semaphores 					
Develop a C program to simulate Deadlock detection algorithm for Deadlock Detection					
6. Develop a C program to simulate the FIRST FIT contiguous memory allocation Technique					
7. Develop a C program to simulate page replacement algorithm OPTIMAL					
8. Simulate following File Organization Techniques					
a) Single level directory b) Two level directory					
9. Develop a C program to simulate the Indexed allocation strategies					

10. Develop a C program to simulate LOOK disk scheduling algorithm

4.	Syllabus Timeline	
S/L	Syllabus Timeline	Description
1	Week 1-2: Introduction to operating systems	Competency: Understanding of Operating System Concepts Knowledge: how operating systems manage hardware resources efficiently. Skills: Understanding of basic operating system functions and objectives, knowledge of operating system history and evolution.
2	Week 3-4: Process management	Competency: Problem-solving Skills Knowledge: develop skills in breaking down problems and designing efficient solutions. Skills: Proficiency in evaluating CPU scheduling algorithms, ability to analyze performance metrics.
3	Week 5-6: Process Synchronization and deadlocks	Competency: Concurrency and Parallelism Knowledge: to design and implement concurrent programs that utilize multiple threads or processes. Skills: Understanding process and thread concepts, synchronization mechanisms.
4	Week 7-8: Memory Management	Competency: Memory Management Knowledge: how operating systems manage memory resources efficiently to support multiple processes. Skills: Understanding of virtual memory concepts, familiarity with memory allocation strategies.
5	Week 9-10: File System, Implementation of File System and storage management	Competency: File Systems Knowledge: how operating systems manage storage devices and provide a unified interface for file management. Skills: Proficiency in file system organization and implementation, knowledge of disk management techniques.
6	Week 11-12:	Apply learned concepts and competencies to real-world scenarios.

C.

Integra	on and Hands-on practice	with programming assignments
Practic		
Applic	tions	

5 Teaching-Learning Process Strategies

S/L	TLP Strategies:	Description
1	Lecture Method	Utilize various teaching methods within the lecture format to reinforce competencies.
2	Video/Animation	Incorporate visual aids like videos/animations to enhance understanding concepts.
3	Collaborative Learning	Encourage collaborative learning for improved competency application.
4	Higher Order Thinking (HOTS) Questions:	Pose HOTS questions to stimulate critical thinking related to each competency.
5	Problem-Based Learning (PBL)	Implement PBL to enhance analytical skills and practical application of competencies
6	Multiple Representations	Introduce topics in various representations to reinforce competencies
7	Real-World Application	Discuss practical applications to connect theoretical concepts with real-world competencies.
8	Flipped Class Technique	Utilize a flipped class approach, providing materials before class to facilitate deeper understanding of competencies
9	Programming Assignments	Assign programming tasks to reinforce practical skills associated with competencies.

6. Assessment Details (both CIE and SEE)

Theory Course with 4 credits: Integrated Professional Core Course (IPC)

	Components	Number	Weightage	Max. Marks	Min. Marks
	Internal Assessment-Tests (A)	2	60%	15	06
Theory (A)	Assignments/Quiz/Activity (B)	2	40%	10	04
	TotalMarks		100%	25	10
	Components	Number	Weightage	Max. Marks	Min. Marks
	Record Writing	Continuous	60%	15	06
Laboratory(B)	Test at the end of the semester	1	40%	10	04
	TotalMarks		100%	25	10

FinalCIEMarks =(A) + (B)

Semester End Examination pattern:

- 1. Question paper pattern will be ten questions. Each question is set for 20marks. The medium of the question paper shall be English unless otherwise it is mentioned.
- 2. There shall be 2 questions from each module, each of the two questions under a module (with a maximum of 3 sub questions), may have mix of topics under that module if necessary.
- 3. The students have to answer 5 full questions selecting one full question from each module.
- 4. The question paper may include at least one question from the laboratory component.
- 5. Marks scored will be proportionally scaled down to 50 marks

7. Learning Objectives

S/L	Learning Objectives	Description
1	Understanding Operating System Fundamentals	Students should grasp the basic concepts, components, and functions of an operating system, including process management, memory management, file systems, and device management.
2	Process Management	Learning how processes are created, scheduled, and managed by the operating system, including topics such as process synchronization, inter-process communication, and deadlock handling.

Page 16

2023 Scheme - 3rd to 4th Sem Competency Based Syllabi for B.E in CS & BS

3	Concurrency and Synchronization	Learning about concurrent processes, critical sections, mutual exclusion, synchronization primitives, and techniques for ensuring thread safety and avoiding race conditions.				
4	Memory Management	Understanding memory hierarchy, virtual memory, memory allocation strategies, and techniques for efficient memory usage, including paging, segmentation, and memory protection.				
4	File Systems	Exploring file system organization, file operations, directory structures, file system implementation, and techniques for improving file system performance and reliability.				

8. Course Outcomes (Cos) and Mapping with POs/ PSOs

Course Outcomes (Cos)

Cos	Description
M23BCS303.1	Understand the fundamental concepts and principles of operating systems.
M23BCS303.2	Analyze various inter-process communication, multiprogramming mechanisms and apply different process scheduling algorithms.
M23BCS303.3	Examine multiple mechanisms for managing deadlock situations and Implement both software and hardware solutions to address the critical-section problem
M23BCS303.4	Implement and evaluate memory management techniques.
M23BCS303.5	Examine the structure of file systems and the organization of secondary storage devices

CO-PO-PSO Mapping

Cos/POs	PO1	PO2	PO3	PO4	PO5	PO6	PO7	PO8	PO9	PO10	PO11	PO12	PSO1	PSO2
M23BCS303.1	3	-	-	-		-	-	-	-	-	-	3	3	
M23BCS303.2	-	-	3	2	3	-	-	-	-	-	-	3	3	
M23BCS303.3	-	-	3	2	3	-	-	-	-	-	-	3		3
M23BCS303.4	3	-	3	2	3	-	-	-	-	-	-	3	3	
M23BCS303.5	-	-	3	-		-	-	-	-	-	-	-	3	
M23BCS303	3		3	2	3							3	3	3

9. Assessment Plan

Continuous Internal Evaluation (CIE)

		e e minina e ab mi		- (-)		
	CO1	CO2	CO3	CO4	CO5	Total
Module 1	10					10
Module 2		10				10
Module 3			10			10
Module 4				10		10
Module 5					10	10
Total	10	10	10	10	10	50

Semester End Examination (SEE)

		10 0 0 1 0		/ (~==)		
	CO1	CO2	CO3	CO4	CO5	Total
Module 1	20					20
Module 2		20				20
Module 3			20			20
Module 4				20		20
Module 5					20	20
Total	20	20	20	20	20	100

Conditions for SEE Paper Setting:

Each module of SEE question paper should be allocated with questions for 20% of the total SEE marks.

10. Future with this Subject

The future with operating systems is likely to involve several key trends and developments:

1. Continued Integration of AI: Operating systems will increasingly integrate AI and machine learning algorithms to provide more personalized and adaptive user experiences. This could involve features like predictive behavior, context-awareness, and intelligent automation.

2. Enhanced Security: With cyber threats evolving rapidly, future operating systems will place even greater emphasis on security. This might include built-in encryption, advanced authentication methods like biometrics, and more robust intrusion detection systems.

3. Interconnectivity and IoT: As the Internet of Things (IoT) expands, operating systems will need to seamlessly integrate with a wide range of devices and platforms. This could lead to more standardized communication protocols and frameworks for managing diverse IoT ecosystems.

4. Edge Computing: With the proliferation of edge computing devices, operating systems will need to support distributed computing architectures effectively. This involves optimizing resource management, latency reduction, and ensuring seamless connectivity between edge devices and centralized servers.



3 rd Semester	Professional Course (PC)	
5 Semester	DATA STRUCTURES AND ITS APPLICATIONS	

M23BCS304

1. Prerequisites

S/L	Proficiency	Prerequisites
01	Basic Programming Skills	A good grasp of programming fundamentals is essential. Students should be comfortable with at least one programming language, such as Python, Java, C++, or similar.
02	Understanding of Algorithms	Familiarity with basic algorithms and problem-solving techniques is crucial. This includes knowledge of concepts like sorting, searching, recursion, and complexity analysis.
03	Mathematics	While not always a strict requirement, a basic understanding of mathematical concepts such as sets, functions, and basic discrete mathematics can be helpful, especially for analyzing algorithm complexity.
04	Data Representation	Knowledge of different data types and their representations in memory, such as arrays, linked lists, stacks, queues, trees, and graphs
05	Logic and Problem- Solving Skills	Ability to think logically and analytically to solve complex problems efficiently
06	Software Development Fundamentals	Understanding of software development methodologies, version control systems (like Git), debugging techniques, and basic software engineering principles.
07	Linear Algebra (Optional)	Some advanced topics in data structures and algorithms, particularly those related to graph theory and optimization, may require a basic understanding of linear algebra concepts

2. Competencies

SI. NO	Competency	KSA Description		
1	Understanding Basic Data Structures	 Knowledge:Knowledge of fundamental data structures such as arrays, linked lists, stacks, queues, trees, graphs, hash tables, and heaps, including their properties and use cases. Skills: Ability to identify and explain different data structures, their theoretical concepts, and their advantages and limitations. Attitudes: Willingness to explore new data structures and understand their role in solving computational problems. 		
2	Implementation of Data Structures	 Knowledge: Understanding of algorithms, operations, and memory management techniques for implementing data structures. Skills: Proficiency in coding and implementing data structures in programming languages, adhering to best practices. Attitudes: Attention to detail and a commitment to writing efficient and clean code. 		
3	Applications of Data StructuresKnowledge: Awareness of specific problems and scenarios where data structu can be optimally applied, such as using hash tables for fast retrieval or trees hierarchical representation.Skills: Ability to match real-world problems to suitable data structures efficient solutions.Attitudes: Curiosity to identify practical use cases and enthusiasm experimenting with real-world problems.			
4	Sorting and Searching Algorithms	 Knowledge: Knowledge of common sorting (e.g., bubble sort, merge sort, quick sort) and searching algorithms (e.g., linear search, binary search), including their time and space complexities. Skills: Ability to implement and optimize sorting and searching algorithms for various datasets. Attitudes: Analytical mindset and persistence in improving algorithm 		

		performance.
_		Knowledge: Understanding of graph traversal techniques such as depth-first search (DFS) and breadth-first search (BFS), and their applications. Skills: Skill in implementing graph algorithms and solving problems like
5 Graph Algorithm		pathfinding, network design, and social network analysis. Attitudes: Openness to learning advanced concepts and patience in solving complex problems involving graphs.
6	Memory Management	 Knowledge: Knowledge of memory allocation, deallocation techniques, and dynamic memory management in programming. Skills: Ability to implement and manage dynamic data structures like linked lists, trees, and graphs while optimizing memory usage. Attitudes: Awareness of the importance of resource efficiency and a proactive approach to managing memory effectively.
7	Practical Problem Solving	 Knowledge:Familiarity with diverse problem-solving techniques and paradigms for data structures and algorithms. Skills: Expertise in solving complex problems through hands-on coding assignments, projects, and competitive programming. Attitudes: Enthusiasm for challenging oneself with new problems and a growth-oriented mindset.
8	Critical Thinking and Analysis	 Knowledge: Understanding of how to analyze problem requirements and assess the most suitable data structures and algorithms. Skills: Ability to evaluate multiple solutions and select the most efficient approach for implementation. Attitudes: Commitment to thorough analysis and a problem-solving attitude focused on efficiency and effectiveness.

3. Syllabus

Syllabus Data Structure	e and its Annlicati	one					
	Data Structures and its Applications SEMESTER – III						
Course Code	M23BCS304	CIE Marks	50				
Number of Lecture Hours/Week (L: T: P: S)	(2:2:0:0)	SEE Marks	50				
Total Number of Lecture Hours	40 hours	Total Marks	100				
Credits	03	Exam Hours	03				
Course objectives: This course will enable stud	ents to						
1. To explain fundamentals of data structures and	d their applications.						
2. To illustrate representation of Different data	structures such as	Stack, Queues, Lin	nked Lists, Trees				
and Graphs.							
3. To Design and Develop Solutions to problems	using Linear Data	Structures					
4. To discuss applications of Nonlinear Data Stru	actures in problem s	olving.					
5. To introduce advanced Data structure concept	s such as Hashing a	nd Optimal Binary	Search Trees				
Module -1							
INTRODUCTION TO DATA STRUCTURES: Data Structures, Classifications (Primitive & Non-							
Primitive), Data structure Operations Review of	f pointers and dyna	mic Memory Alloc	ation. ARRAYS				
and STRUCTURES: Arrays, Dynamic Allocate		es and Unions, Poly	nomials, Sparse				
Matrices, representation of Multidimensional A							
Text Book: Chapter-1:1.2 Chapter-2: 2.1 to 2.7	Reference Book 1:	1.1 to 1.4					
M	Iodule -2						
STACKS: Stacks, Stacks Using Dynamic Arra	ys, Evaluation and	conversion of Expr	essions				
QUEUES : Queues, Circular Queues, Using Dy	namic Arrays, Mul	tiple Stacks and qu	eues.				
Text Book: Chapter-3: 3.1 to 3.4,3.6, 3.7							
Module -3							
LINKED LISTS: Singly Linked, Lists	and Chains, Rep	presenting Chains	in C, Linked				
Stacks and Queues, Polynomials, Additional Li	ist Operations, Spar	se Matrices, Doubl	y Linked List.				
Text Book: Chapter-4: 4.1 to 4.5,4.7,4.8							

Module -4

TREES: Introduction, Binary Trees, Binary Tree Traversals, Threaded Binary tree, Binary Search trees, Selection Trees, Forests.

Text Book: Chapter-5: 5.1 to 5.3, 5.5, 5.7 to 5.9

Module -5

GRAPHS: The Graph Abstract Data Types, Elementary Graph Operations.

HASHING: Introduction, Static Hashing, Dynamic Hashing

EFFICIENT BINARY SEARCH TREES: Optimal Binary Search Trees

Text Book: Chapter-6: 6.1, 6.2 Chapter 8: 8.1 to 8.3 Chapter 10: 10.1

Text Books:

1.Ellis Horowitz, Sartaj Sahni and Susan Anderson-Freed, Fundamentals of Data Structures in C, 2nd Ed, Universities Press, 2014

2. Seymour Lipschutz, Data Structures Schaum's Outlines, Revised 1st Ed, McGraw Hill, 2014.

Reference Books:

1. Gilberg & Forouzan, Data Structures: A Pseudocode approach with C, 2nd Ed, Cengage Learning, 2014.

2. Reema Thareja, Data Structures using C, 3rd Ed, Oxford press, 2012.

3. Jean-Paul Tremblay & Paul G. Sorenson, An Introduction to Data Structures with Applications, 2nd Ed, McGraw Hill, 2013

4. A M Tenenbaum, Data Structures using C, PHI, 1989

5. Robert Kruse, Data Structures and Program Design in C, 2nd Ed, PHI, 1996.

4. Syllabus Timeline

S/L	Syllabus Timeline	Description
1	Week1-2: Introduction, Arrays, Strings	 Data Structures, Classifications (Primitive &Non-Primitive), Data Structure Operations: Competence: Understanding the fundamental concepts of data structures, their classifications, and basic operations. Knowledge: Knowledge of various data structures such as arrays, linked lists, stacks, queues, trees, graphs, etc. Understanding the differences between primitive (int, float, char, etc.) and non-primitive (arrays, structures, pointers, etc.) data types. Skills: Ability to implement and manipulate data structures efficiently, perform operations like insertion, deletion, traversal, and searching. Review of Arrays, Structures, Self-Referential Structures, and Unions: Competence: Being familiar with the concepts and basic operations related to arrays, structures, self-referential structures, and unions. Knowledge: Understanding how arrays store data linearly in memory, the concept of structures for organizing related data, self-referential structures like linked lists and trees, and unions for storing different data types in the same memory location. Skills:Proficiency in working with arrays, structures, linked lists, trees, and unions. Ability to design and manipulate complex data structures fifciently. Pointers and Dynamic Memory Allocation Functions: Competence:Understanding the concept of pointers and dynamic memory allocation. Khowledge:Knowledge of how pointers store memory addresses and their use in accessing and manipulating data dynamically allocated memory. Understanding functions like malloc(), calloc(), realloc(), and free() for dynamic memory allocation and memory management. Ability to avoid memory leaks and efficiently utilize memory resources. Representation of Linear Arrays in Memory Dynamically Allocated Arrays, Array Operations. Knowledge of how dynamically allocated arrays are created using pointers and dynamic memory allocation.



r		
		Skills : Ability to implement dynamic arrays, perform array operations efficiently, and manage memory dynamically allocated for arrays.
		Strings: Basic Terminology, Storing, Operations, and Pattern Matching
		Algorithms: Competence: Understanding the concept of strings and basic string operations. Knowledge: Knowledge of how strings are stored in memory, basic string manipulation operations like concatenation, comparison, substring extraction, etc., and pattern matching algorithms like brute force, KMP, Rabin-Karp, etc. Skills:Proficiency in working with strings, implementing string operations efficiently, and applying pattern matching algorithms to solve string-related problems.
		Stacks:
2	Week 3-4: Stacks, Queues	 Competence: Understanding the concept of a stack, its properties, and basic operations. Knowledge: Knowledge of how a stack works, including its LIFO (Last In, First Out) property, and operations such as push (insertion), pop (deletion), peek (accessing the top element without removing it), and isEmpty (checking if the stack is empty). Skills: Proficiency in implementing stack operations efficiently, understanding array representation of stacks, and implementing stacks using dynamic arrays. Ability to apply stack-based algorithms for applications like Polish notation, infix-to-postfix conversion, and evaluation of postfix expressions. Queues: Competence: Understanding the concept of a queue, its properties, and basic operations. Knowledge: Knowledge of how a queue works, including its FIFO (First In, First Out) property, and operations such as enqueue (insertion), dequeue (removal), peek (accessing the front element without removing it), and isEmpty (checking if the queue is empty). Skills: Proficiency in implementing queue operations efficiently, understanding array representation of queues, and implementing circular queues and dynamic arrays for efficient memory management. Ability to apply queue-based algorithms for applications like solving the A Mazing Problem, implementing deques, and priority queues.
3	Week 5-6: Linked Lists	 Linked Lists: Competence: Understanding the concept of linked lists, their properties, and various types. Knowledge: Knowledge of how linked lists are structured with nodes containing data and pointers to the next (and optionally, previous) nodes. Understanding memory allocation for linked list nodes and the concept of garbage collection for reclaiming memory occupied by unused nodes. Knowledge of different types of linked lists such as singly linked lists, doubly linked lists, and circular linked lists. Skills: Proficiency in implementing linked list operations like insertion, deletion, traversal, and searching efficiently. Ability to manage memory allocation and deallocation for linked lists. Understanding the use of linked lists in implementing stacks, queues, and other data structures efficiently. Applications of Linked Lists: Competence: Understanding how linked lists can be applied to solve various problems. Knowledge: Knowledge of applications where linked lists offer advantages, such as representing polynomials and sparse matrices. Understanding how linked lists for specific applications like polynomial manipulation and sparse matrix representation. Proficiency in optimizing algorithms to utilize the advantages offered by linked lists, such as efficient insertion and deletion operations.
	W. 170	*
4	Week 7-8:	Trees:

Page 22



		neme - 5 to 4 Sem competency based Synabi for b.L m c5 & b5
	Trees, Binary Tree Traversals	Competence: Understanding the hierarchical data structure represented as a tree. Knowledge: Knowledge of the basic concepts of trees, including nodes, edges, root, parent, child, sibling, leaf, subtree, etc. Understanding the different types of trees, such as binary trees, binary search trees, and selection trees. Knowing the terminology associated with trees, including height, depth, level, and balanced trees. Skills: Proficiency in visualizing and interpreting tree structures, identifying and describing tree properties, and understanding tree-related algorithms and operations. Binary Trees: Competence: Understanding binary trees and their properties. Knowledge: Knowledge of binary trees, where each node has at most two children. Understanding the different types of binary trees, such as full binary trees, complete binary trees, perfect binary trees, etc. Knowing the various traversal methods for binary trees, including preorder, inorder, postorder, and level order traversals. Skills: Ability to implement binary tree data structures, perform binary trees in data structures and algorithms. Threaded Binary Trees: Competence: Understanding threaded binary trees, which are binary trees with additional pointers (threads) that make traversal operations more efficient. Understanding the different types of threaded binary trees, such as single-threaded and double-threaded binary trees. Skills: Proficiency in implementing threaded binary trees, understanding the threading process, and performing threaded tree traversals. Binary Search Trees: Competence: Understanding binary search trees (BSTs) and their properties. Knowledge is Knowledge of BSTs, which are binary trees with the property that for each node, all nodes in its left subtree have values less than the node's value, and all nodes in its right subtree have values greater than the node's value. Understanding BST operations, including insertion, deletion, searching, and traversal. Skills: Ability to implement BST data structures, perfo
5	Week 9-10: Graphs, Hashing	 components. Graphs: <u>Competence:</u> Understanding: The ability to understand the concept of graphs and their significance in representing relationships between objects. Terminology: Familiarity with graph terminologies such as vertices, edges, directed and undirected graphs, weighted and un-weighted graphs, cycles, paths, etc. <u>Knowledge:</u> Representation: Understanding different ways to represent graphs including adjacency matrix and adjacency list. Operations: Knowledge of elementary graph operations such as adding or removing vertices and edges, checking for connectivity, finding shortest paths, etc. <u>Skills:</u> Implementation: Proficiency in implementing graph data structures and associated algorithms for operations like traversal, shortest path finding, and cycle detection. Analysis: Ability to analyze graph algorithms in terms of time and space complexity, and understand their efficiency and limitations. Hashing: <u>Competence:</u> Understanding: Grasping the concept of hashing and its importance in fast data

		retrieval.
		Organization : Understanding different hash table organizations such as chaining,
		open addressing, and probing.
		Knowledge:
		Functions: Knowledge of hashing functions and their role in mapping keys to hash
		table slots efficiently.
		Static and Dynamic Hashing: Understanding the concepts of static and dynamic
		hashing, collision resolution techniques, and resizing strategies.
		<u>Skills:</u>
		Implementation: Proficiency in implementing hash tables using various
		organizations and hashing functions.
		Optimization : Ability to design efficient hashing functions and choose appropriate
		collision resolution strategies based on the application requirements.
		Adaptation: Skill in implementing dynamic hashing techniques to handle changes
		in the size of the dataset dynamically.
6	Week 11-12:	Apply learned concepts and competencies to real-world scenarios.
U	WCCK 11-12.	Hands-on practice with programming assignments

5. Teaching-Learning Process Strategies

S/L	TLP Strategies:	Description
1	Lecture Method	Utilize various teaching methods within the lecture format to reinforce competencies.
2	Video/Animation	Incorporate visual aids like videos/animations to enhance understanding of concepts.
3	Collaborative Learning	Encourage collaborative learning for improved competency application
4	Higher Order Thinking (HOTS) Questions:	Pose HOTS questions to stimulate critical thinking related to each competency
5	Problem-Based Learning (PBL)	Implement PBL to enhance analytical skills and practical application of competencies
6	Multiple Representations	Introduce topics in various representations to reinforce competencies
7	Real-World Application	Discuss practical applications to connect theoretical concepts with realworld competencies
8	Flipped Class Technique	Utilize a flipped class approach, providing materials before class to facilitate deeper understanding of competencies
9	Programming Assignments	Assign programming tasks to reinforce practical skills associated with competencies.

6. Assessment Details (both CIE and SEE) Continuous Internal Evaluation:

	Components	Number	Weightage	Max. Marks	Min. Marks
(i)	Internal Assessment-Tests (A)	2	50%	25	10
(ii)	Assignments/Quiz/Activity (B)	2	50%	25	10
	TotalMarks	50	20		

FinalCIE Marks =(A) + (B)

Average internal assessment shall be the average of the 2 test marks conducted.

Semester End Examination:

Theory SEE will be conducted as per the scheduled timetable, with common question papers for the subject (duration 03 hours)

- 1. Question paper pattern will be ten questions. Each question is set for 20 marks. The medium of the question paper shall be English unless otherwise it is mentioned.
- 2. There shall be 2 questions from each module, each of the two questions under a module (with a maximum of 3 sub questions), may have mix of topics under that module if necessary.
- 3. The students have to answer 5 full questions selecting one full question from each module.
- 4. Marks scored will be proportionally scaled down to 50 marks

2023 Scheme - 3^{rd} to 4^{th} Sem Competency Based Syllabi for B.E in CS & BS

7. Lea	arning Objectives	
S/L	Learning Objectives	Description
1	Understanding Fundamentals	Students will gain a deep understanding of fundamental data structures such as arrays, linked lists, stacks, queues, trees, graphs, and hash tables. Understand their properties, operations, and use cases.
2	Implementation Skills	Students will develop proficiency in implementing data structures and associated algorithms in a programming language such as C, C++, Java, or Python.
3	Problem-Solving Skills	Enhance problem-solving skills by applying data structures and algorithms to solve a wide range of computational problems. This includes tasks like searching, sorting, traversing graphs, and optimizing resource usage.
4	Efficiency and Optimization:	Students will Learn techniques for optimizing the performance of algorithms and data structures, including strategies for reducing time complexity, space complexity, and improving overall efficiency.

8. Course Outcomes (COs) and Mapping with POs/ PSOs Course Outcomes (COs)

Course Outcom	les (COS)
COs	Description
M23BCS304.1	Explain different data structures and their applications.
M23BCS304.2	Apply Arrays, Stacks and Queue data structures to solve the given problems.
M23BCS304.3	Use the concept of linked list in problem solving.
M23BCS304.4	Develop solutions using trees and graphs to model the real-world problem.
M23BCS304.5	Explain the advanced Data Structures concepts such as Hashing Techniques and Optimal
	Binary Search Trees.

CO-PO-PSO Mapping

COs/POs	PO1	PO2	PO3	PO4	PO5	PO6	PO7	PO8	PO9	PO10	PO11	PO12	PSO1	PSO2
M23BCS304.1	3	-	-	-	-	-	-	-	-	-	-	-	2	-
M23BCS304.2	-	3	-	-	-	-	-	-	-	-	-	-	3	-
M23BCS304.3	3	-	-	-	-	-	-	-	-	-	-	-	2	-
M23BCS304.4	-	3	3	-	-	-	-	-	-	-	-	-	3	-
M23BCS304.5	3	-	-	-	-	-	-	-	-	-	-	-	-	-
M23BCS304	3	3	3	-	-	-	-	-	-	-	-	-	2.5	-

9. Assessment Plan

Continuous Internal Evaluation (CIE)							
	CO1	CO2	CO3	CO4	CO5	Total	
Module 1	10					10	
Module 2		10				10	
Module 3			10			10	
Module 4				10		10	
Module 5					10	10	
Total	10	10	10	10	10	50	

Semester End Examination (SEE)

	CO1	CO2	CO3	CO4	CO5	Total		
Module 1	20					20		
Module 2		20				20		
Module 3			20			20		
Module 4				20		20		
Module 5					20	20		
Total	20	20	20	20	20	100		

Conditions for SEE Paper Setting:

Each module of SEE question paper should be allocated with questions for 20% of the total SEE marks.

10. Future with this Subject

The "Data Structure and its application" course in the third semester of the B.E program lays a strong foundation for several future courses in the undergraduate program. The future with data structures is likely to see continued evolution and innovation, driven by the growing complexity and scale of data processing tasks in various domains such as artificial intelligence, big data analytics, and distributed systems. Here are some potential directions for the future of data structures.

- Efficiency Improvements: There will be a continued focus on developing data structures that offer better time and space complexity characteristics to handle increasingly large datasets and computational tasks. This might involve refining existing data structures or inventing new ones optimized for specific use cases.
- Adaptation to New Technologies: As new computing paradigms like quantum computing and neuromorphic computing emerge, data structures will need to be adapted or even completely reimagined to take advantage of these technologies' unique capabilities and constraints.
- **Data Structure Fusion:** There might be efforts to combine multiple data structures into unified structures that offer the benefits of each component while minimizing their individual drawbacks. This could lead to more efficient and versatile data handling techniques.
- **Dynamic Data Structures:** With the rise of dynamic and streaming data sources, there will be a greater need for data structures that can efficiently handle data arriving in real-time or in a continuously changing manner. Dynamic data structures that can adapt their shape and organization dynamically will be crucial.
- **Parallel and Concurrent Data Structures:** As parallel and distributed computing become increasingly prevalent, there will be a demand for data structures that can effectively handle concurrent access from multiple threads or nodes without sacrificing performance or data integrity.
- Data Structures for AI and Machine Learning: With the growing importance of artificial intelligence and machine learning, there will be a need for specialized data structures optimized for tasks such as representing neural networks, handling high-dimensional data, and efficiently storing and querying large training datasets.
- **Privacy-Preserving Data Structures:** As concerns about data privacy and security continue to rise, there will be interest in developing data structures that enable secure computation and querying while protecting sensitive information.
- Environmental Considerations: Given the increasing focus on sustainability and energy efficiency in computing, there might be efforts to design data structures that minimize energy consumption and environmental impact, for example, by reducing memory usage or optimizing cache performance.Overall, the future of data structures is likely to be characterized by ongoing innovation driven by the evolving needs of various applications and the opportunities presented by advances in technology.

3rd SemesterProfessional Course (PC)
SOFTWARE ENGINEERINGM23BCS305

1. Prerequisites

S/L	Proficiency	Prerequisites
	Understanding of	Solid understanding of basic programming concepts and data structures. This
01	Basic Programming	includes knowledge of variables, control structures (loops, conditionals),
	Concepts	arrays, linked lists, stacks, queues, trees, and graphs.
02	Mathematical Foundations	A strong foundation in mathematics is essential. This includes knowledge of algebra, calculus, and discrete mathematics. Understanding of topics such as functions, equations, inequalities, sequences, series, and combinatory is crucial for analyzing algorithmic complexity.
03	Programming Proficiency	Proficiency in at least one programming language is necessary. Understand concepts such as loops, recursion, functions, and basic algorithmic constructs.
04	Problem SolvingSkills	Possess strong problem-solving skills. This involves the ability to analyze problems, identify patterns, and devise algorithmic solutions. Prior experience with problem-solving competitions or algorithmic challenges can be beneficial.
05	Logical Thinking	The ability to think logically and critically is crucial for understanding complex algorithms and analyzing their performance.

2. Competencies

S/L	Competency	KSA Description
1.	Understanding of Software Engineering Principles and Practices	 Knowledge: Knowledge of Software methodologies such as Life cycle, Coding and testing. Skills: Understanding of Software principles and values Attitudes: Appreciation for the Familiarity with frameworks and their application in software development.
2.	Knowledge of testing and Coding Concepts and Practices	 Knowledge: Understanding of coding principles, including collaboration, automation, measurement, and sharing (CAMS). Skills: Knowledge of Software practices such as continuous integration, continuous delivery, infrastructure as code, and automated testing. Attitudes: Appreciation for the awareness of Software tools and technologies used for deployment, monitoring, and orchestration.
3.	Technical Knowledge	 Knowledge: Proficiency in programming languages commonly used in software development (e.g., Java, Python, JavaScript). Skills: Understanding of version control systems (e.g.,Git) and their role in collaborative development. Attitudes: Valuing the importance of Knowledge of containerization technologies and container platforms.

3. Syllabus

Software Engineering SEMESTER – III								
Course Code	M23BCS305	CIE Marks	50					
Number of Lecture Hours/Week(L: T: P: S)	(2:2:0:0)	SEE Marks	50					
Total Number of Lecture Hours	Total Number of Lecture Hours40 HoursTotal Marks100							
Credits	03	Exam Hours	03					

Course objectives: This course will enable students to:

• To provide the idea of decomposing the given problem into Analysis, Design, Implementation, Testing and Maintenance phases.

• To provide an idea of using various process models in the software industry according to given circumstances.

• To gain the knowledge of how Analysis, Design, Implementation, Testing and Maintenance processes are conducted in a software project.

Module -1

Introduction: FAQ's about Software Engineering, Professional and Ethical Responsibility.

Department of Computer Science & Business System, MIT Mysore

Socio-Technical systems: Emergent system properties; Systems Engineering; Organizations, people and computer systems; Legacy systems. Ch -1 Ch-2

Module -2 Critical Systems: A simple safety- critical system; System dependability; Availability and reliability, safety, security.

Software Processes Models, Process iteration, Process activities, The Rational Unified Process, Computer Aided Software Engineering.

Ch -3 Ch-4

Module -3

Software Requirements: Functional and Non-functional requirements; User requirements; System requirements; Interface specification; The software requirements document.

Requirements Engineering Processes: Feasibility studies; Requirements elicitation and analysis; Requirements validation; Requirements management.

Ch -6 Ch -7

Module -4

System Models: Context models; Behavioral models; Data models; Object models; Structured methods. Architectural Design: Architectural design decisions; System organization; Modular decomposition styles;

Control styles, reference architectures Application architectures: Data-processing systems, Transaction-processing systems, Event- processing systems Language-processing system

Ch-8 Ch-11 Ch-13

Module -5

Rapid software development: Agile methods, Extreme programming, Rapid application development, Software prototyping.

Verification and Validation: Planning; Software inspections; Automated static analysis; Verification and formal methods.

Software testing: System testing; Component testing; Test case design; Test automation.

Ch- 17 Ch-22 Ch-23

Textbooks

1. Ian Somerville: Software Engineering, 8 th Edition, Pearson Education.

2. Software Engineering: A Practitioner's Approach by Roger S. Pressman, McGraw-Hill International edition. **Reference Textbooks**

1. An Integrated Approach to Software Engineering, by Pankaj Jalote, Narosa Publishing House.

2. James F Peters and WitoldPedryez, "Software Engineering – An Engineering Approach", John Wiley and Sons, New Delhi, 2000.

4.	Synabus Timenne						
S/L	Syllabus Timeline	Description					
1	Week 1-2:	Introduction: FAQ's about Software Engineering, Professional and Ethical Responsibility. Socio-Technical systems: Emergent system properties; Systems Engineering; Organizations, people and computer systems; Legacy systems.					
2	Week 3-4:	Critical Systems: A simple safety- critical system; System dependability; Availability and reliability, safety, security. Software Processes Models, Process iteration, Process activities, The Rational Unified Process, Computer Aided Software Engineering.					
3	Week 5-6:	Software Requirements: Functional and Non-functional requirements; User requirements; System requirements; Interface specification; The software requirements document. Requirements Engineering Processes: Feasibility studies; Requirement's elicitation and analysis; Requirement's validation; Requirements management.					
4	Week 7-8:	System Models: Context models; Behavioral models; Data models; Object models; Structured methods. Architectural Design: Architectural design decisions; System organization; Modular decomposition styles; Control styles, reference architectures Application architectures: Data-processing systems, Transaction-processing					

4. Syllabus Timeline



		systems, Event- processing systems Language-processing system
5	Week 9-10:	Rapid software development: Agile methods, Extreme programming, Rapid application development, Software prototyping. Verification and Validation: Planning; Software inspections; Automated static analysis; Verification and formal methods. Software testing: System testing; Component testing; Test case design; Test automation.

5. Teaching-Learning Process Strategies

S/L	TLP Strategies:	Description				
1	Lecture Method	Utilize various teaching methods within the lecture format to reinforce				
1	Lecture Method	competencies.				
2	Video/Animation	Incorporate visual aids like videos/animations to enhance understanding of				
2	VIUCO/AIIIIIatioii	concepts.				
3 Collaborative		Encourage collaborative learning for improved competency application				
5	Learning	Encourage conadorative learning for improved competency application				
4	Problem-Based	Implement PBL to enhance analytical skills and practical application of				
4	Learning (PBL)	competencies				
5	Multiple	Introduce topics in various representations to reinforce competencies				
5	Representations	infoduce topics in various representations to remittice competencies				
6	Real-World	Discuss practical applications to connect theoretical concepts with real-world				
0	Application	competencies				
7	Programming	Assign programming tasks to reinforce practical skills associated with				
/	Assignments	competencies.				

6. Assessment Details (both CIE and SEE)

The weightage of Continuous Internal Evaluation (CIE) is 50% and for Semester End Exam (SEE) is 50%. The minimum passing mark for the CIE is 40% of the maximum marks (20 marks out of 50). A student shall be deemed to have satisfied the academic requirements and earned the credits allotted to each subject/ course if the student secures not less than 35% (18 Marks out of 50)in the semester-end examination(SEE), and a minimum of 40% (40 marks out of 100) in the sum total of the CIE (Continuous Internal Evaluation) and SEE (Semester End Examination) taken together

Continuous Internal Evaluation:

	Components	Number	Weightage	Max. Marks	Min. Marks
(i)	Internal Assessment-Tests (A)	2	50%	25	10
(ii)	Assignments/Quiz/Activity (B)	2	50%	25	10
	TotalMar	50	20		

FinalCIE Marks =(A) + (B)

Average internal assessment shall be the average of the 2 test marks conducted.

Semester End Examination:

Theory SEE will be conducted as per the scheduled timetable, with common question papers for the subject (duration 03 hours)

- 1. Question paper pattern will be ten questions. Each question is set for 20marks. The medium of the question paper shall be English unless otherwise it is mentioned.
- 2. There shall be 2 questions from each module, each of the two questions under a module (with a maximum of 3 sub questions), may have mix of topics under that module if necessary.
- 3. The students have to answer 5 full questions selecting one full question from each module.
- 4. Marks scored will be proportionally scaled down to 50 marks.

/• 1	7. Learning Objectives									
S/L	Learning Objectives Description									
1	1 Understanding Software Students will comprehend the definition and significance of Software									
1	Engineering Fundamentals	Engineering in problem-solving.								
2	Analyzing Software	Students will apply a structured framework to assess software								
Z	² Efficiency performance in terms of time and space complexity.									

7. Learning Objectives

2023 Scheme - 3rd to 4th Sem Competency Based Syllabi for B.E in CS & BS

3	Mastering in Planning Approaches	Students will gain proficiency in implementing and evaluating Software by Good Planning.
4	Exploring Various Testing Strategies	Students will explore and apply strategies like Black and White Box testing.
5	Understanding Software Limitations and Coding Strategies	Students will identify limitations of Software's including completeness, and apply coping strategies.
6	Synthesizing Knowledge and Applying in Problem Domains	Students will synthesize their understanding of various algorithmic techniques to tackle complex problems in real-world scenarios, demonstrating proficiency in algorithm design and analysis.

8. Course Outcomes (COs) and Mapping with POs/ PSOs

Course	Outcomes	(COs)

COs	Description
M23BCS305.1	Understand and apply the principles of software engineering and how they contribute to the development of software systems.
M23BCS305.2	Apply various software process models develop software projects according to project requirements.
M23BCS305.3	Analyze software requirements to identify potential risks, dependencies, and inconsistencies.
M23BCS305.4	Design software systems by integrating multiple engineering practices to solve complex problems.
M23BCS305.5	Assess software testing strategies to ensure the effectiveness and completeness of tests in verifying software functionality.

CO-PO-PSO Mapping

COs/POs	PO1	PO2	PO3	PO4	PO5	PO6	PO7	PO8	PO9	PO10	PO11	PO12	PSO1	PSO2
M23BCS305.1	-	3	-	-	-	-	-	-	-	-	-	-	3	3
M23BCS305.2	-	3	-	-	-	-	-	-	-	-	-	-	3	3
M23BCS305.3	-	-	3	-	-	-	-	-	-	-	-	-	3	3
M23BCS305.4	-	-	3-	-	-	-	-	-	-	-	-	-	3	3
M23BCS305.5	-	-	3	•	•	-	•	•	•	-	-	-	3	3
M23BCS305	-	3	3	-	•	-	•	-	-	-	•	-	3	3

9. Assessment Plan

Continuous Internal Evaluation (CIE)

			meer nur Evuru	· /		
	CO1	CO2	CO3	CO4	CO5	Total
Module 1	10					10
Module 2		10				10
Module 3			10			10
Module 4				10		10
Module 5					10	10
Total	10	10	10	10	10	50
·		Semester	End Examinati	on (SEE)		
	CO1	CO2	CO3	CO4	CO5	Total
Module 1	20					20
Module 2		20				20
Module 3			20			20
Module 4				20		20
Module 5					20	20
Total	20	20	20	20	20	100

Conditions for SEE Paper Setting: Each module of SEE question paper should be allocated with questions for 20% of the total SEE marks

10. Future with this Subject

The "Software Engineering" course in the third semester of the B.E program lays a strong foundation for several future courses in the undergraduate program. The contributions of this subject extend across various areas, enhancing the students' understanding and skills in the field of digital systems. Here are some notable contributions:

1. Software Development and Engineering

Students can become software developers, systems architects, or software engineers, roles that are in high demand across industries like technology, finance, healthcare, and more. Companies such as Google, Microsoft, and Apple highly value these skills.

2. Data Science and Big Data Analytics

Careers as data scientists, data analysts, and big data engineers are promising. These professionals are sought after in sectors such as e-commerce, healthcare, finance, and social media, where data-driven decision-making is pivotal.

3. Artificial Intelligence (AI) and Machine Learning (ML)

Opportunities include roles as AI/ML engineers, data scientists, and research scientists. This field is rapidly growing and is fundamental to advancements in automation, robotics, and predictive analytics.

4. Cyber Security

Students can pursue careers as cyber security analysts, cryptographers, or information security managers. These roles are critical in protecting digital assets and information systems from threats.

5. Academic Research and Teaching

Students can become researchers or professors, contributing to academia by teaching and exploring new areas in algorithm design and analysis. This path is essential for the on-going development of computer science as a discipline.



3rd SemesterEngineering Science Course (ES)
UNIX AND SHELL PROGRAMMINGM23BCS306A

1. Prerequisites

S/L	Proficiency	Prerequisites
1.	Basic Computer Skills	Familiarity with using a computer, navigating the file system, managing files and directories, and using the command line interface (CLI) is essential.
2.	Understanding of Operating Systems	Basic knowledge of how operating systems work, including processes, memory management, file systems, and user permissions.
3.	Familiarity with Command Line Interface (CLI)	Understanding of how to navigate directories, list files, create directories, copy/move files, and execute commands using the command line interface.
4.	Programming Fundamentals	Basic understanding of programming concepts like variables, data types, loops, conditionals, functions, and control structures. This will help in understanding shell scripting.
5.	Text Editing Skills	Proficiency in using a text editor, as shell scripts are essentially text files containing commands.
6.	Problem-Solving Skills	Ability to analyze problems, break them down into smaller components, and devise solutions. Shell scripting often involves solving various problems efficiently.

2. Competencies

r	mpetencies	
S/L	Competency	KSA Description
	Proficiency in	Knowledge: Understand the fundamental of Command line Interface
1.	Command Line	Skills: Efficient file manipulation, text processing, and system administrations.
	Interface	Attitudes: Be comfortable with command line interface
		Knowledge: Understanding shell script writing.
2.	Shell Scripting	Skills: Writing shell scripts to automate tasks, create custom utilities, and
2.		streamline workflows,
		Attitudes: Confident in writing shell scripts.
		Knowledge: Understanding system administration.
3.	System	Skills: User management, file permissions, process management, and system
5.	Administration Skills	monitoring.
		Attitudes: Confident in managing UNIX/Linux-based systems
		Knowledge: Understanding basic text processing and Manipulation.
	Tout Processing and	Skills: Manipulate and process text using command line tools and shell
4.	Text Processing and	scripting, including tasks such as searching, filtering, sorting, and transforming
	Manipulation	text data.
		Attitudes: Comfortable in managing text.

3. Syllabus

UNIX and Shell Programming SEMESTER – III									
Course Code	Course Code M23BCS306A CIE Marks 50								
Number of Lecture Hours/Week(L: T: P: S)	Number of Lecture Hours/Week(L: T: P: S)(3:0:0:0)SEE Marks50								
Total Number of Lecture Hours40 HoursTotal Marks100									
Credits	03	Exam Hours	03						

Course Learning objectives:

The main objectives of this course are to:

- Understand the features, architecture of UNIX and its commands.
- Discuss different UNIX files, attributes and permissions.
- Discuss filter programs and regular expressions.
- Familiarize with advanced filters

Module -1

UNIX Architecture and Command Usage: UNIX Architecture, Features of UNIX, Internal and External Commands.**General-Purpose Utilities**: cal, date, echo, printf, bc, passwd, who, uname, tty, stty. **The File System**: The Parent-Child Relationship, the HOME variable, pwd, cd, mkdir, rmdir, Absolute Pathnames,

Relative Pathnames, ls: Listing Directory Contents. (Text book: 1 Chapters: 2.1, 2.2, 2.5, 3.1 to 3.5, 3.9 to 3.13, 4.1 to 4.11)

Module -2

Handling Ordinary Files: cat, cp, rm, mv, more, file, wc, od, cmp, comm, diff, Basic File Attributes: ls –l, the –d option, file ownership, file permissions, chmod, directory permissions, changing file ownership. **More File Attributes**: File Systems and Inodes, Hard Links, Symbolic Links and ln, umask Modification and Access Times. (Text book: 1 Chapters: 5.1 to 5.5, 5.7 to 5.12, 6.1 to 6.7, 11.1 to 11.6)

Module -3

Simple Filters: The sample database, paginating files, head, tail, cut, paste, sort, uniq, tr.**Filters using Regular Expression**: grep: Searching for a pattern, Basic Regular Expression (BRE), egrep: Extended Regular Expression. (Text book: 1 Chapters: 12.1, 12.9 to 12.9, 13.1 to 13.3)

Module -4

Essential Shell Programming Part I: Shell Scripts, read, Using command line arguments, exit and exit status of command, the logical operators && and || - conditional execution, the if conditional, using test and [] to evaluate expressions, the case conditional, expr, \$0, while, for, set and shift, trap: Interrupting a program (Text book: 1 Chapters: 14.1 to 14.13)

Module -5

awk: An Advanced Filter:Simple awk filtering, Splitting a Line into Fields, printf: Formatting Output, Variables and Expressions, Comparison Operators, Number Processing, Built-in Variable, Arrays, Functions, Control Flow, Looping with for and while (Text book: 1 Chapters: 18.1 to 18.15).

TextBook(s)

- 1. UNIX Concepts and Applications, Sumitabha Das, 4th Edition, McGraw Hill, 2017.
- 2. UNIX and SHELL Programming, Behrouz A Forouzan and Richard F Gilberg, India. Edition, Cengage Learning, Third Reprint 2008

ReferenceBooks

1. UNIX – The Complete Reference, Kenneth Rosen et al, 2nd Edition, Tata McGraw Hill Fourth Reprint 2008

- 2. Your UNIX: The Ultimate Guide, Sumitabha Das, McGraw Hill, 2001.
- 3. Introduction to UNIX and Shell Programming, M G Venkateshmurthy, Pearson Edition.

4. Syllabus Timeline

S/L	Syllabus Timeline	Description
1	Week 1-2: UNIX Architecture and Command Usage	Understand UNIX Operating System Architecture. Acquire the Knowledge of UNIX command and its usage. Understand the file system.
2	Week 3-4: Handling Ordinary Files	Impart the knowledge of Command Line Interface. Different commands for handling files. Able to write shell scripts for handing files.
3	Week 5-6: Simple Filters and Filters using Regular Expression	Understand and apply simple Filters and Regular Expressions for solving various problems. Develop scripts for handling regular expressions
4	Week 7-8: Essential Shell Programming	Acquire the Knowledge: UNIX data types, operators, if conditional Statement and looping statements, etc. Use various UNIX features for developing scripts.
5	Week 9-10: awk- An Advanced Filters	Understand the importance of Advanced filters. Develop shell scripts using advanced filters.
6	Week 11-12: Integration and Practical Applications	Apply learned concepts and competencies to real-world scenarios. Hands-on practice with programming assignments.

5. Teaching-Learning Process Strategies

S/L	TLP Strategies:	Description
1	Lecture Method	Utilize various teaching methods within the lecture format to reinforce

2023 Scheme - 3rd to 4th Sem Competency Based Syllabi for B.E in CS & BS

		competencies.
2	Live Demonstration	Develop and run Shell scripts in the classroom.
3	Collaborative Learning	Encourage collaborative learning for improved competency application.
4	Higher Order Thinking (HOTS) Questions:	Pose HOTS questions to stimulate critical thinking related to each competency.
5	Problem-Based Learning (PBL)	Implement PBL to enhance analytical skills and practical application of competencies
6	Multiple Representations	Introduce topics in various representations to reinforce competencies
7	Programming Assignments	Assign programming tasks to improve the practical skills.

6. Assessment Details (both CIE and SEE)

The weightage of Continuous Internal Evaluation (CIE) is 50% and for Semester End Exam (SEE) is 50%. The minimum passing mark for the CIE is 40% of the maximum marks (20 marks out of 50). A student shall be deemed to have satisfied the academic requirements and earned the credits allotted to each subject/ course if the student secures not less than 35% (18 Marks out of 50) in the semester-end examination (SEE), and a minimum of 40% (40 marks out of 100) in the sum total of the CIE (Continuous Internal Evaluation) and SEE (Semester End Examination) taken together

Continuous Internal Evaluation:

	Components	Number	Weightage	Max. Marks	Min. Marks
(i)	Internal Assessment-Tests (A)	2	50%	25	10
(ii)	Assignments/Quiz/Activity (B)	2	50%	25	10
	TotalMarks	50	20		

FinalCIEMarks =(A) + (B)

Average internal assessment shall be the average of the 2 test marks conducted.

Semester End Examination:

Theory SEE will be conducted as per the scheduled timetable, with common question papers for the subject (duration 03 hours)

- 1. Question paper pattern will be ten questions. Each question is set for 20marks. The medium of the question paper shall be English unless otherwise it is mentioned.
- 2. There shall be 2 question from each module, each of the two questions under a module (with a maximum of 3 sub questions), may have mix of topics under that module if necessary.
- 3. The students have to answer 5 full questions selecting one full question from each module.
- 4. Marks scored will be proportionally scaled down to 50 marks

7. Learning Objectives

S/L	Learning Objectives	Description
1	Understanding the architecture of Linux operating System	Students will understand the Linux operating system Architecture.
2	Analyze the working of various Linus Commands	Students will be able to analyze the working of various Linux commands by executing commands.
3	Develop a Shell Script	TocreateprogramsintheLinuxenvironmentusingLinuxutilitiesandcommands.

8. Course Outcomes (COs) and Mapping with POs/ PSOs Course Outcomes (COs)

COs	Description								
M23BCS306A.1	Understand the fundamental concepts of UNIX Operating system. Analyze working of various commands.								
M23BCS306A.2	Apply various filters to solve variety of applications.								

Department of Computer Science & Business System, MIT Mysore

2023 Scheme - 3rd to 4th Sem Competency Based Syllabi for B.E in CS & BS

M23BCS306A.3	Develop Regular expressions for pattern matching.
M23BCS306A.4	
	and use awk advanced filters.

СО-РО-Р	SO Maj	pping												
COs/POs	PO1	PO2	PO3	PO4	PO5	PO6	PO7	PO8	PO9	PO10	PO11	PO12	PSO1	PSO2
M23BCS306A.1	3	3	2	-	3	-	-	-	-	-	-	2	-	2
M23BCS306A.2	3	3	2	-	3	-	-	-	-	-	-	2	2	-
M23BCS306A.3	3	3	2	-	3	-	-	-	-	-	-	2	1	-
M23BCS306A.4	3	3	2	-	3	-	-	-	-	-	-	2		2
M23BCS306A	3	3	2	-	3	-	-	-	-	-	-	2	1.5	2

9. Assessment Plan

Continuous Internal Evaluation (CIE)

	CO1	CO2	CO3	CO4	Total
Module 1	10				10
Module 2		10			10
Module 3			10		10
Module 4				10	10
Module 5	2	3	2	3	10
Total	12	13	12	13	50

Semester End Examination (SEE)

Seniester End Examination (SEE)						
	CO1	CO2	CO3	CO4	Total	
Module 1	20				20	
Module 2		20			20	
Module 3			20		20	
Module 4				20	20	
Module 5	5	5	5	5	20	
Total	25	25	25	25	100	

Conditions for SEE Paper Setting:

Each module of SEE question paper should be allocated with questions for 20% of the total SEE marks

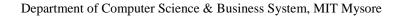
10. Future with this Subject

The "UNIX and Shell Programming" course in the third semester of the B.E (Computer Science & Engineering Branches) program placesanimportant role for learning several future courses in the undergraduate program. This subject is very important for conducting many laboratory subjects such as Analysis and Design of Algorithm, Database Management System, Data Structures, Python programming, etc. Here are some notable contributions:

• Internet of Things (IoT) and Embedded Systems: Many IoT devices and embedded systems run on UNIX-like operating systems or utilize shell scripts for managing system tasks. Understanding UNIX and shell programming is beneficial for developers working on IoT devices, embedded systems, and firmware development.

• **Education and Training:** UNIX and shell programming concepts are often taught in computer science and information technology curricula as foundational skills. Aspiring software engineers, system administrators, and IT professionals continue to learn UNIX and shell programming to build a strong technical foundation.

• **Data Processing and Analysis:** UNIX tools and shell scripting are commonly used for data processing, manipulation, and analysis tasks. As data continues to grow in volume and complexity, the ability to efficiently process and analyze data using command line tools and shell scripts remains relevant for data scientists, analysts, and researchers.



3 rd Semester	Engineering Science Course (ES) OOPs with JAVA	M23BCS306B	
--------------------------	---	------------	--

1. Prerequisites

S/L	Proficiency	Prerequisites	
1	Basic Computer Skills	Basic computer skills, such as saving files in multiple versions and formats.	
2	Programming Fundamentals	Familiar with general coding concepts like variables, basic data types, Conditional Statements, Looping, Functions, creation of source file, compilation process, program execution techniques.	
3	Multi-Process Execution Programming	Familiar with the way to execute multiple tasks simultaneously by creating multiple processes.	
4	Basic Object Orientation Concepts	Basic of four basic principles: encapsulation, inheritance, polymorphism, and abstraction. Where these four OOP principles can be used enable to create objects and collaborate to create powerful applications too.	
5	Programming basic tools	Familiar with Programming tools like assemblers, compilers, linkers translate, flowchart, algorithms which can be used to form a program from a human write- able and readable source language into the bits and bytes that can be executed by a computer.	

2. Competencies

r	petencies				
S/L	Competency	KSA Description			
1		Knowledge: Importance of Object Orientation Concepts.			
	Introduction to	Understanding of the basics of Object Orientation Programming.			
	Object	Skills: Ability to apply Object Orientation Concepts to create objects using			
	Oriented	appropriate structure.			
	Concepts	Attitudes: Appreciation to understand the importance of object orientation			
		perspective and implement the same at basic level.			
	Basic of Programming	Knowledge: Understanding of basic elements of programming specific to Java			
		Language.			
		Basics of Java program execution.			
		Skills: Designing basic Java program using basic elements of programming			
2		language.			
		Creating and executing simple Java programs.			
		Attitudes: Appreciation for the role of Java programming elements and its			
		execution.			
		Knowledge: Understanding how classes are defined with data members and			
		methods.			
	Java Classes	Skills: Designing of classes for real world objects.			
3	and its methods	Defining appropriate attributes and methods for classes.			
		Attitudes: Valuing the importance of classes and its methods in line with real-			
		world objects.			
	Reusability of Classes and Methods	Knowledge: Understanding the importance of code reusability through classes			
		and methods reusability.			
4		Skills: Applying concepts of object orientation with classes and methods.			
		Describing the actually importance of reusability through implementations.			
		Attitudes: Openness to learning and using object orientation concepts to achieve			
		code reusability.			
		Knowledge: Understanding of issues with exceptions.			
5	Exceptions and Handling the Exceptions	Skills: Implementing how to handle the exceptions through appropriate Java			
		programming construct.			
		Attitudes: Appreciation for the way exception is handled and making the			
		execution of program in control.			
		Knowledge: Understanding the characteristics and importance of parallel			
	Multi Thung dad	execution of a task.			
	Multi-Threaded				
	Programming	Skills: Designing and analyzing the parallel execution using thread concepts.			
		Implementing multi-thread concepts.			

Department of Computer Science & Business System, MIT Mysore

Attitudes: Recognizing the significance of flip-flops in sequential logic circuits

3. Syllabus

3. Syllabus			
	OOPs with JAVA		
	SEMESTER – III		
Course Code	M23BCS306B	CIE Marks	50
Number of Lecture Hours/Week(L: T: P: S)	(3:0:0:0)	SEE Marks	50
Total Number of Lecture Hours	40 Hours	Total Marks	100
Credits	03	Exam Hours	03
Course objectives: This course will enable s			
To learn primitive constructs JAVA			
 To understand Object Oriented Prog 	•		
 To gain knowledge on: packages, m 		ceptions.	
	Module -1		
Introduction to Java: Java Buzz Words, J		Paradigms of OOPS, Prince	ciples of
OOPS, Lexical Issues, Use Block of Code, F			
Variables in Java: Data Types, Literals Con			
Arrays: One-dimensional array, multi-dimen			-
Operators: Arithmetic Operators, Relati		perators, Bitwise Operato	rs, The
AssignmentOperator, The Conditional Opera	tor, Operator Precedence.		
Selected Topics from Chapter 1, 2, 3, 4			
	Module -2		
Control Statements: Selection Statements, I			C 1
Introduction to Classes : Class Fundament Collection.	ntals, Declaring Objects, Obj	ect Reference Variables,	Garbage
	truston This Variant From	ante Lorie Des succes mith C	1
Methods: Introducing Class Methods, Cons	structors, This Keyword, Exan	npie Java Programs with C	lass and
Methods.			
Selected Topics from Chapter 5, 6, 7	Module -3		
Polymorphism: Overloading Methods, Over		biasta as Danamatana and A	nonmont
Passing, Returning Objects.	loading Constructors, Using O	ojects as Parameters and A	rgument
Access Control:Introduction to Access spec	ifier Understanding Static Me	mbers & Methods Nested (ndInner
Classes.	mer, Understanding Static Me	moers & memous, nested a	mannier
Inheritance: Inheritance Basics, Member a	access and inheritance using	super keyword Construct	ors call
in Multilevel Hierarchy, Method Overridin			ors can
Selected Topics from Chapter 7, 8			
	Module -4		
Packages: Packages, defining a Package, A		Packages.	
Interfaces:DefininganInterfaces, implement			nterface
references, Nested Interface.			
Exceptions-Handling: Fundamentals of	Exception-Handling Fundar	nentals, Exception Types	, Using
different types of Exception clauses, Nester	d try statements, Creating Yo	ur Own Exception Subclas	sses.
Selected Topics from Chapter 9, 10			
	Module -5		
Multithreaded Programming: The Java			
CreatingMultiple Threads, Synchroniza		ication, Deadlocks, Susp	ending,
Resuming, and Stopping Threads, Obtaini	ng a Thread's State.		
Selected Topics from Chapter 11			
Text Books:			
1. Java: The Complete Reference, 8 th Edition	on, by Herbert Schildt, Noven	nber 2012, McGraw-Hill E	dition
2011, ISBN: 978-1-25-900246-5.			
2. Programming with Java A Primer, 4 th Editi	on, by E Balagurusamy, Mar-2	010, Tata McGraw Hill Edu	cation,
ISBN: 978-0-07-014169-8.			
Reference Books:			
1. Programming with JAVA, 5th Edition,	by M P Bhave and S A Pa	tekar, 2017, Pushp Print S	Services,
ISBN:978-81-317-2080-6.	-	, , <u>i</u>	,
	dition, by Bruce Ec	ckel, Prentice Hall,	2006



(https://sd.blackball.lv/library/thinking_in_java_4th_edition.pdf)

Tutorial Components

- 1. Write and Execute a Java program to show how the different ways of declaring and initialization a Two-Dimensional array in Java.
- 2. Write and Execute a Java program to print list of student names using for-each loop.
- 3. Develop a class called Student with the data members USN, Name, IA1_Marks, IA2_Marks, IA_2 Marks and Avg_Marks and method ComputeAvg(m1,m2,m3) to compute the average of IA Marks. Develop the suitable class and main method for demonstration.
- 4. Write a Java program that creates a class hierarchy for employees of a company. The base class should be Employee, with subclasses Manager, Developer, and Programmer. Each subclass should have properties such as name, address, salary, and job title. Implement methods for displaying salary with 10% raise for Programmer, 25% raise for Developer and 40% raise for Manager.
- 5. Write and Execute a Java program to show the order of constructor call and its execution in multi-level inheritance.
- 6. Write a Java program to create an interface Sortable with a method Sort() that sorts an array of integers in ascending order. Create two classes BubbleSort and SelectionSort that implement the Sortable interface and provide their own implementations of the Sort() method.
- 7. Demonstrate how MyPack package is created in Java with class called MyClass and method called MyMethod() and import the package MyPack in the file called New.java to declare object for the class MyClass and call the method MyMethod() in the main method of New.java file.
- 8. Write a Java program to create a method that takes a string as input and throws an exception if the string does not contain vowels.
- 9. Create a child thread by implementing the Runnable interface wherein the child thread does string concatenation, and the main thread changes the string to uppercase.
- 10. Write a Java program to Create three classes Storage, Counter and Printer. The Storage class should store an integer, the Counter class should create a thread that starts counting from 0 (like, 0,1,2,3,...) and stores each value in the Storage class. The Printer class should create thread that keeps reading the value from the Storage class and prints it.

4. Syll	abus Timeline	
S/L	Syllabus Timeline	Description
1	Week 1-2: Introduction to Java, Variables in Java&Arrays	Basic Java Programming, Java Programming basic constructs and applying basic programming constructs in Java execution environment.
2	Week 3-4: Operators, Control Statements&Introduction to Classes	Java Looping Constructs and Java Classes, Basics of Java Classes with looping constructs and Designing and Implementing Classes in Java and Looping constructs.
3	Week 5-6: Methods, Polymorphism&Access Control	Class Methods with Polymorphism and Access Control, using methods in Java Classes and accessing the members and class using appropriate access control with polymorphism and designing and implementing class methods through polymorphism and access mechanism.
4	Week 7-8: Inheritance, Packages&Interfaces	Inheritance with Packages and Interfaces, importance of Inheritance, Use of Packages and Interfaces and Applying the concept of Inheritance with Classes, creating package and importing the same with interfaces.
5	Week 9-10: Exceptions- Handling& Introduction to Multithreaded Programming	Exceptions, Exception-handling & Introduction to multi-threading concepts, Understanding Exception, handling exceptions and basics of multi-threading and Implementing exception handlers by creating threads.
6	Week 11-12: Multithreaded Programming	Understanding multi-threaded concepts with synchronization and inter- thread communications and Implementing and managing multi-threaded concepts through synchronization and inter-thread communications.

4. Syllabus Timeline

5. Teaching-Learning Process Strategies

S/L	TLP Strategies:	Description	
1	Lecture Method	Utilize various teaching methods within the lecture format to reinforce competencies.	
2	Image/Video/Animation	Incorporate visual aids like image/videos/animations to enhance	

Department of Computer Science & Business System, MIT Mysore

_		
		understanding of programming constructs.
3	Collaborative Learning	Encourage collaborative learning for improved competency application.
4	Higher Order Thinking	Pose HOTS questions to stimulate critical thinking related to each
4	(HOTS) Questions:	competency.
5	Programming-Based	Implement PBL to enhance analytical skills and practical application of
5	Learning (PBL)	competencies
6	Real-World Application	Discuss practical applications to connect theoretical concepts with real-
0		world competencies.
8	Flipped Class Technique	Utilize a flipped class approach, providing materials before class to
0	Phipped Class Technique	facilitate deeper understanding of competencies
9	Programming Assignments	Assign programming tasks to reinforce practical skills associated with
9	Programming Assignments	competencies.

2023 Scheme - 3rd to 4th Sem Competency Based Syllabi for B.E in CS & BS

6. Assessment Details (both CIE and SEE)

The weightage of Continuous Internal Evaluation (CIE) is 50% and for Semester End Exam (SEE) is 50%. The minimum passing mark for the CIE is 40% of the maximum marks (20 marks out of 50). A student shall be deemed to have satisfied the academic requirements and earned the credits allotted to each subject/ course if the student secures not less than 35% (18 Marks out of 50) in the semester-end examination(SEE), and a minimum of 40% (40 marks out of 100) in the sum total of the CIE (Continuous Internal Evaluation) and SEE (Semester End Examination) taken together

Continuous Internal Evaluation:

	Components	Number	Weightage	Max. Marks	Min. Marks
(i)	Internal Assessment-Tests (A)	2	50%	25	10
(ii)	Assignments/Quiz/Activity (B)	2	50%	25	10
	TotalMarks				20

FinalCIEMarks =(A) + (B)

Average internal assessment shall be the average of the 2 test marks conducted.

Semester End Examination:

Theory SEE will be conducted as per the scheduled timetable, with common question papers for the subject (duration 03 hours)

- 1. Question paper pattern will be ten questions. Each question is set for 20marks. The medium of the question paper shall be English unless otherwise it is mentioned.
- 2. There shall be 2 question from each module, each of the two questions under a module (with a maximum of 3 sub questions), may have mix of topics under that module if necessary.
- 3. The students have to answer 5 full questions selecting one full question from each module.
- 4. Marks scored will be proportionally scaled down to 50 marks

7. Learning Objectives

S/L	Learning Objectives	Description
1	Understanding basic Java Programming Constructs	Students will grasp the fundamental concepts of Java Programming, including basic constructs.
2	Designing simple basic Java Programs	Students will learn to design and implement basic and simple Java programs.
3	Proficiency in Java Specific Constructs	Students will become proficient in understanding and applying the Java specific constructs to improve the efficiency of Java programming logics.
4	Programming- Based Learning	Through program execution-based learning, students will undergo the demonstration of Java programming constructs working principles.
5	Ethical and Professional Responsibility	Students will understand the ethical and professional responsibilities associated with Java Programming, including respecting intellectual property rights, ensuring design reliability and security, and adhering to industry standards and best practices.

8. Course Outcomes (COs) and Mapping with POs/ PSOs Course Outcomes (COs)

Course Outcomes	
COs	Description
M23BCS306B.1	Understand and apply the basic programming constructs.
M23BCS306B.2	Apply the structure of classes and methods in Java programming environment.
M23BCS306B.3	Analyze the different programming constructs of Java and its effectiveness in improving the efficiency of Java programs.
M23BCS306B.4	Implement appropriate Java programming constructs to solve real-world problem sample
	scenarios.

CO-PO-PSO Mapping PO3 **PO4 PO5 PO6 PO7 PO8 PO9 PO10 PO11** PO12 PSO1 PSO₂ **COs/POs** PO1 **PO2** M23BCS306B.1 3 ------------M23BCS306B.2 3 3 -. ----------M23BCS306B.3 3 -3 ---------_ 3 M23BCS306B.4 3 3 ------------M23BCS306B 3 3 3 --3 3 -------

9. Assessment Plan

Continuous Internal Evaluation (CIE)

	CO1	CO2	CO3	CO4	Total
Module 1	10				10
Module 2		10			10
Module 3			10		10
Module 4				10	10
Module 5	2	3	2	3	10
Total	12	13	12	13	50

Semester End Examination (SEE)

Semester End Examination (SEE)					
	CO1	CO2	CO3	CO4	Total
Module 1	20				20
Module 2		20			20
Module 3			20		20
Module 4				20	20
Module 5	5	5	5	5	20
Total	25	25	25	25	100

Conditions for SEE Paper Setting:

Each module of SEE question paper should be allocated with questions for 20% of the total SEE marks.

10. Future with this Subject

The "OOPs with Java" course in the third semester of the B.E program lays a strong foundation for several future courses in the undergraduate program. The contributions of this subject extend across various areas, enhancing the students' understanding and skills in the field of digital systems. Here are some notable contributions:

• Advanced Java: The knowledge gained in this course, is very useful for learning advanced Java Programming.

• **Mobile Application Development:** Nowadays, mobile application developments are most popular. So, Java programming is very useful in mobile application development.

3 rd Semester	Engineering Science Course (ES) OOPs with C++	M23BCS306C
--------------------------	--	------------

1. Prerequisites

S/L	Proficiency	Prerequisites
1.	Basic Computer Skills	Familiarity of different Operating Systems and the basic knowledge of command line usage are very needful.
2.	2. Knowledge of Integrated Development Environment Requires the basic skills to use various tools like text editor, compiler, lin C++ IDE.	
3.	Problem Solving Skills	Knowledge of the Algorithmic thinking and Logical thinking needed.
4.	Mathematics	Proficiency in Mathematics required to find the roots of quadratic equation, Trigonometric Functions etc.
5.	Basics of C Programming	Fundamental understanding of C is essential for object-oriented programming. This includes syntax, data types, variables, control structures, functions, and pointers
6.	Previous Coursework	Completion of introductory courses in principles of programming in C related field.
7.	Basic Computer Skills	Familiarity of different Operating Systems and the basic knowledge of command line usage is very needful.
8.	Knowledge of Integrated Development Environment	Requires the basic skills to use various tools like text editor, compiler, linker and C++ IDE.
9.	Problem Solving Skills	Knowledge of the Algorithmic thinking and Logical thinking needed.
10.	Mathematics	Proficiency in Mathematics required to find the roots of quadratic equation, Trigonometric Functions etc.

2. Competencies

S/L	Competency	KSA Description
1	Introduction to Object Oriented Concepts	 Knowledge: Importance of Object Orientation Concepts. Understanding of the basics of Object Orientation Programming. Skills: Ability to apply Object Orientation Concepts to create objects using appropriate structure. Attitudes: Appreciation to understand the importance of object orientation perspective and implement the same at basic level.
2	Basic of Programming	 Knowledge: Understanding of basic elements of programming specific to C++ Language. Basics of C++ program execution. Skills: Designing basic C++ program using basic elements of programming language. Creating and executing simple C++ programs. Attitudes: Appreciation for the role of C++ programming elements and its execution.
3	C++ Classes and its methods	 Knowledge: Understanding how classes are defined with data members and methods. Skills: Designing of classes for real world objects. Defining appropriate attributes and methods for classes. Attitudes: Valuing the importance of classes and its methods in line with real-world objects.

4	Reusability of Classes and Methods	 Knowledge: Understanding the importance of code reusability through classes and methods reusability. Skills: Applying concepts of object orientation with classes and methods. Describing the actually importance of reusability through implementations. Attitudes: Openness to learning and using object orientation concepts to achieve code reusability.
5	Exceptions and Handling the Exceptions	Knowledge: Understanding of issues with exceptions.Skills: Implementing how to handle the exceptions through appropriate C++ programming construct.Attitudes: Appreciation for the way exception is handled and making the execution of program in control.

3. Syllabus

OOPs WITH C++										
SEMESTER – III										
Course Code M23BCS306C CIE Marks 50										
Number of Lecture Hours/Week(L: T: P: S)	(3:0:0:0)	SEE Marks	50							
Total Number of Lecture Hours	40 Hours	Total Marks	100							
Credits	03	Exam Hours	03							

Course objectives:

• The objectives of the course are to have students identify and practice the object-orientedprogramming concepts and techniques, practice the use of C++ classes and class libraries, arrays, vectors, inheritance and file I/O stream concepts.

Introduction to object Oriented Programming: OOP Paradigm, Basic concepts of OOP, Beginning with C++, Applications of C++, A simple C++ programs, Structure of C++ Program.

Tokens: Character sets and Symbols, Keywords, C++ Identifiers, Variables and Constants, Dynamic Initialization of variables, Reference variables, Basic data types in C++, User defined data types, Storage classes, Operators, Type cast Operators.

Module -2

Decision and Control Structures: if statement, if-else statement, switch statement, Loop: while, do while, for, Jump Statements: break, return, go to.

Classes and Objects: Classes in C, class declaration, declaring objects, Define member functions, call by reference, return by reference, inline functions, default arguments, Function Overloading.

Module -3

Constructor and Destructors: Constructors, Parameterized constructors, Multiple Constructors in a class, Constructors with default arguments, Dynamic initialization of Objects, Const object, Destructors.

Operator Overloading: Introduction, defining operator overloading, Overloading unary and binary operators, Type Conversions.

Module -4

Inheritance: Defining Derived classes, Types of Inheritance- Single inheritance, Multilevel inheritance, Multiple inheritance, Hierarchical inheritance, Hybrid Inheritance, Abstract classes, constructors in derived class, Member classes. **Polymorphism:** Introduction, Virtual functions, virtual constructor and destructors.

Module -5

Exception Handling: Basic of Exception Handling, Exception Handling Mechanism, Throwing Mechanism, Catching Mechanism, Rethrowing an Exception, Exception in Operator overloaded functions.

The C++ I/O System Basics: C++ Streams, The C++ Classes, Formatted I/O File I/O: and File Classes, Opening and Closing a File, Reading and Writing Text Files, Detecting EOF.

	List of Programs for Practice
1	Design a C++ program to perform simple calculator.
2	An election is contested by five candidates. The candidates are numbered 1 to 5 and a voting is done by marking the candidate number in a ballot paper. Write a C++ program to read the ballot and count the votes cast for each candidate using an array variable count. In case, a number read is outside the range 1 to 5 the ballot should be considered as a 'spoilt ballot', and the program should also count the number of spoilt ballots.
3	Develop a C++ program to sort the elements in ascending and descending order
4	Develop a C++ program to demonstrate function overloading for the following prototypes. add(int a, int b) add(double a, double b)

2023 Scheme - 3^{rd} to 4^{th} Sem Competency Based Syllabi for B.E in CS & BS

5	Develop a C++ program using Operator Overloading for overloading Unary minus operator.								
6	Develop a C++ program to implement Multiple inheritance for performing arithmetic operation of two								
	numbers.								
7	Develop a C++ program using Constructor in Derived classes to initialize alpha, beta and gamma and								
	display corresponding values.								
8	Develop a C++ program to create a text file, check file created or not, if created it will write some text into								
	the file and then read the text from the file.								
9	Develop a function which throws a division by zero exception and catch it in catch block. Write a C++								
	program to demonstrate usage of try, catch and throw to handle exception.								
10	Develop a C++ program that handles array out of bounds exception using C++.								
Tex	t Books:								
1. B	alagurusamy E, Object Oriented Programming with C++, Tata McGraw Hill Education Pvt.Ltd., Sixth								
Edit	Edition 2016.								
2. H	lerbert schildt, The Complete Reference C++, 4th edition, TMH, 2005								
Ref	erence Books:								
1 1 T									

1. D.S Guru, Object- Oriented Programming with C++.

2.C++ and Object Oriented Programming – Jana, PHI Learning.

4. Syllabus Timeline

	habus Timenne	
S/L	Syllabus Timeline	Description
	Week 1-2: Introduction	Basics OOP Paradigm concepts with C++, Applications of C++ in
1	to object Oriented	variousfields.
1	Programming and	
	Tokens	
	Week 3-4: Operators,	A simple and Structure of C++ Program. Symbols, Keywords, Identifiers,
2	Control Statements	Variables and Constants which are used in C++ programs.
	Introduction to Classes	
	Week 5-6: Constructor	Constructors, Parameterized constructors, Multiple Constructors in a class,
3	and Destructors,	Constructors with default arguments, Dynamic initialization of Objects,
	Operator Overloading.	Const object, Destructors. Introduction, Defining operator overloading,
4	Week 7-8: Inheritance,	Overloading unary and binary operators, Type Conversions.
4	Polymorphism	
	Week 9-10: Exceptions-	How to use Constructors with various Parameter, Multiple Constructors in a
5	Handling& C++ I/O	class, Destructors. uses of constructor and application of Constructors.
	System Basics	

5. Teaching-Learning Process Strategies

S/L	TLP Strategies:	Description
1	Lecture Method	Utilize various teaching methods within the lecture format to reinforce competencies.
2	Video/Animation	Incorporate visual aids like videos/animations to enhance understanding of concepts.
3	Collaborative Learning	Encourage collaborative learning for improved competency application.
4	Higher Order Thinking (HOTS) Questions:	Pose HOTS questions to stimulate critical thinking related to each competency.
5	Problem-Based Learning (PBL)	Implement PBL to enhance analytical skills and practical application of competencies
6	Multiple Representations	Introduce topics in various representations to reinforce competencies
7	Real-World Application	Discuss practical applications to connect theoretical concepts with real-world competencies.
8	Flipped Class Technique	Utilize a flipped class approach, providing materials before class to facilitate deeper understanding of competencies
9	Programming Assignments	Assign programming tasks to reinforce practical skills associated with competencies.

Department of Computer Science & Business System, MIT Mysore

6. Assessment Details (both CIE and SEE)

The weightage of Continuous Internal Evaluation (CIE) is 50% and for Semester End Exam (SEE) is 50%. The minimum passing mark for the CIE is 40% of the maximum marks (20 marks out of 50). A student shall be deemed to have satisfied the academic requirements and earned the credits allotted to each subject/ course if the student secures not less than 35% (18 Marks out of 50) in the semester-end examination(SEE), and a minimum of 40% (40 marks out of 100) in the sum total of the CIE (Continuous Internal Evaluation) and SEE (Semester End Examination) taken together

Continuous Internal Evaluation:

	Components	Number	Weightage	Max. Marks	Min. Marks	
(i)	Internal Assessment-Tests (A)	2	50%	25	10	
(ii)	Assignments/Quiz/Activity (B)	2	50%	25	10	
	TotalMarks	50	20			

FinalCIEMarks =(A) + (B)

Average internal assessment shall be the average of the 2 test marks conducted.

Semester End Examination:

Theory SEE will be conducted as per the scheduled timetable, with common question papers for the subject (duration 03 hours)

- 1. Question paper pattern will be ten questions. Each question is set for 20marks. The medium of the question paper shall be English unless otherwise it is mentioned.
- 2. There shall be 2 question from each module, each of the two questions under a module (with a maximum of 3 sub questions), may have mix of topics under that module if necessary.
- 3. The students have to answer 5 full questions selecting one full question from each module.
- 4. Marks scored will be proportionally scaled down to 50 marks

7. Learning Objectives

S/L	Learning Objectives	Description
1	Understanding fundamentals of C++ Programming Constructs	Students will grasp the fundamental concepts of C++ Programming, including basic constructs.
2	Executing Simple C++ Programs	Students will learn to design and execute basic and simple C++ programs.
3	Programming-Based Learning	Through program execution-based learning, students will undergo the demonstration of C++ programming constructs working principles.
4	Proficiency in C++ Specific Constructs	Students will become proficient in understanding and applying the C++ specific constructs to improve the efficiency of C++programming logics.
5	Ethical and Professional Responsibility	Students will understand the ethical and professional responsibilities associated with C++ Programming, including respecting intellectual property rights, ensuring design reliability and security, and adhering to industry standards and best practices.
6	Understanding fundamentals of C++ Programming Constructs	Students will grasp the fundamental concepts of C++ Programming, including basic constructs.

8. Course Outcomes (COs) and Mapping with POs/ PSOs

Course Outcomes (COs)

COs	Description
M23BCS306C.1	Understand and apply the basic programming constructs.
M23BCS306C.2	Apply the structure of classes and methods in C++ programming environment.
M23BCS306C.3	Analyze the different programming constructs of C++ and its effectiveness in improving the efficiency of C++ programs.
M23BCS306C.4	Implement appropriate C++ programming constructs to solve real-world problem sample scenarios.
M23BCS306C.5	Use the concepts of input output streams for file operations

2023 Scheme -	3 rd to 4 th Sem	Competency	Based Syllabi fo	or B.E in CS & BS

CO-PO-PSO Mapping														
COs/POs	PO1	PO2	PO3	PO4	PO5	PO6	PO7	PO8	PO9	PO10	PO11	PO12	PSO1	PSO2
M23BCS306C.1	3	-	-	-	-	-	-	-	-	-	-	-	-	-
M23BCS306C.2	3	-	-	-	-	-	-	-	-	-	-	-	3	-
M23BCS306C.3	-	3	-	-	-	-	-	-	-	-	-	-	3	3
M23BCS306C.4	-	-	3	-	-	-	-	-	-	-	-	-	-	-
M23BCS306C.5	-	-	-	3	-	-	-	-	-	-	-	-	-	-
M23BCS306C	3	3	3	3	-	-	-	-	-	-	-	-	3	3

9. Assessment Plan

Continuous Internal Evaluation (CIE)

		Commacas	mernar Dyaraa				
	CO1	CO2	CO3	CO4	CO5	Total	
Module 1	10					10	
Module 2		10				10	
Module 3			10			10	
Module 4				10		10	
Module 5					10	10	
Total	10	10	10	10	10	50	
Someter End Examination (SEE)							

Semester End Examination (SEE)

				(
	CO1	CO2	CO3	CO4	CO5	Total
Module 1	20					20
Module 2		20				20
Module 3			20			20
Module 4				20		20
Module 5					20	20
Total	20	20	20	20	20	100

Conditions for SEE Paper Setting:

Each module of SEE question paper should be allocated with questions for 20% of the total SEE marks

10. Future with this Subject

- Continued Evolution and Standardization: C++ continues to evolve with regular updates and new standards. The C++20 standard introduced significant new features such as modules, co routines, concepts, and improved concurrency support. Future standards, such as C++23 and beyond, are anticipated to further enhance the language, focusing on performance, simplicity, and safety. These updates ensure that C++ remains modern and relevant.
- Educational Importance: C++ continues to be a staple in computer science education. It teaches fundamental programming concepts, including memory management and system-level programming, which are essential for understanding more complex languages and systems



3 rd SemesterEngineering Science Course (ES) DATA ANALYTICS with RM23BCS306D
--

1. Prerequisites

S/L	Proficiency	Prerequisites
1	Basic Statistics	• Understanding of fundamental statistical concepts (mean, median, mode, standard deviation).
2	Mathematics	• Proficiency in algebra and basic calculus for understanding statistical formulas and models.
3	Data Handling Concepts	• Knowledge of data types, data structures (arrays, lists, data frames), and data manipulation techniques.
4	Basic Programming Concepts	• Basic understanding of programming logic and constructs (loops, conditionals, functions).
5	R Programming Basics	• Familiarity with the R programming environment and syntax.
6	Data Visualization	• Understanding of basic data visualization principles and tools.
7	Statistical Software Usage	• Experience with any statistical software (e.g., Excel, SPSS, SAS) is beneficial but not mandatory.
8	Previous Coursework	• Completion of introductory courses in Statistics, Mathematics, or a related field.
9	Analytical Thinking	• Ability to think analytically and critically, with a focus on data interpretation and problem-solving.
10	Research Methods	• Basic knowledge of research methodologies and techniques for data collection, analysis, and interpretation.

2. Competencies

S/L	Competency	KSA Description
1	Data Manipulation in R	 Knowledge: Understanding of R data structures (vectors, lists, data frames). Knowledge of data manipulation functions (e.g., dplyr, tidyr). Skills: Proficiency in manipulating data using R. Ability to clean and transform data for data preparation in analysis.
2	Statistical Analysis in R	 Knowledge: Understanding of basic statistical concepts (mean, median, hypothesis testing). Knowledge of statistical functions in R. Skills: Performing statistical tests and analysis using R Interpreting statistical results. Attitudes: Valuing the role of statistics in data analysis and decision-making.
3	Data Visualization with R	 Knowledge: Understanding of data visualization principles. Knowledge of R visualization libraries (e.g., ggplot2). Skills: Creating effective visualizations to represent data. Customizing plots for clarity and impact. Attitudes: Appreciation for the importance of clear data visualization.
4	Programming in R	 Knowledge: Understanding of R programming syntax and structures. Knowledge of R programming functions and packages. Skills: Writing efficient R scripts for data analysis. Debugging and optimizing R code. Attitudes:

_		cheme - 5 to 4 sem competency based Synabi for B.E in CS & BS
		• Openness to continuous learning and improving programming skills in R.
5	Exploratory Data Analysis (EDA)	 Knowledge: Understanding of EDA concepts and techniques. Knowledge of EDA tools in R. Skills: Conducting exploratory analysis to discover patterns. Summarizing and interpreting exploratory findings. Attitudes: Curiosity and initiative in exploring and understanding data.
6	Regression Analysis	 Knowledge: Understanding of regression concepts and models. Knowledge of regression functions in R. Skills: Performing regression analysis using R. Interpreting regression results and diagnostics. Attitudes: Appreciation for the role of regression in predictive analysis.
7	Data Cleaning and Preprocessing	 Knowledge: Understanding of data cleaning and preprocessing techniques. Knowledge of tools for handling missing data and outliers in R. Skills: Cleaning and preprocessing data for analysis. Handling missing values and outliers effectively. Attitudes: Valuing the importance of accurate data preparation.
8	Time Series Analysis	 Knowledge: Understanding of time series concepts and methods. Knowledge of time series analysis functions in R. Skills: Performing time series analysis and forecasting using R. Interpreting time series results. Attitudes: Recognition of the significance of time series analysis in various fields.
9	Machine Learning with R	 Knowledge: Understanding of basic machine learning concepts and algorithms. Knowledge of machine learning libraries in R (e.g., caret). Skills: Applying machine learning techniques for data analysis Evaluating and tuning machine learning models. Attitudes: Openness to applying machine learning in data projects.
10	Reporting and Communication of Results	 Knowledge: Understanding of effective communication principles. Knowledge of reporting tools in R (e.g., R Markdown). Skills: Creating comprehensive reports using R. Communicating analysis results clearly and effectively. Attitudes: Appreciation for clear and concise communication of data findings.

3. Syllabus

Data Analytics with R					
SEMESTER – III					
Course Code	M23BCS306D	CIE Marks	50		
Number of Lecture Hours/Week (L: T: P: S)	(3:0:0:0)	SEE Marks	50		
Total Number of Lecture Hours	40 Hours	Total Marks	100		
Credits	03	Exam Hours	03		

Course objectives: This course will enable students to:

- Understand the fundamentals, standards of Functions and capabilities of R-Language.
- To know the Principles of Graphics and R-Base Graphics
- Learn how to Create/Design Interactive Graphics using R-libraries (APIs).
- To demonstrate Simulation in R-Language, Math functions and files processing.
- To Develop Applications and Evaluate Performance Using T-Tests

Module -1

INTRODUCTION OF R-LANGUAGE: Introduction, How to run R, R Sessions and Functions, Basic Math, Variables, Data Types, Vectors, Advanced Data Structures, Data Frames, Lists, Matrices, Arrays, Classes.

Module -2

FUNCTIONS AND STRUCTURES: R Programming Structures, Control Statements, Loops, - Looping Over Non-vector Sets, If-Else, Arithmetic and Boolean Operators, Default Values for Argument, Return Values, Functions with No Pointers in R, Recursion, Sorting and Searching.

Module -3

R-BASE GRAPHICS: Graphics, Creating Graphs, The Workhorse of R Base Graphics, the plot() Function Customizing Graphs, Saving Graphs to Files.

Module -4

T-TESTING: Probability Distributions, Normal Distribution, Binomial Distribution, Poisson Distributions, Basic Statistics, Correlation and Covariance, T-Tests, ANOVA.

Module -5

LINEAR OPTIMIZATION: Linear Models, Simple Linear Regression and Multiple Regression, Generalized Linear Models, Nonlinear Models, Splines- Decision- Random Forests.

PRACTICAL COMPONENT (Demonstration Only)

Using suitable R software /IDE, demonstrate the following programs:

- 1a. Download and install R-Programming environment and install basic packages using install. packages ()1.command in R.
- 1b. Learn all the basics of R-Programming (Datatypes, Variables Operators etc.)
- **2.** 2a. Implement R-Loops with different examples.
- ² 2b. Learn the basic of functions in R and implement with examples.
- 3a. Implement data frames in R. Write a program to join columns and rows in a data frame using c. bind () and r. bind () in R.
 - 3b. Implement different String Manipulation functions in R.
- **4.** Implement different data structures in R (Vectors, Lists, Data Frames)
- 5. Sa. Write a program to read a .csv file and analyze the data in the file in R
- 5. 5b. Create pie charts and bar charts using R
- **6.** Create a dataset of choice, and perform statistical analysis on the data using R
- 7. 7a. Write R program to find Correlation and Covariance
- 7. 7b. Write R program for Regression Modeling
- 8. 8a. Write R program to build classification model using KNN algorithm
- 8b. Write R program to build clustering model using K-means algorithm

Text Books:

1. R Cookbook, Paul Teetor, Oreilly: R Cookbook [R CKBK][Paperback]Mar, 2019]

2. R in Action, Rob Kabacoff, Manning: Data Analysis and Graphics with R Mar, 2022

Reference Books:

1. "R for Everyone", Jared P Lander, Pearson Education 2017, Latest Edition.

2. "Beginning R: An Introduction to Statistical Programming"-Larry Pace, Latest Edition.

4. Sylla	4. Syllabus Timeline					
S/L	Syllabus Timeline	Description				
1	Week 1-2: Introduction to R-Language	Competency: Understanding R-Language Fundamentals Knowledge: Basic math, variables, data types, advanced data structures (vectors, data frames, lists, matrices, arrays, classes). Skills:Running R sessions, utilizing R functions effectively.				
2	Week 3-4: Functions and Structures	Competency: Mastering Functions and Structures in R Knowledge: R programming structures, control statements, loops, arithmetic and Boolean operators, recursion. Implementing loops and control structures, writing and using functions in R.				
3	Week 5-6: R-Base Graphics	Competency: Data Visualization with R Knowledge: Principles of R base graphics, graph customization techniques. Creating and customizing graphs using the plot() function, saving graphs to files.				
4	Week 7-8: T-Testing and Statistical Analysis	Competency: Conducting Statistical Tests Knowledge: Probability distributions, basic statistics, correlation, covariance, T-tests, ANOVA. Performing and interpreting statistical tests, conducting T-tests and ANOVA in R.				
5	Week 9-10: Linear Optimization and Modeling	Competency: Implementing Linear and Nonlinear Models Knowledge: Linear and nonlinear models, simple and multiple linear regression, generalized linear models, decision trees, random forests. Building and interpreting linear and nonlinear models, implementing regression analysis.				
6	Week 11-12: Integration and Practical Applications	Competency: Applying Learned Concepts and Competencies Knowledge: Apply learned concepts and competencies to real-world scenarios, hands-on practice with programming assignments, creating and interpreting visualizations, performing comprehensive data analysis.				

S/L	TLP Strategies:	Description
1	Lecture Method	Utilize various teaching methods within the lecture format to reinforce
1	Lecture Method	competencies.
2	Video/Animation	Incorporate visual aids like videos/animations to enhance understanding of
2	VIGEO/Anniation	concepts.
3	Collaborative Learning	Encourage collaborative learning for improved competency application.
4	Higher Order Thinking	Pose HOTS questions to stimulate critical thinking related to each
4	(HOTS) Questions:	competency.
5	Problem-Based Learning	Implement PBL to enhance analytical skills and practical application of
5	(PBL)	competencies
6	Multiple Representations	Introduce topics in various representations to reinforce competencies
7	Deal World Application	Discuss practical applications to connect theoretical concepts with real-
/	Real-World Application	world competencies.
8	Elinnad Class Tashnique	Utilize a flipped class approach, providing materials before class to
8	Flipped Class Technique	facilitate deeper understanding of competencies
9	Programming	Assign programming tasks to reinforce practical skills associated with
9	Assignments	competencies.

5. Teaching-Learning Process Strategies

6. Assessment Details (both CIE and SEE)

The weightage of Continuous Internal Evaluation (CIE) is 50% and for Semester End Exam (SEE) is 50%. The minimum passing mark for the CIE is 40% of the maximum marks (20 marks out of 50). A student shall be deemed to have satisfied the academic requirements and earned the credits allotted to each subject/ course if the student secures not less than 35% (18 Marks out of 50) in the semester-end examination (SEE), and a minimum



of 40% (40 marks out of 100) in the sum total of the CIE (Continuous Internal Evaluation) and SEE (Semester End Examination) taken together.

Co	ontinuous	Internal	Evaluation:	
				7

	Components		Number	Weightage	Max. Marks	Min. Marks
	(i)	Internal Assessment-Tests (A)	2	50%	25	10
((ii)	Assignments/Quiz/Activity (B)	2	50%	25	10
	TotalMarks				50	20

FinalCIE Marks =(A) + (B)

Average internal assessment shall be the average of the 2 test marks conducted.

Semester End Examination:

Theory SEE will be conducted as per the scheduled timetable, with common question papers for the subject (duration 03 hours)

- 1. Question paper pattern will be ten questions. Each question is set for 20marks. The medium of the question paper shall be English unless otherwise it is mentioned.
- 2. There shall be 2 questions from each module, each of the two questions under a module (with a maximum of 3 sub questions), may have mix of topics under that module if necessary.
- 3. The students have to answer 5 full questions selecting one full question from each module.
- 4. Marks scored will be proportionally scaled down to 50 marks

7. Learning Objectives

S/L	Learning Objectives	Description
5/L	Learning Objectives	Description
1	Understanding Fundamentals of R- Language	Students will grasp the fundamental concepts of R, including basic math, variables, data types, and advanced data structures such as vectors, data frames, lists, matrices, arrays, and classes.
2	Mastering Functions and Structures	Students will learn to utilize R programming structures, control statements, loops, arithmetic and Boolean operators, recursion, sorting, and searching. They will also understand how to create and use functions effectively in R.
3	Proficiency in R-Base Graphics	Students will become proficient in creating and customizing graphs using R-Base Graphics, including the use of the plot() function and saving graphs to files.
4	Conducting Statistical Tests	Students will learn to perform probability distributions, basic statistics, correlation, covariance, T-Tests, and ANOVA using R, and will develop the skills to interpret these statistical results.
5	Implementing Linear and Nonlinear Models	Students will understand and apply linear models, simple and multiple linear regression, generalized linear models, nonlinear models, splines, decision trees, and random forests for data analysis and predictive modelling in R.
6	Developing Applications and Simulations	Through practical exercises, students will simulate data, apply math functions, and process files in R. They will develop applications and evaluate their performance using T-Tests, reinforcing their understanding of theoretical concepts.
7	Creating Interactive Graphics	Students will learn to design and create interactive graphics using R libraries (APIs), enhancing their ability to visually represent data dynamically and interactively.
8	Enhancing Data Analysis Skills	Through lab sessions, students will apply their knowledge to real-world data analysis problems, including data manipulation, data structures, string manipulation, reading and analyzing CSV files, and creating visualizations like pie and bar charts.
9	Building and Evaluating Models	Students will write R programs for correlation, covariance, regression modelling, and build classification and clustering models using KNN and K-means algorithms, gaining hands-on experience in model development and evaluation.
10	Collaboration and Communication Skills	Students will work collaboratively on projects, enhancing their ability to communicate effectively, share ideas, and solve problems collectively, preparing them for professional teamwork environments.
11	Ethical and Professional Responsibility	Students will understand the ethical and professional responsibilities associated with data analysis, including data privacy, intellectual property rights, and adherence to industry standards and best practices.

8. Course Outcomes (COs) and Mapping with POs/ PSOs

Course Outcomes (COs)COsDescriptionM23BCS306D.1Understand the data in different formsM23BCS306D.2Apply different techniques to Explore Data Analysis and the Data Science ProcessM23BCS306D.3Analyze feature selection algorithms & design a recommender system.M23BCS306D.4Evaluate data visualization tools and libraries and plot graphs.M23BCS306D.5Develop different charts and include mathematical expressions.

CO-PO-PSO Mapping

COs/POs	PO1	PO2	PO3	PO4	PO5	PO6	PO7	PO8	PO9	PO10	PO11	PO12	PSO1	PSO2
M23BCS306D.1	3	-	-	-	-	-	-	-	-	-	-	-	-	-
M23BCS306D.2	-	3	-	-	-	-	-	-	-	-	-	-	3	2
M23BCS306D.3	-	-	3	-	-	-	-	-	-	-	-	-	3	3
M23BCS306D.4	-	-	-	3	-	-	-	-	-	-	-	-	2	-
M23BCS306D.5	-	-	-	-	-	-	-	-	-	-	-	-	2	-
M23BCS306D	3	3	3	3	-	-	-	-	-	-	-	-	2.5	2.5
a 1														

9. Assessment Plan

		Continuo	us Internal Eval	uation (CIE)		
	CO1	CO2	CO3	CO4	CO5	Total
Module 1	10					10
Module 2		10				10
Module 3			10			10
Module 4				10		10
Module 5					10	10
Total	10	10	10	10	10	50

10.

Semeste	r End Examina	tion (SEE)

	CO1	CO2	CO3	CO4	CO5	Total
Module 1	20					20
Module 2		20				20
Module 3			20			20
Module 4				20		20
Module 5					20	20
Total	20	20	20	20	20	100

Conditions for SEE Paper Setting:

Each module of SEE question paper should be allocated with questions for 20% of the total SEE marks

10. Future with this Subject

Data Governance and Ethics With great power comes great responsibility. Data analysts access more sensitive and comprehensive datasets, so their role in data governance and ethics becomes more critical. Future data analysts must navigate the complexities of privacy laws, ethical data usage, and security. They will ensure that data is used responsibly, aligning with both legal requirements and moral standards.

3 rd Semester	Professional Course Lab (PCL)	M23BCSL307
5 Semester	DATA STRUCTURES LABORATORY	MIZSDUSL507

1. Prerequisites

S/L	Proficiency	Prerequisites
1.	Fundamental Programming Skills:	 Proficiency in at least one programming language: Often, languages like C, C++, Java, or Python are preferred. Understanding of basic programming constructs: Loops, conditionals, functions, and recursion.
2.	Introduction to Computer Science:	• Basic knowledge of computer science principles: This includes understanding of algorithms, problem-solving techniques, and the basics of computational theory.
3.	Mathematics:	 Discrete Mathematics: Concepts like sets, graphs, combinatory, logic, and proof techniques. Basic Algebra: Understanding of variables, equations, and functions.
4.	Basic Algorithm Understanding:	Sorting and searching algorithms.Basic algorithm design and analysis.
5.	Specific Topics	 Understanding of primitive data types and structures like arrays, linked lists, stacks, queues, and hash tables. Basic understanding of memory allocation and pointers (especially for languages like C and C++). Ability to implement recursive and iterative solutions.
6.	Analytical Thinking:	 Problem-solving skills: Ability to analyze problems, breaks them down into smaller parts, and devises algorithmic solutions. Logical reasoning: Ability to understand and apply logical concepts in problem-solving.
7.	Debugging techniques:	• Understanding how to find and fix errors in code.

2. Competencies

S/L	Competency	KSA Description
1.	Technical Competencies:	 Knowledge: Programming Proficiency: Expertise in a programming language such as C, C++, Java, or Python. Skill: Ability to write clean, efficient, and error-free code. Skills in organizing and prioritizing tasks effectively. Attitude: Software Tools and IDEs: Familiarity with development environments, debugging tools, and other software tools that aid in coding and testing.
2.	Analytical Competencies:	 Knowledge: Data Structures Knowledge: Understanding of fundamental data structures such as arrays, linked lists, stacks, queues, trees, graphs, hash tables, and heaps. Skill: Problem-Solving Skills: Ability to break down complex problems into smaller, manageable tasks. Analytical thinking to develop logical solutions. Attitude: Attention to Detail: Ensuring correctness in handling array indices and avoiding out-of-bound errors. Carefully displaying information to enhance user understanding.
3.	Practical Competencies:	 Knowledge: Memory Management: Knowledge of dynamic memory allocation and management, especially in languages like C and C++. Understanding of concepts like pointers and references Skill: Critical Thinking: Capability to evaluate different approaches and choose the most effective one. Ability to debug and troubleshoot issues effectively. Attitude: Project Management: Ability to plan, execute, and manage projects within deadlines.

Total Nun Credits Course o	ode of Lecture Hours/Week(L: T: P: S) mber of Lecture Hours bjectives: This course will enable st Designing, developing, implementin Working with linear data structures, applications. Understanding and applying non-line various applications. PRA Implement all the plement a menu driven Program in O Creating an array of N Integer Elen Display of array Elements with Sui Inserting an Element at a given vali Deleting an Element at a given vali Exit. pport the program with functions for rite a C program to implement the K puld include:	ng, and analyzing, dynamic me including stacks, queues, and ear data structures, such as tre CTICAL COMPONENT programs in C Programming C for the following array openents. table Headings. id Position. d Position.	l linked lists, and unders ees and graphs, and expl Language erations.	standing their	
Number of Total Num Credits Course o • <th>her of Lecture Hours/Week(L: T: P: S) mber of Lecture Hours bjectives: This course will enable st Designing, developing, implementin Working with linear data structures, applications. Understanding and applying non-line various applications. PRA Implement all the plement a menu driven Program in C Creating an array of N Integer Elen Display of array Elements with Sui Inserting an Element at a given vali Deleting an Element at a given vali Exit. pport the program with functions for rite a C program to implement the K puld include:</th> <th>(0:0:2:0) 24 Hours 01 tudents to: ag, and analyzing, dynamic me including stacks, queues, and ear data structures, such as tre CTICAL COMPONENT programs in C Programming C for the following array ope nents. table Headings. id Position. d Position. r each of the above operations</th> <th>SEE Marks Total Marks Exam Hours emory management syst l linked lists, and unders ees and graphs, and expl Language erations.</th> <th>50 100 03 tems. standing their</th>	her of Lecture Hours/Week(L: T: P: S) mber of Lecture Hours bjectives: This course will enable st Designing, developing, implementin Working with linear data structures, applications. Understanding and applying non-line various applications. PRA Implement all the plement a menu driven Program in C Creating an array of N Integer Elen Display of array Elements with Sui Inserting an Element at a given vali Deleting an Element at a given vali Exit. pport the program with functions for rite a C program to implement the K puld include:	(0:0:2:0) 24 Hours 01 tudents to: ag, and analyzing, dynamic me including stacks, queues, and ear data structures, such as tre CTICAL COMPONENT programs in C Programming C for the following array ope nents. table Headings. id Position. d Position. r each of the above operations	SEE Marks Total Marks Exam Hours emory management syst l linked lists, and unders ees and graphs, and expl Language erations.	50 100 03 tems. standing their	
Total Nun Credits Course o	mber of Lecture Hours bjectives: This course will enable st Designing, developing, implementin Working with linear data structures, applications. Understanding and applying non-line various applications. PRA Implement all the plement a menu driven Program in C Creating an array of N Integer Elen Display of array Elements with Sui Inserting an Element at a given vali Exit. pport the program with functions for rite a C program to implement the K puld include:	24 Hours 01 tudents to: ug, and analyzing, dynamic means including stacks, queues, and ear data structures, such as tree CTICAL COMPONENT programs in C Programming C for the following array openents. table Headings. id Position. r each of the above operations	Total Marks Exam Hours emory management syst l linked lists, and unders ces and graphs, and expl Language erations.	100 03 tems. standing their	
Credits Course o 1 2 1 1 1 1 2 2 3 4 4 1 1 1 1 1 1 1 1 1 1 1 1 1	bjectives: This course will enable st Designing, developing, implementin Working with linear data structures, applications. Understanding and applying non-line various applications. PRA Implement all the plement a menu driven Program in C Creating an array of N Integer Elen Display of array Elements with Sui Inserting an Element at a given vali Deleting an Element at a given vali Exit. pport the program with functions for rite a C program to implement the K puld include:	01 tudents to: Ig, and analyzing, dynamic me including stacks, queues, and ear data structures, such as tre CTICAL COMPONENT programs in C Programming C for the following array ope nents. Itable Headings. id Position. Id Position.	Exam Hours emory management syst l linked lists, and unders ees and graphs, and expl Language erations.	03 tems. standing their	
Course o	Designing, developing, implementin Working with linear data structures, applications. Understanding and applying non-line various applications. PRA Implement all the plement a menu driven Program in C Creating an array of N Integer Elen Display of array Elements with Sui Inserting an Element at a given vali Deleting an Element at a given vali Exit. pport the program with functions for rite a C program to implement the K puld include:	tudents to: ag, and analyzing, dynamic me including stacks, queues, and ear data structures, such as tre CTICAL COMPONENT programs in C Programming C for the following array open nents. table Headings. id Position. d Position. r each of the above operations	emory management syst l linked lists, and unders ees and graphs, and expl Language erations.	tems. standing their	
• I • I • I • I • I • I • I • I	Designing, developing, implementin Working with linear data structures, applications. Understanding and applying non-line various applications. PRA Implement all the plement a menu driven Program in C Creating an array of N Integer Elen Display of array Elements with Sui Inserting an Element at a given vali Deleting an Element at a given vali Exit. pport the program with functions for rite a C program to implement the K puld include:	ng, and analyzing, dynamic me including stacks, queues, and ear data structures, such as tre CTICAL COMPONENT programs in C Programming C for the following array openents. table Headings. id Position. d Position.	l linked lists, and unders ees and graphs, and expl Language erations.	standing their	
Im • <t< td=""><td>PRA Implement all the plement a menu driven Program in C Creating an array of N Integer Elen Display of array Elements with Sui Inserting an Element at a given vali Deleting an Element at a given vali Exit. pport the program with functions for rite a C program to implement the K puld include:</td><td>programs in C Programming C for the following array open nents. table Headings. id Position. d Position. r each of the above operations</td><td>erations.</td><td></td></t<>	PRA Implement all the plement a menu driven Program in C Creating an array of N Integer Elen Display of array Elements with Sui Inserting an Element at a given vali Deleting an Element at a given vali Exit. pport the program with functions for rite a C program to implement the K puld include:	programs in C Programming C for the following array open nents. table Headings. id Position. d Position. r each of the above operations	erations.		
1.	plement a menu driven Program in C Creating an array of N Integer Elen Display of array Elements with Sui Inserting an Element at a given vali Deleting an Element at a given vali Exit. pport the program with functions for rite a C program to implement the K puld include:	C for the following array open nents. table Headings. id Position. d Position. r each of the above operations	erations.		
1.	Creating an array of N Integer Elen Display of array Elements with Sui Inserting an Element at a given vali Deleting an Element at a given vali Exit. pport the program with functions for rite a C program to implement the K puld include:	nents. table Headings. id Position. id Position. r each of the above operations	5.		
2. Wri sho	rite a C program to implement the K buld include:				
3. bas ope	 Write a C program to implement the Knuth-Morris-Pratt (KMP) string matching algorithm. The program should include: A function to preprocess the pattern and create the match table. A function to search for all occurrences of the pattern in a given text using the KMP algorithm. 				
4. sho (M Ex Cro	 Create a menu-driven program in C to perform various operations on a stack of integers using an array-based implementation. The stack should have a maximum size defined as MAX. Perform the following operations. Push an Element on to Stack. Pop an Element from Stack. Demonstrate Overflow and Underflow situations on Stack. Display the status of Stack. Exit 				
Cre	plement a Program in C for co pulsupport for both parenthesized ar (odulus), ^ (Power) and alphanumer pression.	nd free parenthesized expression	ions with the operators:	: +, -, *, /, %	
5. def	 eate and implement a C program that characters using an array-based apprint fined as MAX. Perform the followin Enqueue: Add an element to the obsplayee. Remove an element from Display: Show all elements curred by the following of the following	roach. The circular queue sho og operations. queue. om the queue. ently in the queue.	ould have a predefined n	naximum size,	
	 eate a menu-driven program in C the erations should include the following Insertion of elements in front of t Deletion of elements in the list if Searching an element in the list Display the elements of the list. 	g the list.		ist (SLL). The	
7.	 eate a menu-driven program in C that Create doubly linked list of N not Delete the node of a given data if Insert a node to the left of the not 	des with integer data by addir f it is found, otherwise display de whose key value is read as	ng each node at the from y appropriate message. input.	t.	
8. De of	• Display the contents of the list.	for performing various operang integers: 6, 9, 5, 2, 8, 15, 24	-	ch Tree (BST)	

	Traversing the BST in In-order, Pre-order, and Post-order
	• Searching the BST for a given element (KEY) and displaying an appropriate message
	• Displaying the height of the binary tree
	• Exiting the program
9.	Write a program in C to perform the following tasks on a graph representing N cities:
	Create the graph using an adjacency matrix.
	• Print all the nodes reachable from a given starting node in a directed graph using either Depth First
	Search (DFS) or Breadth First Search (BFS) methods.
10.	Given a File of N employee records with a set K of Keys (4-digit) which uniquely determine the records
	in file F.
	• Assume that file F is maintained in memory by a Hash Table (HT) of M memory locations with L
	as the set of memory addresses (2-digit) of locations in HT.
	• Let the keys in K and addresses in L are Integers. Design and develop a Program in C that uses
	Hash Function H: K%L as I (remainder method), and implement hashing techniques to map a given
	key K to the address space L.
	• Resolve the collision (if any) using linear probing.
Prac	tice Questions to be implemented using C programming (Not be considered for exam)

- 1. Implement a dynamic array class that supports operations like adding an element, removing an element, and resizing the array when it's full.
- 2. Implement the binary search algorithm on a sorted array of integers.
- 3. Write a program to multiply two matrices and display the result.
- 4. Implement a stack using a linked list and perform push, pop, and display operations.
- 5. Write a program to implement a queue using a linked list with enqueue, dequeue, and display operations.
- 6. Implement a function to add two polynomials and return the result.
- 7. Implement a graph using an adjacency list and an adjacency matrix.
- 8. Write a program to perform BFS on a graph and display the traversal.
 9. Implement DFS on a graph and display the traversal.
- 10. Implement the algorithm for constructing an optimal binary search tree and calculate the cost.

4. Syllabus Timeline

S/L	Syllabus Timeline	Description
1	Week 1-2:	Program1, Program2.
2	Week 3-4:	Program3, Program4.
3	Week 5-6:	Program5, Program6.
4	Week 7-8:	Program7, Program8.
5	Week 9-10:	Program9, Program10.
6	Week 11-12:	Practice

5. Teaching-Learning Process Strategies

S/L	TLP Strategies:	Description			
1	Interactive Lectures	• Use interactive lectures to introduce new concepts. Incorporate questions and			
1	Interactive Dectares	discussions to engage students.			
2	Coding Sessions:	Demonstrate the implementation of data structures and algorithms live,			
2	County Sessions.	showing step-by-step coding and debugging.			
3	Lab Exercises	Design lab exercises that require students to implement and manipulate data			
3	Lab Exercises	structures.			
4	Coding	Assign regular coding tasks that reinforce lecture material and provide practical			
4	Assignments	experience.			
=	Crosse Decisets	Encourage students to work in groups for larger projects, fostering teamwork and			
5	Group Projects	collaborative problem-solving.			
6	Code	Practice writing clear and comprehensive documentation for all coding			
6	Documentation:	assignments and projects.			
< 1					

6. Assessment Details (both CIE and SEE) Marks distribution for Program based Practical Course for CIE

2023 Scheme - 3^{rd} to 4^{th} Sem Competency Based Syllabi for B.E in CS & BS

Sl. No.	Description	% of Marks	In Marks
1	Observation, write-up, algorithm/program/execution	80% of the maximum	80
2	Viva-Voce	20% of the maximum	20
	Total	100%	100

Marks scored by the student for 100 are scaled down to 50 marks.

SEE for practical Course (Irrespective of Experiment or program based):

1. SEE marks for practical course shall be 50 marks

Marks distribution for Ex	periment based Practical Course for Final CIE
---------------------------	---

SL. No.	Description	% of Marks	Marks
1	Write-up, Procedure	20%	20
2	Conduction and result	60%	60
3	Viva-Voce	20%	20
	Total	100%	100

2. See for practical course is evaluated for 100 marks and scored marks shall be scaled down to 50 marks.

3. Change of experiment/program is allowed only once and 20% marks allotted to the procedure/write-up part to be made zero.

4. Duration of SEE shall be 3 hours.

7. Learning Objectives

S/L	Learning Objectives	Description
1	Array Operations	 Understand and implement basic array operations: Learn to create and initialize an array of integers. Display array elements with appropriate headings. Insert an element at a specified position in the array. Delete an element from a specified position in the array.
2	String Matching with Knuth-Morris-Pratt (KMP) Algorithm	 Develop and implement string matching algorithms: Understand and implement the KMP algorithm for efficient string matching. Learn to preprocess the pattern to create the partial match table. Implement the search function to find all occurrences of the pattern in a given text.
3	Stack Operations using Array-Based Implementation	 Perform various operations on a stack using arrays: Implement push and pop operations. Check if the stack is empty or full. Display the elements of the stack.
4	Infix to Postfix Expression Conversion	 Convert infix expressions to postfix notation: Handle both parenthesized and non-parenthesized expressions. Support a variety of operators including +, -, *, /, %, and ^. Manage alphanumeric operands in expressions.
5	Circular Queue Operations using Array-Based Implementation	 Manage a circular queue with array-based implementation: Implement enqueue and dequeue operations. Check if the queue is empty or full. Display the elements in the circular queue.
6	Linked List Operations	 Perform various operations on a singly linked list: Insert elements at different positions. Delete elements from the list. Search for elements in the list. Display the elements of the singly linked list.
7	Binary Search Tree (BST) Operations	 Manage and traverse binary search trees: Create a BST and insert elements. Traverse the BST using in-order, pre-order, and post-order methods. Search for a given element in the BST and display an appropriate message. Determine and display the height of the BST.
	Dynamic Hashing	Implement dynamic hashing for efficient key-value management:

Department of Computer Science & Business System, MIT Mysore

2023 Scheme - 3rd to 4th Sem Competency Based Syllabi for B.E in CS & BS

	•	Handle insertion, deletion, and searching operations in a dynamic hash table.
	•	Learn to dynamically resize hash tables to manage growing collections and handle collisions efficiently.
8 Course Outcomes (COs) as	nd N	Conning with DOg/DSOg

8. Course Outcomes (COs) and Mapping with POs/ PSOs Course Outcomes (COs)

COs	Description
M23BCSL307.1	Describe the fundamental concepts of basic data structures.
M23BCSL307.2	Illustrate how various data structures can be applied to solve a given problem.
M23BCSL307.3	Demonstrate the use of different data structures in practical applications.
M23BCSL307.4	Assess advanced data structures concepts, such as Hashing Techniques and Optimal Binary Search Trees, in terms of their efficiency and application.
M23BCSL307.5	Develop a solution by designing and implementing the most suitable data structure for a given problem, either individually or as part of a team.

CO-PO-PSO Mapping

	<u>50 Ma</u>	pping												
COs/POs	PO1	PO2	PO3	PO4	PO5	PO6	PO7	PO8	PO9	PO10	PO11	PO12	PSO1	PSO2
M23BCSL307.1	3												3	3
M23BCSL307.2	3												3	3
M23BCSL307.3		3											3	3
M23BCSL307.4			3										3	3
M23BCSL307.5			3	3									3	3
M23BCSL307	3	3	3	3									3	3

9. Assessment Plan

Continuous Internal Evaluation (CIE)

	CO1	CO2	CO3	CO4	CO5	Total
Program 1 to 10	5	10	10	5	20	50
Total	5	10	10	5	20	50

Semester End Examination (SEE)

		Demester En	a Linumation	(DLL)		
	CO1	CO2	CO3	CO4	CO5	Total
Program 1 to 10	10	20	20	10	40	100
Total	10	20	20	10	40	100

Conditions for SEE Paper Setting:

Each module of SEE question paper should be allocated with questions for 20% of the total SEE marks

10. Future with this Subject

The future of data structures lab focuses on equipping students with:

Comprehensive Analysis: Develop a thorough understanding of the characteristics, advantages, and disadvantages of various linear (arrays, linked lists, stacks, queues) and non-linear (trees, graphs) data structures.

Practical Demonstration: Illustrate and implement the functioning of different data structures, showcasing their operations and practical applications in real-world scenarios.

Algorithm Application: Select and employ the most suitable searching (linear search, binary search) and sorting algorithms (bubble sort, selection sort, insertion sort, quicksort, mergesort, heapsort) based on specific problem requirements.

Real-World Problem Solving: Apply the appropriate data structure to design and implement solutions for real-world problems, ensuring efficiency, scalability, and maintainability.

3rd Semester

Ability Enhancement Course (AE) SOCIAL CONNECT AND RESPONSIBILITY

M23BSCK308

	Social Connect and R	esponsibility	
Course Code	M23BSCK308		
Number of Lecture Hours/Week (L: T:P:S)	(0:0:2:0)	CIEMarks	100
Total Number of Lecture Hours	24 Hours	SEEMarks	-
Credits	1	TotalMarks	100
ForCIEAssessment-Activities Report Evaluati	on by CollegeNSS Officer	/HOD/SportsDept/AnvD	
 Courseobjectives: Thiscoursewillenablestudentsto: Provide a formalplatformforstudentstod Createaresponsibleconnectionwiththese Understandthe communityingeneral inv Identifythe needs and problems of theory Developamongthemselvesasenseofsoci theirknowledgeinfindingpractical solut Develop competence required for grow mobilizing community participation to Contents: The course is mainly activity-based and beings, nature, society, and the world. The course will engage students in inte sessions, and semester-longactivitiesco In the following, a set of activities planned Part I: Plantation and adoption of a tree: Plantation of a tree that will be adopt (ONESTUDENTONETREE). They will also make a nexcerpt, eithe its usage in daily life, its appearance outcomes. PartII: Heritage tour, knowing the history an history, knowingthe city and its cra of various craft forms Objectives, Vi PartIII: The usefulness of organic farming, w implementation in the campus Obje Part IV: Knowing the practices in the surround orphoto blog presenting the current PartV: Foodwalk: City's culinary practices, foodlore, an Objectives, Visit, casestudy, Report, or 	bociety. which theywork. communityand involvethen al& civicrespon- ions to individual and com- up living and sharing of re- acquire leadership qualities d will offer activities for st practive sessions, openmic, onductedbyfacultymentors. for the course have been li- ed for four years by a grou- er as a documentary or aphe- e in folklore and literature- nd culture of the city, conn- aftsman, photo blog and do- isit, casestudy, Report, outco- ret waste management in ne- ctives, Visit, casestudy, Re- ding villages and implemen- practices–Objectives Visit	n in problem–solving. nsibility& utili munityproblems. sponsibilities&gain skills and democratic attitude udents to connect with fel reading groups, story tell sted: p of BE/B.Tech students. p of BE/B.Tech students. ptoblog, describing the pla –Objectives, Visit, casestr ecting to people around the poumentary on evolution a mes. eighboring villages, and eport, outcomes.	in s. llow human ing ant' s origin, udy, Report, hrough their and practice cumentary omes.

At the end of the course, the student will be able to:					
COs	Description				
M23BSCK308.1	Communicate and connect to the surroundings.				
M23BSCK308.2	Create a responsible connection with the society.				
M23BSCK308.3	Involve in the community in general in which they work.				

M23BSCK308.4	Notice the needs and problems of the community and involve them in problem-solving.
M23BSCK308.5	Develop among them selves a sense of social & civic responsibility & utilize their
M25D5CK500.5	knowledge in finding practical solutions to individual and community problems.
	Develop competence required for group living and sharing responsibilities & gain skills in
M23BSCK308.6	mobilizing community participation to acquire leadership qualities and democratic
	attitudes.

Activities:

The jamming session, open mic, and poetry: Platform to connect to others. Share the stories with others. Share the experience of Social Connect. Exhibit talents like playing instruments, singing, one-art play, art painting, and fine art.

Pedagogy:

The pedagogy will include interactive lectures, inspiring guest talks, field visits, social immersion, and a course project. Applying and synthesizing information from these sources to define the social problem to address and take up the solution as the course project with your group. Social immersion with NGOs/social sections will be a crucial course part.

Course topics:

The course will introduce social context and various players in the social space and present approaches to discovering and understanding social needs. Social immersion and inspiring conversations will culminate in developing an idea for problem-based intervention based on an in-depth understanding of a critical social problem.

Duration:

40 - 50 hrs engagement per semester is required for the 3rd semester of the B.E./B.Tech. Program. The students will be divided into groups. A faculty mentor will handle each group. Faculty mentors will design the activities (particularly Jamming sessions, open mic, and poetry). Faculty mentors have to design the evaluation system as per the guidelines of the scheme & syllabus.

Guideline for Assessment Process:

Continuous Internal Evaluation (CIE):

After completion of the course, the student shall prepare, with a daily diary as a reference, a comprehensive report in consultation with the mentor/s to indicate what he has observed and learned in the social connect period. The mentor should sign the Report. The Report shall be evaluated based on the following criteria and/or other relevant criteria for the completed activity. Marks allotted for the diary are out of 50. Planning and scheduling the social connect

Information/Data collected during the social connect Analysis of the information/data and report writing Considering all the above points, allotting the marks as mentioned below

Excellent	80 to 100
Good	60 to 79
Satisfactory	40 to 59
Unsatisfactoryandfail	< 39

Special

Note: NO SEE–SemesterEndExam–CompletelyPractical andactivitiesbasedevaluation

Pedagogy–Guidelines:

It may differ depending onS local resources available for the study as wellas environment and climatic differences, location, and time of execution.

Sl No	Торіс	Group size	Location	Activity execution	Reporting	Evaluation of theTopic
1.	Planation and Adoptionof a tree:	May be Individual or team	Farmers land/parks/Vill ages/ roadside/comm unity area /Collegecampu s etc	Siteselection / Properconsultation/ Continuousmonitori ng/Informationboar d	Reportshould be submittedby anindividual to theconcerned evaluation authority	Evaluationas per therubrics ofthe schemeandsyl labus byFaculty

2.	2. Heritage walks and crafts corner: May be Individual or team		Temples / monumentalpla ces / Villages/ CityAreas / Gramapanchay at/ publicassociati ons/Governme nt Schemes officers/campu setc	Siteselection / Properconsultation/ Continuousmonitori ng/Informationboar d	Report should be submitted by anindividual to the concerned evaluation authority	Evaluationas per the rubrics of the scheme and syllabus byFaculty
3.	Organic farmingand wastemanagem ent:	nd May ts/roadside/com beindividual munityarea/		Group selection /properconsultation / Continuousmonitori ng /Information board	Report should be submitted by an individual to the concerned evaluation authority	Evaluation as per the rubrics of the scheme and syllabus by Faculty
4.	Water conservation& Conseration Techniques:	conservation& May Conseration or team		Site selection/ Proper consultation/ Continuous monitoring/Informat ion board	Report should be submitted by an Individual to the concerned evaluation authority	Evaluation as Per the Rubrics of the scheme and syllabus by Faculty
5.	Food walk:Practices insociety	May be individual or team	Villages/City Areas/Grama panchayat/ public associations/Go vernmentSche mesofficers/ campusetc	Group selection /proper consultation / Continuous monitoring /Information board	Report should be submitted by an individual to the concerned evaluation authority	Evaluation as per the rubrics of the scheme and syllabus by Faculty

Plan of Action (Execution of Activities)

Sl.	Practice Session Description	
NO		
1.	Lecture session in the field to start activities	
2.	Students' Presentation on Ideas	
3.	Commencement of activity and its progress	
4.	Execution of Activity	
5.	Execution of Activity	
6.	Execution of Activity	
7.	Execution of Activity	
8.	Case study-based Assessment, Individual performance	
9.	Sector/ Teamwise study and its consolidation	
10.	Video-based seminar for10 minutes by each student at the endof these mester with a Report.	

- Each student should do activities according to the scheme and syllabus.
- At the end of the semester student performance must be evaluated by the faculty for the assigned activity progress and completion.
- Atlast consolidated Repor to fall activities from 1stto5th, compiled Report should be submitted per the instructions and scheme.

AssessmentDetails:				
Weightage	CIE-100%			
Field Visit, Plan, Discussion	10 Marks	• Implementation strategies of		
Commencement of activities and its Progress	20 Marks	the project (NSSwork).		
CaseStudy- basedAssessmentIndividualPerformance with Report	20 Marks	• The last Report should be signed by the NSS Officer, the HOD, and theprincipal.		
Sector-wisestudy & its consolidation $5*5 = 25$	25 Marks	• At last Report should be		
Video based seminar for 10 minutes by each student At the end of semester with Report.	25 Marks	evaluated by the NSS officer of the institute.		
Activities1 to 5,5*5= 25 Tota lmarks for the course in each semester	100 Marks	• Finally, the consolidated marks sheet should besent to the university and made available at the LIC visit.		
For each activity, 20 marks CIE will be evaluated for IA marks at the end of the				
semester. Report and assessment copy should be made available in the department.				
Students should present the progress of the act	Students should present the progress of the activities as per the schedule in the prescribed practical			

Students should present the progress of the activities as per the schedule in the prescribed practical session in the field.

There should be positive progress in the vertical order for society's general benefit through activities.

3rd SemesterAbility Enhancement Course (AE)DATA VISUALIZATION WITH PYTHON

M23BCS309A

1. Prerequisites

S/L	Proficiency	Prerequisites	
1.	Mathematics:	Basic Mathematics is necessary	
2.	Programming	Libraries: Familiarize yourself with libraries like Pandas (for data manipulation), NumPy (for numerical computations), C Programming	
3.	Data Manipulation	Data Visualization: Presenting data effectively using plots, charts, and graphs.	
4.	Domain Knowledge	Depending on your interests, having some knowledge in the field you want to apply Data Visualization to (e.g., finance, healthcare, marketing) can be beneficial.	
5.	Critical Thinking and Problem- Solving:	Data Visualization often involves complex problems that require critical thinking and creative solutions. Practice problem-solving skills and logical reasoning.	

2. Competencies

	Competences ZSA Description				
S/L	Competency	KSA Description			
	Understand	Knowledge: Understanding of data, Types of data.			
1.	the data	Skills: Ability to Analysis the data in Real Time.			
1.	the uata	Proficiency in utilizing data for Real time Application.			
		Attitudes: Appreciation for the importance of data in digital system.			
Visualize Knowledge: Understanding of Data Analytics and Visualize		Knowledge: Understanding of Data Analytics and Visualization.			
2.	the data	Skills: Designing a method for Visualization using Matplotlib, Plotly and Bokeh			
		Attitudes: Appreciation for the role of Data visualizationin digital systems.			
	Analyze the	Knowledge: Knowledge of 2D and 3D.			
3.	data	Skills: Analyzing the data using Plotly Tool			
		Attitudes: Valuing the importance of Real Time Data in digital system.			
	Refine and	Knowledge: Knowledge of Data Analytics using different Datasets.			
4.	improve	Skills: Applying visualization tools for real-time Datasets			
	_	Attitudes: Openness to learning the tools of visualization			

3. Syllabus

		isualization with Python		
		SEMESTER – III		
Course C	ode	M23BCS309A	CIE Marks	50
Number	of Lecture Hours/Week (L: T: P: S)	(0:0:2:0)	SEE Marks	50
Total Nu	mber of Lecture Hours	24 Hours	Total Marks	100
Credits		01	Exam Hours	03
Course o	bjectives: This course will enable stud	dents to:		
•	Demonstrate the use of IDLE or PyCh	arm IDE to create Python	Applications	
•	Using Python programming language	to develop programs for so	lving real-world p	roblems
•	Implementation of Mat plot lib for dra	wing different Plots	-	
•	Demonstrate working with Seaborn, B	okeh.		
	Working with Plotly for 3D, Time Ser			
Sl. No.	Experiments			
	List of problems for which student should develop program and execute in the Laboratory			
1	a. Write a Python program to demonstrate how to Draw a Bar Plot using Mat plot lib.			
	b. Write aPython program to demonstrate how to Draw a Scatter Plot using Mat plot lib.			g Mat plot lib.
2	a. Write a Python program to demonstrate how to Draw a Histogram Plot using Mat plot lib.			
	b. Write a Python program to demonstrate how to Draw a Pie Chart using Mat plot lib.			
3	a. WriteaPythonprogramtoillustrateLinearPlottingusingMatplotlib.			
	b. WriteaPythonprogramtoillustrateStack and subplot usingMatplotlib.			
4	WriteaPythonprogramwhichexplainsusesofcustomizingseabornplotswith Aesthetic functions.			
5	a. WriteaPythonprogramtoexplain	5		sandLegends.
	b. Write a Python program for plotting different types of plots using Bokeh.			
6	Write a Python program to draw 3D	Plots using PlotlyLibrari	es.	

Department of Computer Science & Business System, MIT Mysore

	2023 Scheme - 5 10 + Schreenhey Dased Synabilor D.L. in CS & DS
7	a. Write a Python program to draw Time Series using Plotly Libraries.
	b. Write a Python program for creating Maps using Plotly Libraries.
8	For the given dataset that contains immigration details to Canada from 1980 to 2013,
	• Create an area plot for top 6 immigrant countries from 1990 to 2013
	• Create and year-wise immigrant bar chart from India to Canada during the period of 1980 to
	2013.
	• Create a boxplot for Indian, Phillipin and China immigrants.
	• Show the total no. of immigrants from India and France countries using Area Chart and Pie chart.
	• Create a scatter Histogram for the immigrants from Fiji and Singapore in the year 2013
	https://www.kaggle.com/datasets/ammaraahmad/immigration-to-canada
9	For the given data set that contains the data of flights that were on time in January for the years
	2019 and 2020. Using the two data sets visualize the data using matplot and plotly libraries to
	depict the following:
	• Show the difference in statistics for distance for both the years using the appropriate plotting
	technique.
	• Visualize the no. of flights whose destination airport id is 11778 and 11267 using a bar plot or
	bar chart.
	• Create a Sunburst Plot for both the years depicting the difference among them.
	<u>https://www.kaggle.com/datasets/divyansh22/flight-delay-prediction</u>
10	Visualize the given Placement Data Full Class dataset that contains details about Campus
10	Recruitment using the below techniques for appropriate dimensions and differentiate between the
	two techniques:
	 Histogram and Bar Chart [For histogram let no. of bins = 10]
	 Facet Plot and Pair Plot
	 Area Chart and Pie Chart [For yes or no data]
	https://www.kaggle.com/datasets/barkhaverma/placement-data-full-class
	https://www.kaggie.com/datasets/barkhavernia/pracement-data-tuit-etass
TextB	books:
1 "Pvtł	on Data Visualization Cookbook" by Igor Milovanovic, DimitryFoures, and Giuseppe Vettigli
	active Data Visualization for the Web" by Scott Murray
	a Visualization with Python and JavaScript" by Kyran Dale
	· · · · ·
	ce Books: veigart, "Automate the Boring Stuff with Python",1stEdition, No Starch Press, 2015. (Available under
	NC-SA license at <u>https://automatetheboringstuff.com/</u>)
	a Thareja "Python Programming Using Problem Solving Approach" Oxford University Press.
3.Allen	B. Downey, "Think Python: How to Think Like a Computer Scientist", 2nd Edition, Green Tea Press,

3.Allen B. Downey, "Think Python: How to Think Like a Computer Scientist", 2nd Edition, Green Tea Press, 2015. (Available under CC-BY-NC license at http://greenteapress.com/thinkpython2/thinkpython2.pdf)

4. Syllabus Timeline

S/L	Syllabus Timeline	Description		
1	Week 1-2-3-4-5- 6-7: Bar, Line Scatter, Stack, Pie, Seaborn plot	Competency : Understand, Visualization and Analysis of Data Knowledge: Understanding of different Plots Skills: Ability to Analysis the data using different plots usingMatplotlib, Seaborn and plotly		
2	Week 8-9-10: Histogram and Pie Chart	Competency : Visualization, Analysis and Refine of Data Knowledge: Understanding of Real-Time Datasets using different plots. Skills: Applying visualization tools for real-time Datasets.		
5. Teac	. Teaching-Learning Process Strategies			
S/L	TLP Strategies:	Description		



2023 Scheme - 3rd to 4th Sem Competency Based Syllabi for B.E in CS & BS

1	Lecture Method	Utilize various teaching methods within the lecture format to reinforce competencies.
2	Video/Animation	Incorporate visual aids like videos/animations to enhance understanding concepts.
3	Collaborative Learning	Encourage collaborative learning for improved competency application.
4	Higher Order Thinking (HOTS) Questions:	Pose HOTS questions to stimulate critical thinking related to each competency.
5	Problem-Based Learning (PBL)	Implement PBL to enhance analytical skills and practical application of competencies
6	Multiple Representations	Introduce topics in various representations to reinforce competencies
7	Real-World Application	Discuss practical applications to connect theoretical concepts with real-world competencies.
8	Flipped Class Technique	Utilize a flipped class approach, providing materials before class to facilitate deeper understanding of competencies
9	Programming Assignments	Assign programming tasks to reinforce practical skills associated with competencies.

6. Assessment Details (both CIE and SEE)

Class Work:-A

CIE Split up for Laboratory based Ability Enhancement Course

SL. No.	Description	% of Marks	In Marks
1	Write-up, Conduction, result and Procedure	60%	30
2	Viva-Voce	40%	20
	Total	100%	50

The Test marks should be scaled down to 30marks (60% of the maximum Marks)

Laboratory Test: -B

CIE Split up for Test in Laboratory based Ability Enhancement Course

SL. No.	Description	% of Marks	In Marks
1	Write-up, Conduction, result and Procedure	60%	30
2	Viva-Voce	40%	20
	Total	100%	50

The Test marks should be scaled down to 20marks (40% of the maximum Marks)

Final CIE for Laboratory based Ability Enhancement Course

SL. No.	Description	% of Marks	In Marks
1	Scaled Down marks of record/journal-A	60% of the maximum	30
2	Scaled Down marks of test-B	40% of the maximum	20
	Total	100%	50

FinalCIEMarks =(A) + (B)

SEE for practical Course:

1. SEE marks for practical course shall be 50 marks

SL. No.	Description	% of Marks	Marks
1	Write-up, Procedure	20%	20
2	Conduction and result	60%	60
3	Viva-Voce	20%	20
	Total	100%	100

2. SEE for practical course is evaluated for 100 marks and scored marks shall be scaled down to 50 marks.

3. Change of experiment/program is allowed only once and 20% marks allotted to the procedure/write-up part to be made zero.

4. Duration of SEE shall be 3 hours.

7. Learning Objectives

Objectives

2023 Scheme - 3rd to 4th Sem Competency Based Syllabi for B.E in CS & BS

1	Understanding the importance of Data Visualize	To enable the students to become aware of different data Visualize tools and the need of Visualize.
2	Apply design Thinking	Students are able to utilize the tools for Visualize the Real time data.
3	Develop an effective interface	Student will be able to develop effective Visualization by using effective tools.
4	Collaboration and Communication Skills	Students will work collaboratively in teams on design projects, enhancing their ability to communicate effectively, share ideas, and solve problems collectively.

8. Course Outcomes (COs) and Mapping with POs/ PSOs

Course Outcomes (COs)

COs Description														
M23BCS309A.1 Demonstrate the use of IDLE or PyCharm IDE to create Python Applications.														
M23BCS3	09A.2	Use	Use Python programming constructs to develop programs for solving real-world problems											
M23BCS3	09A.3	.3 Use Matplotlib for drawing different Plots												
M23BCS309A.4 Demonstrate working with Seaborn, Bokeh for visualization							_							
M23BCS309A.5 Use Plotly for drawing Time Series and Maps						_								
CO-PO-PSO Mapping														
Os/POs	PO1	PO2	PO3	PO4	PO5	PO6	PO7	PO8	PO9	PO10	PO11	PO12	PSO1	1
000001 1	-					1								1

C 02 M23BCS309A.1 3 3 3 M23BCS309A.2 3 3 3 M23BCS309A.3 3 3 3 M23BCS309A.4 3 3 3 M23BCS309A.5 3 3 3 M23BCS309A 3 3 3 3 3 3

9. Assessment Plan

Continuous Internal Evaluation (CIE)

	CO1	CO2	CO3	CO4	CO5	Total
Program 1 to 12	5	10	10	5	20	50
Total	5	10	10	5	20	50

Semester End Examination (SEE)

	CO1	CO2	CO3	CO4	CO5	Total
Program 1 to 12	10	20	20	10	40	100
Total	10	20	20	10	40	100

10. Future with this Subject

- The "Data Visualization with Python" course in the Fourth semester of the B.E program lays a strong foundation for several future courses in the undergraduate program. The contributions of this subject extend across various areas, enhancing the students' understanding and skills in the field of digital systems. Here are some notable contributions:
- GoodData: GoodData is a cloud-based platform that empowers businesses to build and share interactive dashboards and reports. It goes beyond basic data visualization, offering features like data modeling, security controls, and embedded analytics.
- Infogram: Infogram is a user-friendly online tool that makes creating visually stunning infographics and reports easy. It offers a vast library of dashboard templates, icons, and design elements, even for users who need design experience.

3rd SemesterAbility Enhancement Course (AE)
PHP PROGRAMMINGM23BCS309B

1. Prerequisites

S/L	Proficiency	Prerequisites
1	HTML	PHP is primarily used for web development, so having a good grasp of HTML (HyperText Markup Language) is essential. HTML is the standard markup language for creating web pages and web applications.
2	CSS	Cascading Style Sheets (CSS) are used to style the HTML elements on a web page. Understanding CSS will help you design and layout your web pages effectively.
3	Basic Programming Concepts:	It's beneficial to have a solid understanding of basic programming concepts such as variables, data types, loops, conditional statements, functions, and arrays. These concepts are fundamental to programming in any language, including PHP.
4	HTTP and Web Servers:	Understanding how the web works, including concepts like HTTP (Hypertext Transfer Protocol) and how web servers operate, will give you a better understanding of how PHP scripts interact with web browsers and servers.
5	Database Concepts:	PHP is often used in conjunction with databases to create dynamic web applications. Familiarize yourself with concepts like database design, SQL (Structured Query Language), and basic database operations such as querying, inserting, updating, and deleting data.

2. Competencies

	Commotorion	VCA Description
S/L	Competency	KSA Description
		Knowledge:HTML, CSS, and JavaScript. Understand how PHP interacts with
	Web Development	these languages to create dynamic web pages.
1.	Basics	Skills: Ability to develop the web pages using HTML and CSS.
	Dasies	Proficiency in creating webpages and interacting with PHP
		Attitudes: Appreciation for the importance of webpages in digital system.
		Knowledge: Understand PHP syntax, language constructs, data types, variables,
2.	Syntax and Language Features	operators, control structures (such as if statements, loops, etc.), and functions.
۷.		Skills: Ability to write the script using PHP
		Attitudes: Confident in designing Script using PHP.
		Knowledge: Understand how to connect PHP to databases (such as MySQL,
	Database Integration	PostgreSQL, SQLite, etc.), perform database queries using SQL, and handle
3.		database transactions securely.
		Skills: Designing an user interface using PHP and DB.
		Attitudes: Designing of effective user interface.
		Knowledge:Learn how to write PHP scripts that run on the server to generate
4	Server-Side	dynamic content and interact with databases and other server-side resources.
4.	Scripting:	Skills: Writing dynamic webpage using PHP on Server side
		Attitudes: An interactive website using PHP.

3. Syllabus

PHP Programming									
	SEMESTER – III		I						
Course Code	M23BCS309B	CIE Marks	50						
Number of Lecture Hours/Week(L: T: P: S)	(0:0:2:0)	SEE Marks	50						
Total Number of Lecture Hours	24 Hours	Total Marks	100						
Credits	Credits 01 Exam Hours 03								
Course objectives: This course will enable stu	idents to:								
• To introduce the PHP syntax, element	ts, and control structures								
• To make use of PHP Functions and Fi	ile handling								
• To illustrate the concept of PHP array	vs and OOPs								
Sl.	Sl. Experiments								
No. List of problems for which stude	List of problems for which student should develop program and execute in the Laboratory								
1 Create a PHP page using functions for c	omparing three integers and p	print the largest number	·						

2023 Scheme - 3rd to 4th Sem Competency Based Syllabi for B.E in CS & BS

	2025 Science - 5 10 4 Sem Competency Dased Synaol for D.E m CS & DS					
2	Write a function to calculate the factorial of a number (non-negative integer). The function accept the					
	number as an argument.					
3	Create a PHP page which accepts string from user. After submission that page displays the reverse of provided string.					
4	Write a PHP script that checks whether a passed string is palindrome or not?					
-	(A palindrome is word, phrase, or sequence that reads the same backward as forward					
5	Write a PHP script that removes the whitespaces from a string.					
-	Sample string : "The quick "" brown fox' Expected Output: Thequick""brownfox					
6	Write a PHP script that finds out the sum of first n odd numbers.					
7	Create a login page having user name and password. On clicking submit, a welcome message should be					
-	displayed if the user is already registered (i.e.name is present in the database) otherwise error message					
	should be displayed.					
8	Write a PHP script that checks if a string contains another string.					
9	Create a simple 'birthday countdown' script, the script will count the number of days between current day					
	and birth day.					
10	Write a simple PHP program to check that emails are valid.					
11	Using switch case and dropdown list display a —Hello message depending on the selected in drop down list.					
12	Write a PHP program to print Fibonacci series using recursion.					
13	Write a PHP script to replace the first 'the' of the following string with 'That'.					
	Sample: 'the quick brown fox jumps over the lazy dog.'					
	Expected Result: That quick brown fox jumps over the lazy dog					
Tex	tBooks:					
1.	Programming in HTML and PHP (Coding for Scientists and Engineers, BY DEVID R BROOKS, Springer					
In	ternational Publishing AG 2017					
2.	Steven Holzner, "PHP: The Complete Reference Paperback", McGraw Hill Education (India), 2007.					
R	efernce Books:					
1.	David Sklar, Adam Trachtenberg, "PHP Cookbook: Solutions & Examples for PHP Programmers", 2014.					
2.	Programming PHP, Rasmus Lerdorf, Kevin Tatroe, Peter MacIntyre, "O'Reilly Media, Inc.", 28 Apr 2006.					
Tuitor	rials:					
P	HP TUTORIALS: [https://www.w3schools.com/php/}					
D						

PHP TUTORIALS: [https://www.tutorialspoint.com/php/index.htm]

HTML TUTORIALS: [https://www.w3schools.com/html/]

4.Syllabus structure

S/L	Syllabus structure	KS Description				
1	Setup and Introduction	Setting up the development environment (XAMPP, WAMP, or any other preferred environment)Introduction to the lab environment and tools (IDEs, text editors)Basic PHP syntax reviewSimple exercises to practice writing PHP scripts				
2	Working with Variables and Data Types	Hands-on exercises to reinforce understanding of variables and data types Manipulating variables and performing operationsWriting PHP scripts to demonstrate variable scopeExercises on type casting and conversion				
3	Control Structures and Functions	Hands-on exercises to reinforce understanding of variables and data types Manipulating variables and performing operationsWriting PHP scripts to demonstrate variable scopeExercises on type casting and conversion				
4	4 Database Integration Setting up a MySQL/MariaDB databaseWriting PHP scripts to connect to the databaseHands-on exercises on executing CRUD operations (Create, Read, Update, Delete) using PHP and MySQL/MariaDBExercises on error handling SQL injection prevention					
5	Arrays and Forms Handling	Hands-on exercises to practice working with arrays (indexed, associative, multidimensional)Writing PHP scripts to process form dataExercises on form validation and sanitization using PHPImplementing simple CRUD operations with form handling				

5. Te	eaching-Learning Pro	cess Strategies
S/L	TLP Strategies:	Description
1	Lecture Method	Utilize various teaching methods within the lecture format to reinforce competencies.
2	Video/Animation	Incorporate visual aids like videos/animations to enhance understanding of PHP concepts.
3	Collaborative Learning	Encourage collaborative learning for improved competency application.
4	Higher Order Thinking (HOTS) Questions:	Pose HOTS questions to stimulate critical thinking related to each competency.
5	Problem-Based Learning (PBL)	Implement PBL to enhance analytical skills and practical application of competencies
6	Multiple Representations	Introduce topics in various representations to reinforce competencies
7	Real-World Application	Discuss practical applications to connect theoretical concepts with real-world competencies.
8	Flipped Class Technique	Utilize a flipped class approach, providing materials before class to facilitate deeper understanding of competencies
9	Programming Assignments	Assign programming tasks to reinforce practical skills associated with competencies.

6. Assessment Details (both CIE and SEE) Class Work: -A

CIE Split up for Laboratory based Ability Enhancement Course

	SL. No.	Description	% of Marks	In Marks
	1	Write-up, Conduction, result and Procedure	60%	30
Ī	2	Viva-Voce	40%	20
Γ		Total	100%	50

The Test marks should be scaled down to 30marks (60% of the maximum Marks)

Laboratory Test: -B

CIE Split up for Test in Laboratory based Ability Enhancement Course

SL. No.	Description	% of Marks	In Marks
1	Write-up, Conduction, result and Procedure	60%	30
2	Viva-Voce	40%	20
	Total	100%	50

The Test marks should be scaled down to 20marks (40% of the maximum Marks)

Final CIE for Laboratory based Ability Enhancement Course

SL. No.	Description	% of Marks	In Marks
1	Scaled Down marks of record/journal-A	60% of the maximum	30
2	Scaled Down marks of test-B	40% of the maximum	20
	Total	100%	50

Final CIE Marks =(A) + (B)

SEE for practical Course:

1. SEE marks for practical course shall be 50 marks

SL. No.	Description	% of Marks	Marks
1	Write-up, Procedure	20%	20
2	Conduction and result	60%	60
3	Viva-Voce	20%	20
	Total	100%	100

2. SEE for practical course is evaluated for 100 marks and scored marks shall be scaled down to 50 marks.

3. Change of experiment/program is allowed only once and 20% marks allotted to the procedure/write-up part to be made zero.

4. Duration of SEE shall be 3 hours.

2023 Scheme - 3rd to 4th Sem Competency Based Syllabi for B.E in CS & BS

7. Lea	rning Objectives	
S/L	Learning Objectives	Description
1	Understanding the importance of PHP	To enable the students to become aware of different Scripting Languages tools and developing website.
2	Apply design Thinking	Students are able to utilize the tools for developing the webpage.
3	Develop an effective interface	Student will be able to develop effective webpages by using PHP.
4	Collaboration and Communication Skills	Students will work collaboratively in teams on design projects, enhancing their ability to communicate effectively, share ideas, and solve problems collectively.

8. Course Outcomes (COs) and Mapping with POs/ PSOs

Course Outcomes (COs)

COs	Description			
M23BCS309B.1	Apply basic concepts of PHP to develop web program			
M23BCS309B.2	CS309B.2 Develop programs in PHP involving control structures			
M23BCS309B.3	CS309B.3 Develop programs to handle structured data (object) and data items (array)			
M23BCS309B.4	Develop programs to access and manipulate contents of files			
M23BCS309B.5	Use super-global arrays and regular expressions to solve real world problems.			

CO-PO-PSO Mapping

COs/POs	PO1	PO2	PO3	PO4	PO5	PO6	PO7	PO8	PO9	PO10	PO11	PO12	PSO1	PSO2
M23BCS309B.1	3												3	3
M23BCS309B.2		3											3	3
M23BCS309B.3			3										3	3
M23BCS309B.4					3								3	3
M23BCS309B.5					3								3	3
M23BCS309B	3	3	3		3								3	3

9. Assessment Plan

Continuous Internal Evaluation (CIE)

	CO1	CO2	CO3	CO4	CO5	Total
Program 1 to 12	5	10	10	5	20	50
Total	5	10	10	5	20	50

Semester End Examination (SEE)

	CO1	CO2	CO3	CO4	CO5	Total
Program 1 to 12	10	20	20	10	40	100
Total	10	20	20	10	40	100

10. Future with this Subject

The "PHP Programming" course in the Third semester of the B.E program lays a strong foundation for several future courses in the undergraduate program. The contributions of this subject extend across various areas, enhancing the students' understanding and skills in the field of digital systems. Here are some notable contributions:

PHP 8.x Features and Beyond

- JIT (Just-In-Time) Compilation: PHP 8 introduced JIT, which can significantly improve performance for certain types of applications. Understanding JIT and how to optimize code for it is essential.
- New Syntax and Features: PHP 8.x brought new syntax, such as union types, attributes (annotations), named arguments, and match expressions. Future versions will continue to add features that can streamline development.

Frameworks and Tools

- Laravel: Laravel continues to be one of the most popular PHP frameworks. Its ecosystem and tools likeLaravel Vapor (for serverless applications) are important subjects.
- Symfony: Another major framework that is continually evolving. Knowing the latest updates and best practices for Symfony is crucial.
- Other Frameworks: Understanding other frameworks like CodeIgniter, Yii, and Zend Framework (Laminas) can also be beneficial.

API Development

- RESTful APIs: Building and consuming RESTful APIs is a key skill, with tools like Lumen (a microframework by Laravel) being useful.
- GraphQL: An alternative to REST, GraphQL is gaining traction. Learning how to implement GraphQL in PHP applications can be valuable.

Security

- Modern Security Practices: Emphasis on securing PHP applications, including understanding common vulnerabilities (like SQL injection, XSS, CSRF) and how to mitigate them.
- Security Tools: Familiarity with tools and libraries that aid in securing PHP applications.

Testing and Quality Assurance

- Unit Testing: Using PHPUnit to write and run unit tests to ensure code quality.
- Integration and Functional Testing: Tools like Behat for behavior-driven development (BDD).

DevOps and Continuous Integration/Continuous Deployment (CI/CD)

- CI/CD Pipelines: Setting up automated pipelines using tools like GitHub Actions, GitLab CI, or Jenkins.
- Containerization: Using Docker to containerize PHP applications for consistent development and production environments.

Performance Optimization

- Caching Strategies: Using tools like Redis or Memcached to improve application performance.
- Profiling and Monitoring: Tools like Xdebug, Blackfire, or New Relic for profiling and monitoring applications.

Modern Development Practices

• Composer: Dependency management with Composer, understanding how to create and manage packages.PSR Standards: Adhering to PHP-FIG PSR standards (like PSR-12 for coding style).

3 rd Semester	Ability Enhancement Course (AE)	MOODCEOOC
	PROJECT MANAGEMENT WITH REPORT WRITING	M23BCS309

1. Prerequisites

S/L	Proficiency	Prerequisites
1	Basic Computer Skills	 Familiarity with File Management: Ability to manage files and folders on a computer. Basic Software Skills: Comfortable using web browsers and common software applications. Typing Proficiency: Ability to type efficiently and use keyboard shortcuts.
2	Basic Understanding of Document Preparation	Word Processing: Basic knowledge of using word processors like Microsoft Word or Google Docs.Formatting Documents: Understanding of basic document formatting, such as setting margins, headings, and paragraphs.
3	Fundamental Mathematical Knowledge	Mathematical Notation: Familiarity with basic mathematical symbols and notation. Basic Algebra and Calculus: Understanding of fundamental concepts in algebra and calculus, as these are often needed for typesetting equations.
4	Introduction to Programming or Markup Languages	Basic Programming Concepts: Familiarity with basic programming or scripting concepts can be beneficial but is not mandatory. Markup Languages: Understanding of HTML, Markdown, or other markup languages can be helpful for grasping LaTeX syntax.
5	Basic Knowledge of Bibliographies and Citations	Understanding Citations : Familiarity with the purpose and format of citations and references. Bibliography Management : Basic knowledge of bibliography management tools like EndNote, Zotero, or Mendeley
6	English Proficiency	Reading and Writing : Proficiency in reading and writing English, as most of the documentation and tutorials for Overleaf and LaTeX are in English.

2. Competencies

S/L	Competency	KSA Description		
1	Document Creation and Management	 Knowledge: Understand how to create, upload, copy, and manage projects in Overleaf. Skills: Create new documents and projects from scratch or using templates. Upload existing LaTeX projects to Overleaf and copy projects for duplication. Insert and correctly position images within documents. Attitudes: Adaptability to work in different environments, including offline, and to use collaborative tools effectively. 		
2	Proficient Mathematical Typesetting Knowledge	Knowledge: Understand the syntax and commands for writing mathematical expressions in LaTeX. Skills: Apply subscripts and superscripts correctly to denote mathematical notations.Use brackets and parentheses effectively to group expressions. Attitudes: Diligence in ensuring that mathematical content is presented clearly and professionally.		
3	Effective Use of Mathematical Fonts and Symbols	 Knowledge: Understand the different mathematical fonts available in LaTeX and their applications. Skills: Apply appropriate mathematical fonts to enhance the presentation of equations and symbols. Adjust spacing in math mode to ensure mathematical expressions are well-formatted and easy to read. Attitudes: Openness to experimenting with different styles and fonts to find the most effective presentation for mathematical content. 		
4	Effective Management of References and Citations	 Knowledge: Understand the principles and methods of bibliography management using BibTeX, natbib, and biblatex. Skills: Manage bibliographic data efficiently using BibTeX, natbib, or biblatex, depending on the requirements of the project. Apply various bibliography styles to format the list of references according to specific citation guidelines. Use citation styles to insert and format in-text citations 		

		accurately within the document. Attitudes:Thoroughness in verifying and cross-checking references to ensure accuracy and completeness.
5	Multilingual Typesetting and Document Structure	 Knowledge:Understand the differences between polyglossia and babel packages for multilingual typesetting in LaTeX. Skills:Configure Overleaf documents for multilingual typesetting using polyglossia or babel along with fontspec. Apply appropriate font settings and language-specific features to accurately represent different languages. Attitudes:Precision in managing cross-references and maintaining consistency across language versions of documents.
6	Advanced Document Formatting and Presentation in LaTeX	 Knowledge: Understand the different aspects of formatting in LaTeX, including setting lengths, headers, footers, and page numbering. Understand the use of counters, footnotes, and margin notes in document formatting. Skills: Set and adjust lengths, headers, footers, and page numbering to meet specific formatting requirements. Select and apply appropriate font sizes, families, styles, and typefaces to enhance document readability and presentation. Attitudes: Creativity in selecting fonts and designing layouts to enhance the visual appeal of documents and presentations. Openness to experimenting with different formatting options and presentation tools to find the best solutions for each project.

3. Syllabus

Project Management with Report Writing SEMESTER – III			
Course Code	M23BCS309C	CIE Marks	50
Number of Lecture Hours/Week (L: T: P: S)	(1:0:0:0)	SEE Marks	50
Total Number of Lecture Hours	24 Hours	Total Marks	100
Credits	01	Exam Hours	03
Course objectives: This course will enable students to:			

Course objectives: This course will enable students to:

- Learn to create, upload, copy, and manage documents in Overleaf.
- Typeset complex math expressions, including subscripts, superscripts, fractions, binomials, and aligned equations.
- Typeset complex math expressions, including subscripts, superscripts, fractions, binomials, and aligned equations.
- Manage bibliographies using BibTeX, natbib, and biblatex.

Module -1

Creating a document in Overleaf

Uploading a project, Copying a project, Creating a project from a template, Using the Overleaf project menu, Including images in Overleaf, Exporting your work from Overleaf, Working offline in Overleaf, Using Track Changes in Overleaf, Using bibliographies in Overleaf, Sharing your work with others, Using the History feature.

Mathematics

Module -2

Mathematical expressions, Subscripts and superscripts, Brackets and Parentheses, Matrices, Fractions and Binomials, aligning equations, Operators, spacing in math mode, Integrals, sums and limits, display style in math mode, List of Greek letters and math symbols, Mathematical fonts, Using the Symbol Palette in Overleaf. Module -3

Figures and tables

Inserting Images, Tables, Positioning Images and Tables, Lists of Tables and Figures, Drawing Diagrams, Directly in LaTeX

References and Citations

Bibliography management with bibtex, Bibliography management with natbib, Bibliography management with biblatex, Bib

Module -4

Languages: Multilingual typesetting on Overleaf using polyglossia and fontspec, Multilingual typesetting on Overleaf using babel and fontspec, international language support, Quotations and quotation marks. **Document structure**

Sections and chapters, Table of contents, Cross referencing sections, equations and floats, Indices, Glossaries, Nomenclatures, Multi-file LaTeX projects, Hyperlinks. Module -5

Formatting

Lengths in LaTeX, Headers and footers, Pagenumbering, Paragraphformatting, Line breaks and blank spaces, Text alignment,Page size and margins,Single sided and double sided documents,Multiple columns, Counters, Footnotes, Margin notes Fonts Font sizes, families, and styles,Font typefaces, Supporting modern fonts with XHLaTeX Presentations Beamer, Powerdot, Posters, Commands CommandsEnvironments Field specific Theorems and proofs, Chemistryformulae, Feynmandiagrams, Molecular orbital diagramsChess notation.

Reference: <u>https://www.overleaf.com/learn(</u> details for all individual topics are available at this link)

4. Syllabus Timeline

S/L	Syllabus Timeline	Description
1	Week 1: Introduction to Overleaf and Basic Document Creation	Topics : Creating a document, uploading a project, copying a project, using the Overleaf project menu Activities : Hands-on practice with creating and managing projects
2	Week 2: Working with Text and Formatting	Topics : Text alignment, paragraph formatting, headers and footers, page numbering Activities : Formatting assignments
3	Week 3: Including Images and Tables	Topics : Inserting images, positioning images and tables, lists of tables and figures Activities : Assignments involving adding and formatting images and tables
4	Week 4: Mathematical Expressions and Symbols	Topics : Mathematical expressions, subscripts and superscripts, brackets and parentheses, matrices Activities : Math-heavy document creation
5	Week 5: Advanced Mathematical Features	Topics : Fractions, binomials, aligning equations, integrals, sums, and limits Activities : Advanced math document creation
6	Week 6: Bibliographies and Citations	Topics : Bibliography management with bibtex, natbib, biblatex; citation styles Activities : Creating documents with bibliographies
7	Week 7: Document Structure and Cross- Referencing	Topics : Sections and chapters, table of contents, cross-referencing Activities : Creating structured documents
8	Week 8: Multilingual Typesetting and Advanced Formatting	Topics : Polyglossia, babel, international language support, page size and margins Activities : Multilingual document creation
9	Week 9: Figures, Tables, and Diagrams	Topics : Drawing diagrams directly in LaTeX, lists of tables and figures Activities : Creating complex figures and tables
10	Week 10: Presentations and	Topics : Beamer presentations, theorems and proofs, chemistry formulae Activities : Creating presentations and field-specific documents



	Field-Specific Features	
11	Week 11: Working Offline and Exporting	Topics : Exporting work, working offline, using the History feature Activities : Offline work and document export exercises
12	Documents Week 12: Review and Final Project	Activities: Final project encompassing all learned features, review sessions, and peer feedback

5. Teaching-Learning Process Strategies

S/L	TLP Strategies:	Description
1	Sequential	Begin with basic concepts like creating a document, uploading a project, and
1	Learning	copying a project.
2	Step-by-Step	Gradually introduce more complex topics like mathematical expressions,
2	Tutorials	figures, tables, and bibliographies.
3	Interactive Sessions	Conduct live coding sessions where students follow along on their own
3	Interactive Sessions	Overleaf accounts.
4	Assignments	Give practical assignments requiring the use of specific Overleaf features
4	Assignments	(e.g., creating a document with a bibliography and figures)
5	Ducienta	Have students work on larger projects that incorporate multiple Overleaf and
3	Projects	LaTeX features.
6	Overleaf	Use Overleaf's comprehensive documentation as a textbook.
0	Documentation	ose overlear s comprehensive documentation as a textolook.
7	Templates	Provide students with templates to help them get started and understand the
,	Templates	structure of LaTeX documents.
8	Online Resources	Utilize online forums, tutorials, and videos for additional learning materials.
9	Group Work	Assign group projects to encourage collaboration and peer learning.
10	Project-Based	Engage in projects that require comprehensive use of LaTeX and Overleaf.
10	Learning	Engage in projects that require comprehensive use of Latex and Overleat.

6. Assessment Details (both CIE and SEE) Continuous Internal Evaluation (CIE):

	Components	Number	Weightage	Max. Marks	Min. Marks
(i)	Internal Assessment-Tests (A)	2	50%	25	10
(ii)	Assignments/Quiz/Activity (B)	2	50%	25	10
	TotalMarks (A+1	50	20		
	7				

The CIE question paper shall have MCQ set for 25 questions, each carrying one mark. Average internal assessment shall be the average of the 2 test marks conducted.

Semester End Examination:Question paper pattern will be ten questions. Each question is set for 20marks. The medium of the question paper shall be English unless otherwise it is mentioned.

- 1. There shall be 2 questions from each module, each of the two questions under a module (with a maximum of 3 sub questions), may have mix of topics under that module if necessary.
- 2. The students have to answer 5 full questions selecting one full question from each module.
- 3. Marks scored will be proportionally scaled down to 50 marks

/.	Learning Objectives	
S/L	Learning Objectives	Description
1	Understand the Overleaf Interface	Identify and navigate the main components of the Overleaf interface. Explain the functions of the Overleaf project menu.

7. Learning Objectives

2	Create and Manage Projects	Create a new project from scratch and from templates. Upload and copy existing projects into Overleaf. Share projects with collaborators and manage permissions.
3	Typeset Mathematical Expressions:	Write and format mathematical expressions and equations. Use subscripts, superscripts, brackets, and parentheses.
4	Manage Lists and Draw Diagrams:	Generate lists of tables and figures. Draw and integrate diagrams directly in LaTeX.
5	Organize and Structure Documents	Create sections, chapters, and a table of contents. Cross-reference sections, equations, and floats. Manage indices, glossaries, and nomenclatures.
6	Create Presentations	Design and create presentations using Beamer and Powerdot. Develop posters using LaTeX.

8. Course Outcomes (COs) and Mapping with POs/ PSOs

Course Outcomes (COs) COs Description Apply knowledge to create, manage, and export documents in Overleaf, including M23BCS309C.1 uploading existing projects, utilizing templates, and working offline. Analyze and construct complex mathematical content using LaTeX, including expressions, M23BCS309C.2 equations, matrices, and symbols Design lists of tables and figures, and develop diagrams directly within LaTeX to enhance M23BCS309C.3 the visual structure of documents. Evaluate and implement effective bibliography and citation management using bibtex, natbib, and biblatex. Critically apply different bibliography and citation styles to ensure M23BCS309C.4 accurate and consistent referencing in academic documents. Synthesize multilingual typesetting techniques using polyglossia, babel, and fontspec. M23BCS309C.5 Organize and structure documents with sections, chapters, cross-referencing, indices, glossaries, and hyperlinks.

CO-PO-PSO Mapping

COs/POs	PO1	PO2	PO3	PO4	PO5	PO6	PO7	PO8	PO9	PO10	PO11	PO12	PSO1	PSO2
M23BCS309C.1	3	2	2	-	3	-	-	-	2	3	2	3	3	2
M23BCS309C.2	3	3	2	3	3	-	-	-	-	2	2	3	3	3
M23BCS309C.3	3	2	3	-	3	-	-	-	2	2	3	2	3	2
M23BCS309C.4	3	3	2	3	3	-	-	-	2	2	2	3	3	3
M23BCS309C.5	3	2	3	2	3	-	-	-	2	3	3	3	3	2
M23BCS309C	3	2.4	2.4	2.6	3	-	-		2	2.6	2.4	2.8	3	2.4

9. Assessment Plan

Continuous Internal Evaluation (CIE)

	CO1	CO2	CO3	CO4	CO5	Total
Module 1	10					10
Module 2		10				10
Module 3			10			10
Module 4				10		10
Module 5					10	10
Total	10	10	10	10	10	50

Semester End Examination (SEE)

	CO1	CO2	CO3	CO4	CO5	Total		
Module 1	20					20		
Module 2		20				20		
Module 3			20			20		
Module 4				20		20		
Module 5					20	20		
Module 5					20	20		

Total	20	20	20	20	20	100

Conditions for SEE Paper Setting:

Each module of SEE question paper should be allocated with questions for 20% of the total SEE marks

10. Future with this Subject

The future of this syllabus, which focuses on Overleaf and LaTeX for creating and managing scientific documents, mathematical typesetting, and advanced document formatting, looks promising due to several key trends and developments in academia, industry, and technology. Here are some predictions and potential directions for the future:

- **Real-Time Collaboration:** The demand for real-time collaborative tools will grow, with Overleaf continuing to enhance features that support remote teamwork, making it indispensable for global research collaborations.
- **Cloud-Based Solutions:** Overleaf's cloud-based platform will align well with the trend towards cloud computing, enabling seamless access and collaboration from anywhere.
- Artificial Intelligence: AI and machine learning could be integrated into Overleaf to offer advanced features such as auto-completion of code, error detection, and suggestions for improvements in document formatting and content.
- **Enhanced Usability:** Continuous improvements in user interface and experience will make Overleaf more accessible to beginners, reducing the learning curve associated with LaTeX.
- **Interdisciplinary Applications:** The syllabus can be expanded to include more interdisciplinary applications, such as data science, engineering, social sciences, and humanities, where Overleaf and LaTeX can be used for complex document preparation.
- Professional and Corporate Use: Beyond academia, the use of LaTeX in professional reports, technical documentation, and corporate publications will increase due to its superior handling of complex formatting and typesetting.
- **Curriculum Integration:** Educational institutions may integrate this syllabus more deeply into their curricula, not just in STEM fields, but also in fields that require rigorous documentation and publication standards.
- **Online Learning and MOOCs:** The syllabus can be adapted for online courses and Massive Open Online Courses (MOOCs), making advanced document preparation skills widely accessible.
- **Community Development:** The open-source nature of LaTeX will continue to benefit from community contributions, leading to the development of new packages and features that expand its capabilities.
- **Collaborative Platforms:** Platforms like Overleaf will continue to evolve through user feedback and community contributions, enhancing their functionality and user experience.
- **Sustainable Practices:** Emphasis on sustainable practices in digital documentation can lead to more efficient and eco-friendly ways of managing and sharing documents.
- Accessibility Enhancements: Improved accessibility features will make Overleaf and LaTeX more usable for individuals with disabilities, promoting inclusivity in document preparation.



	3 rd Semester		Ability Enhancement Course (AE) DATA ANALYTICS WITH EXCEL	M23BCS309D		
1. Pr	erequisites					
S/L	Proficiency		Prerequisites			
1.	Basic Excel ski	lls	You should be comfortable with navigating Exc cells, using formulas and functions, and creating bas	e e		
2.	Understanding data types	of	Knowing the different types of data (e.g., numeric Excel handles them is essential for data analysis	cal, text, date/time) and how		
3.	Knowledge of functions	Excel	* Understanding commonly used functions like SUI VLOOKUP, INDEX/MATCH, and pivot tables analysis tasks			
4.	Data cleaning s	kills	Being able to clean and prepare data for analy missing values, duplicates, and inconsistencies, is cr			
5.	Basic stat concepts	tistical	Familiarity with basic statistical concepts like me deviation, and correlation will help you interpret and			
6.	Pivot tables		Knowing how to create and manipulate pivot tables is essential for summarizin and analyzing large datasets in Excel			
7.	Data visualizati	on	Understanding how to create effective data visualizations such as charts and graphs to communicate insights from your analysis.			
8.	Data analysis to	ools	Familiarity with Excels data analysis tools, such as analysis, and data modeling, can enhance your analy			

2. Competencies

S/L	Competency	KSA Description			
1.	Data Cleaning and Preparation	 Knowledge: Understanding Excel's tools, functions, and techniques for data cleaning Being able to clean and prepare data for analysis is crucial. This involves tasks such as removing duplicates, handling missing values, and formatting data properly Skills: The abiity to apply Excel effectively for data management, analysis, reporting, and communication, using both basic and advanced Excel features. Attitudes: Cultivating the right mindset—attention to detail, curiosity, adaptability, collaboration, and ethical practices—that enhances the effectiveness of data analysis. 			
2.	Knowledge: Excel has a wide range of built-in functions that can be use analysis, such as SUM, AVERAGE, VLOOKUP, IF statements, a Understanding how to use these functions effectively is essential				
3.	Pivot Tables	 Knowledge: Understanding Excel's tools, functions, and techniques for data analysis, visualization, and statistical analysis. Skills: The ability to apply Excel effectively for data management, analysis, reporting, and communication, using both basic and advanced Excel features. Attitudes: Pivot Tables allow you to summarize and analyze large datasets easily. Knowing how to create Pivot Tables, customize them, and interpret the results is a key skill in Excel data analytics. 			
4.	Data VisualizationKnowledge:. Excel offers various tools for data visualization, such as char graphs. Being able to create clear and informative visualizations to presen findings is important Skills: pplying statistical techniques such as ANOVA, t-tests, and chi-squar using Excel's Analysis ToolPak. Attitudes: A proactive mindset for experimenting with different Excel fun tools, and techniques to uncover insights and solve business problems.				
5.	Statistical Analysis	Knowledge : Excel also provides capabilities for basic statistical analysis, such as calculating mean, median, mode, standard deviation, and performing regression analysis. Understanding statistical concepts and how to apply them in Excel is			

		nenie - 5 to 4 Seni Competency Based Synabi for B.E in CS & BS
		valuable.
		Skills: Performing descriptive statistics using built-in Excel functions (e.g., mean,
		median, mode, standard deviation) to analyze data distributions.
		Attitudes: Continuously looking for ways to automate tasks (e.g., using Macros or
		VBA) and improving workflows to reduce manual effort.
		Knowledge: Excel allows for creating data tables and performing what-if analysis to
		explore different scenarios and understand the impact of changes in variables on
	Data Tables	outcomes
6.	and What-If	Skills: Conducting What-If Analysis using Goal Seek, Scenario Manager, and
	Analysis	Data Tables to perform predictive modeling.
		Attitudes: Ensuring data privacy, avoiding bias in analysis, and maintaining
		transparency when presenting findings.
		Knowledge: . Excel can be used for simple data mining tasks, such as finding
		patterns, trends, and relationships in data. Skills in sorting, filtering, and grouping
		data are essential for data mining in Excel
7.	Data Mining	Skills: Applying Data Validation rules to standardize data inputs (e.g., ensuring
		dates are in a consistent format or setting ranges for numerical inputs).
		Attitudes: Continuously looking for ways to automate tasks (e.g., using Macros or
		VBA) and improving workflows to reduce manual effort.
		Knowledge: Knowledge of various data visualization techniques such as histograms,
		scatter plots, box plots, and heat maps can help in presenting data in a meaningful
	Data	way.
8.	Visualization	Skills: The ability to apply Excel effectively for data management, analysis,
	Techniques	reporting, and communication, using both basic and advanced Excel features.
		Attitudes: Cultivating the right mindset—attention to detail, curiosity, adaptability,
		collaboration, and ethical practices-that enhances the effectiveness of data analysis.
		Knowledge: Being able to interpret the results of your analysis and draw meaningful
		insights from the data is a crucial competency in data analytics with Excel
9.	Data	Skills: The ability to apply Excel effectively for data management, analysis,
2.	Interpretation	reporting, and communication, using both basic and advanced Excel features.
		Attitudes: Cultivating the right mindset—attention to detail, curiosity, adaptability,
		collaboration, and ethical practices—that enhances the effectiveness of data analysis.
		Knowledge: Excel offers ways to automate repetitive tasks and increase efficiency,
10.	Automation	such as using macros and VBA programming. Understanding how to automate
		processes can save time and improve productivity in data analysis.
	and Efficiency	Skills: The ability to apply Excel effectively for data management, analysis,
	and Enterency	reporting, and communication, using both basic and advanced Excel features.
		Attitudes: Cultivating the right mindset—attention to detail, curiosity, adaptability,
		collaboration, and ethical practices—that enhances the effectiveness of data analysis.

3. Syllabus

DATA ANALYTICS WITH EXCEL					
SEMESTER – III					
e	M23BCS309E)	CIE Marks	50	
Lecture Hours/Week(L: T: P: S)	(0:0:2:0)		SEE Marks	50	
er of Lecture Hours	24 Hours		Total Marks	100	
	01		Exam Hours	03	
ectives: This course will enable stud	dents to:				
Apply analysis techniques to datase	ets in Excel				
• Learn how to use Pivot Tables and Pivot Charts to streamline your workflow in Excel					
• Understand and identify the principles of data analysis					
SI. NO Experiments					
1 Getting Started with Excel: Create a student database with following fields student usn,				usn,	
name,department,course,semester and perform the following operations					
Insertion of rows and columns,					
Drag & Fill, use of Aggregate functions					
	e Lecture Hours/Week(L: T: P: S) er of Lecture Hours ectives: This course will enable stud Apply analysis techniques to datase urn how to use Pivot Tables and Piv derstand and identify the principles come adept at using Excel functions ild presentation ready dashboards in etting Started with Excel: Crea me,department,course,semester and isertion of rows and columns,	SEMESTER – 1 e M23BCS309E Lecture Hours/Week(L: T: P: S) (0:0:2:0) er of Lecture Hours 24 Hours 01 01 ectives: This course will enable students to: Apply analysis techniques to datasets in Excel urn how to use Pivot Tables and Pivot Charts to stree derstand and identify the principles of data analysis come adept at using Excel functions and techniques idl presentation ready dashboards in Excel. Experimetting Started with Excel: Create a student ume,department,course,semester and perform the for nsertion of rows and columns,	SEMESTER – III e M23BCS309D Lecture Hours/Week(L: T: P: S) (0:0:2:0) er of Lecture Hours 24 Hours 01 01 ectives: This course will enable students to: Apply analysis techniques to datasets in Excel urn how to use Pivot Tables and Pivot Charts to streamline your wor derstand and identify the principles of data analysis come adept at using Excel functions and techniques for analysis idl presentation ready dashboards in Excel. Experiments etting Started with Excel: Create a student database with me,department,course,semester and perform the following operation sertion of rows and columns,	SEMESTER – III e M23BCS309D CIE Marks Lecture Hours/Week(L: T: P: S) (0:0:2:0) SEE Marks er of Lecture Hours 24 Hours Total Marks 01 Exam Hours ectives: This course will enable students to: Apply analysis techniques to datasets in Excel urn how to use Pivot Tables and Pivot Charts to streamline your workflow in Excel derstand and identify the principles of data analysis come adept at using Excel functions and techniques for analysis ild presentation ready dashboards in Excel. Experiments etting Started with Excel: Create a student database with following fields ame,department,course,semester and perform the following operations assertion of rows and columns,	SEMESTER – III e M23BCS309D CIE Marks 50 Lecture Hours/Week(L: T: P: S) (0:0:2:0) SEE Marks 50 er of Lecture Hours 24 Hours Total Marks 100 01 Exam Hours 03 ectives: This course will enable students to: Apply analysis techniques to datasets in Excel or arm how to use Pivot Tables and Pivot Charts to streamline your workflow in Excel derstand and identify the principles of data analysis come adept at using Excel functions and techniques for analysis Experiments idl presentation ready dashboards in Excel. Experiments Etting Started with Excel: Create a student database with following fields student ume,department,course,semester and perform the following operations and columns,

	2025 Scheme - 5 to 4 Sem Competency Based Synabi for B.E in CS & BS				
2	Working with Data : Create a student database with following fields student usn,name,department,course,semester and perform the following operations				
	Importing data, Data Entry & Manipulation, Sorting & Filtering.				
3	Working with Data: Create a student database with following fields student usn,				
	name,department,course,semester and perform the following operations Data Validation, Pivot Tables				
	& Pivot Charts				
4	Data Analysis Process: Create a student database with following fields student				
	usn,name,department,course,semester and perform the following operations				
	Conditional Formatting, What-If Analysis, Data Tables, Charts & Graphs				
5	Cleaning Data with Text Functions: Create worksheet with following fields: Empno, Ename, Basic				
	Pay(BP), Travelling Allowance(TA), Dearness Allowance(DA), House Rent Allowance(HRA),				
	Income Tax(IT), Provident Fund(PF), Net Pay(NP).use of UPPER and LOWER, TRIM function,				
	Concatenate.				
6	Cleaning Data Containing Date and Time Values: Create worksheet with following fields: Empno,				
	Ename, Basic Pay(BP), Travelling Allowance(TA), Dearness Allowance(DA), House Rent				
	Allowance(HRA), Income Tax(IT), Provident Fund(PF), Net Pay(NP).use of DATEVALUE function,				
	DATEADD and DATEDIF, TIMEVALUE functions.				
7	Conditional Formatting: Create worksheet with following fields: Empno, Ename, Basic Pay(BP),				
	Travelling Allowance(TA), Dearness Allowance(DA), House Rent Allowance(HRA), Income				
	Tax(IT), Provident Fund(PF), Net Pay(NP). formatting, parsing, and highlighting data in spreadsheets				
	during data analysis				
8	Working with Multiple Sheets: work with multiple sheets within a workbook is crucial for				
	organizing and managing data, perform complex calculations and create comprehensive reports.				
9	Create worksheet with following fields: Empno, Ename, Basic Pay(BP), Travelling Allowance(TA),				
	Dearness Allowance(DA), House Rent Allowance(HRA), Income Tax(IT), Provident Fund(PF), Net				
	Pay(NP). Use appropriate formulas to calculate the above scenario. Analyse the data using				
	appropriate chart and report the data				
10	Create worksheet on Inventory Management: Sheet should contain Product code, Product name,				
	Product type, MRP, Cost after % of discount, Date of purchase. Use appropriate formulas to calculate				
	the above scenario. Analyse the data using appropriate chart and report the data.				
11	Create worksheet on Sales analysis of Merchandise Store: data consisting of Order ID, Customer ID,				
	Gender, age, date of order, month, online platform, Category of product, size, quantity, amount,				
	shipping city and other details. Use of formula to segregate different categories and perform a				
	comparative study using pivot tables and different sort of charts.				
12	Generation of report & presentation using Autofilter¯o.				
Text Bo					
1 5 1					
	& Carey - Data Analysis with Microsoft® Excel: Updated for Office 2007®, Third Edition, © 2010				
	Cole, Cengage Learning, ISBN-13: 978-0-495-39178-4				
	uyne L. Winston - Microsoft Excel 2019: Data Analysis And Business Modeling, PHI, ISBN:				
	789389347180				
	Reference Books:				
•	I. Aryan Gupta - Data Analysis in Excel: The Best Guide. (<u>https://www.simplilearn.com/tutorials/excel-</u>				
	tutorial/data-analysis-excel)				
	2.Comprehensive & Easy Guide to Learn Advanced MS Excel: By Naveen Mishra,				
	Course outcomes (Course Skill Set):				
	At the end of the course the student will be able to:				
	• Use advanced functions and productivity tools to assist in developing worksheets.				
-	Manipulate data lists using Outline and PivotTables.				
	Consolidation to summarize and report results from multiple worksheets.				
Annly	by Magros and Autofilter to solve the given real world scenario				

• Apply Macros and Autofilter to solve the given real world scenario.

4. Syllabus Timeline

S/L	Syllabus Timeline	Competency (KSA) Developed
1	Lab 1:Getting Started with Excel	Install & Configure: Knowledge of Excel worksheet Skills: students will know the installation process Attitudes: Problem Solving, Documentation

2	Lab 2: Working with Data	Knowledge of Data Modeling, Skills: Create, Read, Update, Delete. Attitudes: Organization, Attention to Detail
3	Lab 3: Working with Data	Knowledge of Pivot table and charts Skills: gain knowledge to slove Complex Queries. Attitudes: improves Critical Thinking, Innovation
4	Lab 4: Data Analysis Process	Knowledge of what if analysis, Skills: tables, charts, Average Data. Attitudes: Analytical Thinking
5	Lab 5: Cleaning Data with Text Functions	Index Mastery: Knowledge of trim functions, Skills: Creating & Utilizing trim, Performance Comparison. Attitudes: Efficiency, Optimization
6	Lab 6: Cleaning Data Containing Date and Time Value	Data Integrity: Knowledge of Schema Design, Validation Rules, Skills: Implementing Validation, Error Handling. Attitudes: Accuracy, Best Practices
7	Lab 7: Conditional Formatting	Knowledge of conditional formatting, Skills: formatting, parsing, Data Insertion. Attitudes: Adaptability, Exploration
8	Lab 8: Working with Multiple Sheets	Knowledge of User Roles, Permissions, Skills: User Creation, Role Assignment. Attitudes: Security-Mindedness, Responsibility
9	Lab 9: Create worksheet	Knowledge of worksheet creation, Skills: various excel Operations, Attitudes: Problem Solving, Resourcefulness
10	Lab 10: Create worksheet on Inventory Management	Knowledge of EXcel Functions, Skills: Developing Functions. Attitudes: Innovation, Adaptability
11	Lab 11: Create worksheet on sales Management	Project Presentation and Review
12	Lab 12: Evaluation	Usage of MAcros

5. Teaching-Learning Process Strategies

S/L	TLP Strategies:	Description	
1	Interactive Demonstrations	Interactive Demonstrations The instructor demonstrates key Excel concepts and commands. Students follow along and can ask questions during the demonstration. This helps build a foundation of understanding and allows for immediate clarification.	
2	Hands-on Exercises	Students complete practical exercises based on the lab objectives. These exercises can range from basic operations to more complex queries and aggregation pipelines. This approach provides active learning and reinforces the concepts learned.	
3	Collaborative Learning	Encourage collaborative learning for improved competency application.	
4	Case Studies and RealWorld Examples	Case Studies and RealWorld Examples The instructor presents realworld scenarios where MongoDB is used. This helps students understand the practical applications of MongoDB and how it solves real-world problems.	
5	Project-Based Learning	Students work on a larger project that requires them to apply the learned MongoDB concepts and skills. This approach encourages deeper learning, creativity, and problem-solving.	

1. Assessment Details (both CIE and SEE)

Class Work:-A

CIE Split up for Laboratory based Ability Enhancement Course

	SL. No. Description		% of Marks	In Marks
	1 Write-up, Conduction, result and Procedure		60%	30
	2 Viva-Voce		40%	20
	Total 100% 50		50	
Th	The Test marks should be scaled down to 30marks (60% of the maximum Marks)			



Laboratory Test: -B

CIE Split up for Test in Laboratory based Ability Enhancement Course

SL. No.	Description	% of Marks	In Marks
1	Write-up, Conduction, result and Procedure	60%	30
2	Viva-Voce	40%	20
	Total	100%	50

The Test marks should be scaled down to 20marks (40% of the maximum Marks)

Final CIE for Laboratory based Ability Enhancement Course

SL. No.	Description	% of Marks	In Marks
1	Scaled Down marks of record/journal-A	60% of the maximum	30
2	Scaled Down marks of test-B	40% of the maximum	20
	Total	100%	50

FinalCIEMarks =(A) + (B)

SEE for practical Course:

1. SEE marks for practical course shall be 50 marks

SL.	Description	% of	Marks
No.		Marks	
1	Write-up, Procedure	20%	20
2	Conduction and result	60%	60
3	Viva-Voce	20%	20
	Total	100%	100

2. SEE for practical course is evaluated for 100 marks and scored marks shall be scaled down to 50 marks.

3. Change of experiment/program is allowed only once and 20% marks allotted to the procedure/write-up part to be made zero.

4. Duration of SEE shall be 3 hours.

2. Learning Objectives

S/L	Learning Objectives	Description
1	Understanding Fundamentals To Apply analysis techniques to datasets in Excel	This objective sets the stage for the course, introducing students to the core principles of Excel. It provides context for the upcoming lab programs.
2	Learn how to use Pivot Tables and Pivot Charts to streamline your workflow in Excel	This objective emphasizes the practical skills students will acquire in the initial lab programs. It prepares them for more complex tasks and data analysis in later labs.
3	Understand and identify the principles of data analysis	This objective highlights the importance of learning advanced data analysis techniques. These skills are essential for extracting valuable insights from data.
4	Become adept at using Excel functions and techniques for analysis	This objective underscores the practical aspects of working with large datasets in Microsoft Excel. Students will learn to optimize data access and maintain data quality
5	Build presentation ready dashboards in Excel	This objective aims to introduce students to the real-world applications of Microsoft excel. They will learn how to secure their data and manage access to cloud-based databases.

3. Course Outcomes (COs) and Mapping with POs/ PSOs Course Outcomes (COs)

COs	Description
M23BCS309D.1	Employing productivity tools and advanced functions to help with worksheet creation and development.
M23BCS309D.2	Utilizing outline pivot tables, and manipulating data listings.
M23BCS309D.3	Use consolidation to compile and report findings from multiple worksheets,
M23BCS309D.4	Apply macros and auto filters to solve the real-world scenario

СО-РО-Р	SO Maj	pping												
COs/POs	PO1	PO2	PO3	PO4	PO5	PO6	PO7	PO8	PO9	PO10	PO11	PO12	PSO1	PSO2
M23BCS309D.1	3	3	2	-	3	-	-	-	-	-	-	2	2	2
M23BCS309D.2	3	3	2	-	3	-	-	-	-	-	-	2	2	-
M23BCS309D.3	3	3	2	-	3	-	-	-	-	-	-	2	-	-
M23BCS309D.4	3	3	2	-	3	-	-	-	-	-	-	2	3	2
M23BCS309D	3	3	2	-	3	-	-	-	-	-	-	2	2.33	2

4. Assessment Plan

Continuous Internal Evaluation (CIE)

Continuous miter											
	CO1	CO2	CO3	CO4	CO5	Total					
Program 1 to 12	10	10	10	20		50					
Total	10	10	10	20		50					

Semester End Examination (SEE)

	CO1	CO2	CO3	CO4	CO5	Total
Program 1 to 12	20	20	20	40		100
Total	20	20	20	40		100

Conditions for SEE Paper Setting:

Each module of SEE question paper should be allocated with questions for 20% of the total SEE marks

5. Future with this Subject

There are several future topics you can consider learning based on Excel to enhance your data analytics skills. Here are a few suggestions:

- Advanced Formulas and Functions: Delve into more complex Excel formulas and functions like INDEX-MATCH, SUMIFS, and VLOOKUP to manipulate and analyze data more effectively.
- **Pivot Tables and Pivot Charts**: Mastering PivotTables and PivotCharts can help you summarize, analyze, and visualize large data sets in Excel efficiently.
- **Data Visualization Techniques**: Explore Excel's data visualization capabilities, such as creating interactive dashboards, custom charts, and graphs to effectively communicate insights from data.
- **Data Analysis Tools**: Learn how to use Excel's built-in data analysis tools like Goal Seek, Solver, and Data Tables for advanced analytics and problem-solving.
- **Data Cleaning and Data Preparation**: Focus on techniques for cleaning and preparing data in Excel, including removing duplicates, handling missing values, and transforming data for analysis.
- **Macro Programming with VBA**: If you're interested in automation, consider learning Visual Basic for Applications (VBA) to create macros and automate repetitive tasks in Excel.
- **Statistical Analysis in Excel**: Explore statistical functions and tools in Excel to perform common statistical analyses like regression, hypothesis testing, and ANOVA.
- **Integration with Other Tools**: Learn how to integrate Excel with other data analytics tools like Power Query, Power Pivot, and Power BI for more advanced data analysis tasks.



	National Service Scheme /Physical Education/Yoga	
3 rd Semester	(NCMC)	M23BNSK310
	National Service Scheme (NSS)	

National Service Scheme (NSS)									
Course Code M23BNSK310/410/509/608									
Number of Lecture Hours/Week(L:T:P:S)	0:0:2:0	CIEMarks	100						
Total Number of LectureHours		SEEMarks	-						
Credits	0	TotalMarks	100						
Activities Report Evaluation by Colleg	e NSS Officer at the end of even	ry semester (3 rd to	6 th semester)						

Course Objectives:

National Service Scheme (NSS) will enable students to:

- 1. Understand the community in general in which they work.
- 2. Identify the needs and problems of the community and involve them in problem–solving.
- 3. Develop among themselves a sense of social & civic responsibility & utilize their knowledge in finding practical solutions to individual and community problems.
- 4. Develop competence required for group-living and sharing of responsibilities & gain skills in mobilizing community participation to acquire leadership qualities and democratic attitudes.
- 5. Develop capacity to meet emergencies and natural disasters & practice national integration and social harmony in general.

General Instructions-Pedagogy:

These are sample Strategies, which teachers can use to accelerate the attainment of the various course outcomes.

- 1. Inaddition to the traditional lecture method, different types of innovative teaching methods may be adopted so that the activities will develop students' theoretical and applied social and cultural skills.
- 2. State the need for NSS activities and its present relevance in the society and provide real-life examples.
- 3. Support and guide the students for self-planned activities.
- 4. You will also be responsible for assigning home work, grading assignments and quizzes, and documenting students' progress in real activities in the field.
- 5. Encourage the students for group work to improve their creative and analytical skills.

Contents:

- 1. Organic farming, Indian Agriculture (Past, Present and Future) Connectivity for marketing.
- 2. Waste management–Public, Private and Govt organization, 5R's.
- 3. Setting of the information imparting club for women leading to contribution in social and economic issues.
- 4. Water conservation techniques–Role of different stake holders–Implementation.
- 5. Preparing an action able business proposal for enhancing the village income and approach for implementation.
- 6. Helping local schools to achieve good results and enhance their enrolmentin Higher/technical/vocational education.
- 7. Developing Sustainable Water management system for rural areas and implementation approaches.
- 8. Contribution to any national level initiative of Government of India. For eg. Digital India, Skill India, Swatch Bharat, Atmanirbhar Bharath, Make in India, Mudra scheme, Skill development programs etc.
- 9. Spreading public awareness under rural out reach programs. (Minimum 5 programs).
- 10. Social connectand responsibilities.
- 11. Plantation and adoption of plants. Know your plants.
- 12. Organize National integration and social harmony events/workshops/seminars. (Minimum 02 programs).

13. Govt.school Rejuvenation and helping them to achieve good infrastructure. NOTE:

1.Student/s in individual or in a group Should select any one activity in the beginning of each semester till end of that respective semester for successful completion as per the instructions of NSS officer with the consent of HOD of the department.

2. At the end of every semester, activity report should be submitted for evaluation.

DistributionofActivities-Semesterwisefrom3rdto6thsemester

2023 Scheme - 3^{rd} to 4^{th} Sem Competency Based Syllabi for B.E in CS & BS

Sem	Topics/ActivitiestobeCovered
3 rd Sem	1. Organic farming, Indian Agriculture (Past, Present, andFuture) Connectivity for marketing.
for 25	2. Waste management–Public, Private and Govt organization,5R's.
Marks	3. Setting of the information imparting club for women leading to contribution in social
	andeconomic issues.
	1. Water conservation techniques–Role of different stake holders–Implementation.
4 th Sem	2. Preparing an action able business proposal for enhancing the village income and approach for
for 25	implementation.
Marks	3. Helping local schools to achieve good results and enhance their enrolment in Higher/technical/
	vocational education.
	1. Developing Sustainable Water management systems for rural areas and
	implementation approaches.
	2. Contribution to any national-level initiative of the Government of India.Foreg.
5 th Sem	Digital India, Skill
for 25	3. India, Swachh Bharat, Atmanirbhar Bharath, Make In India, Mudra scheme, Skill
Marks	development programs etc.
	4. Spreading public awareness under rural out reach programs. (minimum 5
	programs).
	5. Social connect and responsibilities.
6 th Sem	1. Plantation and adoption of plants. Know your plants.
for 25	2. Organize National integration and social harmony events/workshops/seminars. (Minimum 02
Marks	programs).
	3. Govt. school Rejuvenation and helping them to achieve good infrastructure.

Course outcomes (CourseSkillSet):

COs	Description
M23BNSK310.1	Understand the importance of his/her responsibilities towards society.
M23BNSK310.2	Analyse the environmental and societal problems/issues and will be able to
	design solutions for the same.
M23BNSK310.3	Evaluate the existing system and to propose practical solutions for the same for
	sustain able development.
M23BNSK310.4	Implement government or self-driven projects effectively in the field.
M23BNSK310.5 Develop capacity to meet emergencies and natural disasters & practice national integr	
	and social harmony in general.

Pedagogy–Guidelines:

It may differ depending on local resources available for the study as well as environment and climatic differences, location, and time of execution.

Sl. No	Торіс	Group size	Location	Activity execution	Reporting	Evaluation of the Topic
1.	Organicfarming,Indian Agriculture (Past,Present, and Future) Connectivity for marketing.	May be individual or team	Farmers land/ Villages/ roadside / community area /Collegecampus etc	Site Selection / Properconsultation/ Continuous monitoring/ Informationboard	Report should be submitted by an individual to the concerned evaluation authority	Evaluation as per the rubricsof the scheme and syllabus by NSSofficer
			Villages/	Siteselection	Report	Evaluation
	Waste management-		City Areas / Grama	/ Proper	should be	as per the
	Public,Private	May be	panchayat/ public	consultation/	submitted	rubrics of
	and	individual	associations/	Continuous	by an	the scheme
2.	Govt	or	Government Schemes	monitoring/	individual	and
	Organization	team	officers	Information	to the	syllabus
	5R's.		/campus etc	board	concerned	by



			× v		evaluation	NSSofficer
					authority	
3.	Setting of the information imparting club for women leading to contribution in social And economic issues.	May be individual or team	Women empowerment groups/ Consulting NGOs&Govt Teams / Collegecampusetc	Groupselection/ proper consultation / Continuous monitoring / Information board	Report should be submitted by an individual to the concerned evaluation authority	Evaluation as per the rubrics of the scheme and syllabus by NSS officer
4.	Water conservation techniques – Role of differentstakeholders– Implementation.	May be individual or team	Villages/City Areas / Grama panchayat/ public associations/ Government Schemesofficers / campusetc	Siteselection/ Proper consultation/ Continuous monitoring/ Informationboard	Report should be submitted by an individual to the concerned evaluation authority	Evaluation as per the rubrics of the scheme and syllabus by NSS officer
5.	Preparing an actionable business proposal for enhancing the village income and approach for implementation.	May be individual or team	Villages/ City Areas / Grama panchayat/ public associations/ Government Schemesofficers /Campusetc	Groupselection/ proper consultation / Continuous monitoring / Informationboard	Report should be submitted by an individual to the concerned evaluation authority	Evaluation as per the rubrics of the scheme and syllabus by NSS officer
6.	Helping local schools to achieve good results and enhance their enrolment in Higher/ technical/ vocational education.	May be individual or team	Villages/ City Areas / Grama panchayat/ public associations/ Government Schemes officers /Campusetc	School selection/ proper consultation / Continuous monitoring / Information board	Report should be submitted by an individual to the concerned evaluation authority	Evaluation as per the rubrics of the scheme and syllabus by NSS officer
7.	Developing Sustainable Water management system for rural areas and implementation approaches.	May be individual or team	Villages/City Areas / Grama panchayat/ public associations/ Government Schemes officers /Campus etc	Site selection / proper consultation / Continuous monitoring / Information board	Report should be submitted by an individual to the concerned evaluation authority	Evaluation as per the rubrics of the scheme and syllabus by NSS officer



i					_	
8.	Contribution to any national-level initiative of the Government of India. For eg. Digital India, Skill India, Swachh Bharat, Atmanirbhar Bharath, Make in India, Mudra scheme, Skill development programs etc.	May be individual or team	Villages/City Areas / Grama panchayat/ public associations/ Government Schemes officers/ campus etc	Group selection / proper consultation / Continuous monitoring / Information board	Report should be submitted by an individual to the concerned evaluation authority	Evaluation as per the rubrics of the scheme and syllabus by NSS officer
9.	Spreading public awareness under rural outreach programs. (Minimum 5 programs). Social connect and responsibilities.	May be individual or team	Villages/City Areas / Grama panchayat/ public associations/ Government Schemes officers/ campus etc	Group selection / proper consultation / Continuous monitoring / Information board	Report should be submitted by an individual to the concerned evaluation authority	Evaluation as per the rubrics of the scheme and syllabus by NSS officer
10.	Plantation and adoption of plants. Know your plants.	May be individual or team	Villages/City Areas / Grama panchayat/ public associations/ Government Schemes officers/ campus etc	Place selection / proper consultation / Continuous monitoring / Information board	Report should be submitted by an individual to the concerned evaluation authority	Evaluation as per the rubrics of the scheme and syllabus by NSS officer
11.	Organize National integration and social harmony events /Workshops /Seminars. (Minimum 02 programs).	May be individual or team	Villages/City Areas / Grama panchayat/ public associations/ Government Schemes officers /Campus etc	Place selection / proper consultation / Continuous monitoring / Information board	Report should be submitted by an individual to the concerned evaluation authority	Evaluation as per the rubrics of the scheme and syllabus by NSS officer
12.	Govt. school Rejuvenation and helping them to achieve good infrastructure.	May be individual or team	Villages/City Areas / Grama panchayat/ public associations/ Government Schemes officers /Campus etc	Place selection / proper consultation / Continuous monitoring / Information board	Report should be submitted by an individual to the concerned evaluation authority	Evaluation as per the rubrics of the scheme and syllabus by NSS officer

Plan of Action (Execution of Activities for Each Semester)

Sl. No	PracticeSession Description
1.	Lecture session by NSS Officer
2.	Students'PresentationonTopics
3.	Presentation-1, Selection of topic, PHASE-1
4.	Commencement of activity and its progress -PHASE-2
5.	Execution of Activity
6.	Execution of Activity
7.	Execution of Activity
8.	Execution of Activity

2023 Scheme - 3rd to 4th Sem Competency Based Syllabi for B.E in CS & BS

2025 Schenie - 5 10 2	+ Sem Comp	betency Based Syllabi for B.E in CS & BS			
9. Execution of Activity					
10. Casestudy-based Assessme	Casestudy-based Assessment, Individual performance				
	Sectorwise study and its consolidation				
		each student At the end of the semester with a Report.			
• In every semester from 3 rd se the scheme and syllabus.	mester to 6 th s	semester, each student should do activities according to			
 At the end of every semester assigned activity progress and 		rmance has to be evaluated by the NSS officer for the on.			
• Atlast in 6 th semester consolid should be submitted as per th		f all activities from 3^{rd} to 6^{th} semester, compiled report			
AssessmentDetails:					
Weightage	CIE- 100%	• Implementation strategies of the project (NSS			
Presentation-1	10 Marks	work).			
Selection of topic, PHASE-1		• The last Report should be signed by theNSS			
Commencemen t of activity and its progress - PHASE-2	10 Marks	Officer, the HOD, and the principal.Atlast Report shouldbe evaluated by the NSS			
Case Study-based Assessment	10 Marks	officer of the institute.			
Individual Performance with Report		• Finally, the consolidated marks sheet should be			
Sector-wise study & its consolidation	10 Marks	sent to the university and made available at the			
Video based seminar for 10 minutes by each student Attheend of semester with Report. Activities.	10 Marks	LIC visit.			
Total marks for the course in each semester	50 Marks	-			
	hould be Sca	le down to 25 marks In each semester for CIE entry in the			
25 marks CIE entry will be entered i Report and assessment copy should be		IA marks portal at the end of each semester 3 rd to 6 th sem, ble in the department semester wise			
		es as per the schedule in the prescribed practical session in			
The reshould be positive progress in the vertical order for the benefit of society in general.					
Suggested Learning Resources: Books:					
1. NSS Course Manual, Published by NSS Cell, VTU Belagavi.					
2. Government of Karnataka, NSS cell, activities reports and manual.					
3. Government of India, NSS cell, Act	tivities reports	s and manual.			



3rd Semester

Non Credit Mandatory Course (NCMC) PHYSICAL EDUCATION (SPORTS & ATHLETICS)

PHYSICAL EDUCATION (SPORTS& ATHLETICS) SEMESTER-III				
NumberofLectureHours/Week(L:T:P:S)	(0:0:2:0)	SEEMarks		
TotalNumberofLectureHours	•	TotalMarks	100	
Credits	0	ExamHours	-	

Course Outcomes: At the end of the course, the student will be able to

M23BPEK310.1: Understand the fundamental concepts and skills of Physical Education, Health, Nutrition and Fitness.

M23BPEK310.2: Familiarization of health-related Exercises, Sports for overall growth and development.

M23BPEK310.3: Create a foundation for the professionals in Physical Education & Sports.

M23BPEK310.4: Participate in the competition at regional/state / national / international levels.

M23BPEK310.5: Create consciousness among the students on Health, Fitness and Wellness in developing and maintaining a healthy lifestyle.

Module-1	
Orientation	(5hours)
• Lifestyle	
• Fitness	
Food & Nutrition	
• Health & Wellness	
• Pre-Fitness test.	
Module-2	
GeneralFitness&ComponentsofFitness:	(15hours)
• Warmingup(FreeHandexercises)	
• Strength—Push-up/Pull-ups	
• Speed—30MtrDash	
Agility—Shuttle Run	
Flexibility—Sitand Reach	
CardiovascularEndurance—HarvardstepTest	
Module-3	
RecreationalActivities:	(10hours)
Postural deformities.	
Stressmanagement.	
Aerobics.	
TraditionalGames.	

SchemeandAssessmentforauditingthecourseand Grades:

Sl. No.	Activity	Marks
1.	Participationofstudentinallthemodules	20
2.	Quizzes—2,eachof15marks	30
3.	Finalpresentation/exhibition/Participationincompetitions/practicalonspecifictasks assigned to the students	50
	Total	100

3rd Semester

Non-Credit Mandatory Course (NCMC) YOGA

M23BYOK310

	IOGA					
V) CA - SEMEST	FR-III				
YOGA - SEMESTER-III Course Code M23BYOK310						
NumberofLectureHours/Week (L:T:P:S)	0:0:2:0	CIEMarks	100			
TotalNumberof LectureHours	0.0.2.0	SEEMarks	100			
Credits	0	TotalMarks	- 100			
	Credits 0 TotalMarks 100 EvaluationMethod:ObjectivetypeTheory/Practical/Viva-Voice Incomparing the second se					
Courseobjectives:	<i>ojectivetyperneoi</i>	y/Tuetieul/ VIVu Voice				
1. Toenablethestudenttohave goodHealth.						
2. Topracticementalhygiene.						
3. Topossessemotionalstability.						
4. Tointegratemoralvalues.						
 Toattain ahigherlevelofconsciousness. 						
TheHealthBenefitsofYoga						
Thebenefitsof variousyoga techniqueshave	e beensupposedtoii	nprove				
• bodyflexibility,	11	1				
• performance,						
• stressreduction,						
• attainmentofinnerpeace,and						
• self-realization.						
The system has been advocated as a complem	nentary treatment t	o aid the healing of seve	ralailmentssuchas			
• coronaryheart disease,	-					
• depression,						
• anxietydisorders,						
• asthma,and						
extensiverehabilitationfordisorders	sincludingmusculos	skeletalproblemsandtrau	maticbraininjury.			
Thesystemhasalso beensuggestedasbehavi						
smokingcessationandsubstanceabuse(inclu						
Ifyoupracticeyoga,you mayreceivetheseph	iysical, mental, ands	piritual benefits:				
• Physical 1. Improvedbodyflexibilityand b	alance					
2. Improvedcardiovascularendur)				
3. Improveded diversion	anee(strongerneart)				
4. Improvedabdominalstrength						
5. Enhancedoverall muscularstre	ngth					
6. Relaxationofmuscularstrains						
7. Weightcontrol						
8. Increasedenergylevels						
9. Enhancedimmunesystem						
• Mental						
1. Reliefofstressresultingfromthe		8				
2. Preventionandrelieffromstress						
3. Intellectualenhancement, leadi	ngtoimproveddecis	sion-makingskills				
Spiritual						
1. Lifewithmeaning,purpose,and	direction					
2. Innerpeaceandtranquillity						
3. Contentment						
	Yoga Syllabu					
	Semester III					
• Yoga, its origin, history and deve		-				
 Differentschoolsofyoga,Aimand 	Objectivesofyoga,i	mportanceofprayer				



- YogicpracticesforacommonmantopromotepositiveHealth
- Rulestobefollowedduringyogicpracticesbythepractitioner
- Yogaitsmisconceptions,
- Differencebetweenyogicandnon-yogicpractices
- Suryanamaskarprayeranditsmeaning, Need, importance and benefits of Suryanamaskar12 count, 2 rounds
- Asana, Need, importance of Asana. Different types of asanas. As an aits meaning by name,
- technique, precautionary measures and benefits of each as ana
- DifferenttypesofAsanas
 - a. Sitting
 - 1. Padmasana
 - 2. Vajrasana
 - b. Standing
 - 1. Vrikshana
 - 2. Trikonasana
 - c. Proneline
 - 1. Bhujangasana
 - 2. Shalabhasana
 - d. Supineline
 - 1. Utthitadvipadasana
 - 2. Ardhahalasana

AssessmentDetails(bothCIEandSEE)

- Students will be assessed with internal test by a. Multiple choice questions b. Descriptive type questions (Two internal assessmenttests with 25 marks/test)
- Finaltestshallbeconductedforwholesyllabusfor50marks.
- ContinuousInternal Evaluationshallbefor100marks(includingIAtest)

SuggestedLearningResources:

Books:

- 1. YogapraveshainKannadabyAjitkumar
- 2. Light onYogabyBKS Iyengar
- 3. TeachingMethodsforYogicpractices byDr.MLGharote&Dr.SK Ganguly
- $\label{eq:structor} 4. \ Yoga \ Instructor Course handbook published by SVYASAUniversity, Bengaluru$
- 5. YogaforChildren-stepbystep -byYamini Muthanna

Web links and Video Lectures (e-Resources):Referlinks

1. <u>https://youtu.be/KB-TYlgd1wE</u>

2. <u>https://youtu.be/aa-TG0Wg1Ls</u>

Sl. No.	Activity	Marks	
1.	Participation of student in all the modules	20	
2.	Quizzes—2,eachof15marks	30	
3.	Final presentation/exhibition/Participation in	50	
	competitions/practical on specific tasksAssigned to the students		
	Total 100		

3 rd Semester	Basic Science Course (BS)	M23BDIPM311
	Diploma Mathematics-I	

1. Prerequisites

S/L	Proficiency	Prerequisites
1.	Calculus	Knowledge of calculus, specifically Successive differentiation-problems.
2.	Basic Concepts Of Complex Numbers	Strong knowledge of Complex Numbers, to solve differential equations.
3.	Basic Mathematics	Knowledge of advanced calculus, and ordinary differential equations Familiarity with identify the dependent and independent variables
4.	BasicConcept of Vector Algebra and Vector Differentiation	Knowledge of basics, solving Mechanical engineering problems using vector calculus.
5.	Previous Coursework	Completionofintroductorycoursesfor ME Stream orarelatedfield

2. Competencies

4. C	2. Competencies				
S/L	Competency	KSADescription			
1.	Differential Calculus:	Knowledge: Introduction to of basics of Successive differentiation Skills: Total derivatives-differentiation of composite functions. Jacobians of order two-Problems Analysis of probabilistic models. Attitudes: Applications to mathematical quantities of Partial Differentiation.			
2.	Complex Numbers:	 Knowledge: Basic concept of Complex Numbers. Skills: Solving ordinary differential equations arising inengineering applications. Attitudes: Appreciation for using ordinary differential equation in Vibration of a rod/membrane. 			
3.	Vector Differentiation	 Knowledge: Understanding of basic operations on vector calculus Skills: Apply to the heat and mass transfer, oil refinery problems, environmental engineering, Attitudes: Appreciation for velocity and acceleration of moving particles, analysis of streamlines. 			
4.	Integral Calculus	 Knowledge: Understanding of basic solution of algebraic and transcendental equations: Skills: Solve mechanical engineering problems involving Integral Calculus inEngineering analysis. Attitudes: solutions to solve mechanical engineering problems involving Integral Calculus. 			
5.	Ordinary Differential Equations (ODEs):	Knowledge: Understanding of basics ordinary differential equations of first order and first degree Skills: Solving ordinary and partial differential equations arising inengineering applications, using numerical methods Attitudes: Finding approximate solutions to solve mechanical engineering problems.			

3. Syllabus

Diploma Mathematics-I SEMESTER–III					
CourseCode	M23BDIPM311	CIEMarks	50		
NumberofLectureHours/Week(L:T:P:S)	(2:0:0:0)	SEEMarks	-		
TotalNumberofLectureHours	20 Hours	TotalMarks	50		
Credits	0	Exam Hours	00		

Courseobjectives: Thiscoursewillenablestudentsto:

The mandatory learning course M23BDIPM311 viz., Additional Mathematics-I aims to provide basic concepts of complex numbers, vector algebra, differential & integral calculus, vector differentiation and methods of solving first-order differential equations.

Module -1 Differential Calculus: (8 hours)

Successive differentiation-problems. Taylor's & Maclaurin's series Expansions-problems. Partial Differentiation: Euler's theorem (without Proof)-problems on first order derivatives only. Total derivatives-differentiation of composite functions. Jacobians of ordertwo-Problems.

Module -2 Complex Numbers: (8 hours)

Definitions and properties. Modulus and amplitude of a complex number, Argand's diagram, De-Moivre's theorem (without proof), Problems. Vector Algebra: Scalar and vectors. Addition, subtraction and multiplication of vectors- Dot andCross products, problems. Scalar triple product, Problems.

Module -3 Vector Differentiation: (8 hours)

Differentiation of vector functions. Velocity and acceleration of a particle moving on a space curve. Scalar and vector point functions. Gradient, Divergence, Curl-simple problems.

Solenoidal and irrotational vector fields-Problems.

Module -4 : Integral Calculus: (8 hours)

Review of elementary integral calculus. Reduction formulae for sinx, $\cos^n x$, $\sin^n x \cos^n x$ (without proof) and evaluation of these with standard limits-problems.

Double and triple integrals-Simple problems.

Module -5 Ordinary Differential Equations (ODEs): (8 hours)

Introduction-solutions of first order and first-degree differential equations: Variable separable method, Homogeneous differential equations, linear differential equations. Exact differential equations.

Text Books:

1. Higher Engineering Mathematics, B. S. Grewal, Khanna Publishers, 43rd Edition, 2015.

2. Advanced Engineering Mathematics, E. Kreyszig John, Wiley & Sons, 10th Edition, 2015.

Reference Books:

1. Engineering Mathematics, N. P. Bali and Manish Goyal, Laxmi Publishers, 7th Edition, 2007.

2. Higher Engineering Mathematics, H. K. Das and Er. Rajnish Verma, S. Chand & Company

4. SyllabusTimeline

S/L	Syllabus Timeline	Description
1	Week 1-2: Differential Calculus:	Successive differentiation-problems. Taylor's & Maclaurin's series expansions-problems. Partial Differentiation: Euler's theorem (without Proof)-problems on first order derivatives only. Total derivatives-differentiation of composite functions. Jacobians of order two- Problems.
2	Week 3-4: Complex Numbers	Definitions and properties. Modulus and amplitude of a complex number, Argand's diagram, De-Moivre's theorem (without proof), Problems. Vector Algebra: Scalar and vectors. Addition, subtraction and multiplication of vectors- Dot and Cross products, problems. Scalar triple product, Problems.
	Week 5-6:	Differentiation of vector functions. Velocity and acceleration of a particle moving
3	Vector Differentiation:	on a space curve. Scalar and vector point functions. Gradient, Divergence, Curl- simple problems. Solenoidal and irrotational vector fields-Problems.
4	Week 7-8: Integral Calculus:	Review of elementary integral calculus. Reduction formulae for $\sin^n x$, $\cos^n x$, $\sin^n x \cos^m x$ (without proof) and evaluation of these with standard limits-problems. Double and triple integrals-Simple problems.
5	Week 9-10: Ordinary Differential Equations	Introduction-solutions of first order and first-degree differential equations: Variable separable method, Homogeneous differential equations, linear differential equations. Exact differential equations.



2023 Scheme - 3rd to 4th Sem Competency Based Syllabi for B.E in CS & BS

	Week 11-12:	Applications of the above tenics
6	Applications	Applications of the above topics

S/L	TLPStrategies:	Description
1	Lecture Method	Utilize various teaching methods within the lecture formatto reinforce
		Competencies.
2	Video/Animation	Incorporate visual aids like videos/animations to enhance Understanding
		of concepts.
3	CollaborativeLearning	Encourage collaborative learning for improved competency application.
	HigherOrderThinking	Pose HOTS questions to stimulate critical thinking related to
4	(HOTS)Questions:	each competency.
5	Problem-	Implement PBL to enhance analytical skills and practical application of
	BasedLearning(PBL)	Competencies
6	Multiple Representations	Introduce topics in various representation store in force competencies
	Real-WorldApplication	Discuss practical applications to connect theoretical concepts with real-
7		worldcompetencies.
8	FlippedClassTechnique	Utilize a flipped class approach, providing materials before class to
		Facilitate deeper understanding of competencies

4. Teaching-LearningProcessStrategies

6. Assessment Details (Only CIE)

The weightage of Continuous Internal Evaluation (CIE) is 100%. The minimum passing mark for theCIE is 40% of the maximum marks (100). A student shall be deemed to have satisfied the academic. Requirements if the student secures not less than 40% (40 Marks out of 100) in the CIE.

Continuous Internal Evaluation:

	Components	Number	Weightage	Max. Marks	Min. Marks
(i)	Internal Assessment-Tests (A)	2	50%	25	10
(ii)	Assignments/Quiz/Activity (B)	2	50%	25	10
	TotalMarks		50	20	

FinalCIEMarks =(A) + (B)

Average internal assessment shall be the average of the 2 test marks conducted.

7. LearningObjectives

S/L	Learning Objectives	Description
1	UnderstandingIntegral calculus and Vector differentiation and its Fundamentals	Students will learn the importance of Integral calculus and Vector differentiation essential for Mechanical engineering.
2	Understanding Fundamentals of ordinary Differential Equations	Students will formulate various mathematical models by using ordinary Differential Equations
3	Proficiency incomplex numbers	Students will become proficient in solving complex numbers problems.
4	Project-BasedLearning	Through hands-on projects, students will apply their knowledge ofMake use of the correlation and regression analysis to fit a suitable mathematical model for the statistical data.
5	Collaboration and Communication Skills	Students will work collaboratively in teams on design projects, enhancing their ability to communicate effectively,shareideas, and solve problems collectively.
6	Ethical and Professional Responsibility	Students will understand the ethical and professional responsibilities associated with digital design, including respecting intellectual property rights, ensuring design reliability and security, and adhering to Industry standards and best practices.

8. Course Outcomes (COs) and Mapping with POs/ PSOs



2023 Scheme - 3rd to 4th Sem Competency Based Syllabi for B.E in CS & BS

Course Outcomes	(COs)
M23BDIPM311.1	Description
M23BDIPM311.2	Use derivatives and partial derivatives to calculate the rate of change of multivariate
	functions.
M23BDIPM311.3	Apply concepts of complex numbers and vector algebra to analyse the problems arising in
	a related area.
M23BDIPM311.4	Analyse position, velocity and acceleration in two and three dimensions of vector-valued
	functions.
M23BDIPM311.5	Learn techniques of integration including the evaluation of double and triple integrals.
M23BDIPM311.6	Identify and solve first-order ordinary differential equations.

CO-PO-PSO Mapping

0-10-10		P8												
COs/POs	PO1	PO2	PO3	PO4	PO5	PO6	PO7	PO8	PO9	PO10	PO11	PO12	PSO1	PSO2
M23BDIPM311.1	3													3
M23BDIPM311.2		3											3	
M23BDIPM311.3		3											3	3
M23BDIPM311.4	3												3	
M23BDIPM311.5		3												3
M23BDIPM311.6			3											3
M23BDIPM311	3	3	3										3	3

9. Assessment Plan

Continuous Internal Evaluation (CIE)

	CO1	CO2	CO3	CO4	CO5	Total
Module 1	2	2	2	2	2	10
Module 2	2	2	2	2	2	10
Module 3	2	2	2	2	2	10
Module 4	2	2	2	2	2	10
Module 5	2	2	2	2	2	10
Total	10	10	10	10	10	50

10. Future with this Subject

The Diploma Mathematics-I course in the third semester of the B.E program lays a strong foundation for several future courses in the undergraduate program. The contributions of this subject extends across various areas, enhancing the students' understanding and skills in the field of digital systems. Here are some notable contributions:

Calculus: use of calculus quite often in our daily lives. Various fields such as engineering, medicine, biological research, economics, architecture, space science, electronics, statistics, and pharmacology all benefit from the use of calculus.

Ath G	Basic Science Course (BS)	
4 th Semester	Mathematics-IV for CSE Stream	M23BMATS401

1. Prerequisites

S/L	Proficiency	Prerequisites				
1.	Basic concepts of Statistic and Curve fitting	Understanding the relationship between one or more predictors and a response variable with the goal of defining a "best fit" model of the relationship Familiarity with fundamental knowledge of algebra course				
2.	Calculus	Knowledge of calculus, specifically integration and differentiation and an understanding of complex numbers				
3.	Basic Concepts of Linear algebra	Strong knowledge of calculus, linear algebra, complex numbers and trigonometric functio				
4.	Basic Mathematics	Knowledge of advanced calculus, linear algebra, and ordinary differential equations Familiarity with identify the dependent and independent variables				
5.	Basic Concept of Permutation and Combination	Knowledge of basics set theory, inclusion and exclusion principle (knowing different ways of counting) and calculus (knowing derivatives and integrals)				
6.	Previous Coursework	Completion of introductory courses in Basic electronics or a related field				

2. Competencies

S/L	Competency	KSA Description
1.	Statistical Methods	 Knowledge: Principle of least squares, Correlations and lines of regressions Skills: Apply correlation analysis to build more accurate and efficient models Attitudes: Appreciation for the correlation analysis to build more accurate and efficient models
2.	Fourier Series	 Knowledge: Periodic functions, Dirichlet's condition, Practical harmonic analysis Skills: Fourier series to represent periodical physical phenomena in Engineering analysis. Attitudes: Appreciation for the role of Fourier series engineering
3.	Probability Distribution	 Knowledge: Understanding of Poisson and Normal Distribution Skills: Apply probability for risk assessment in the design of structures such as bridges, dams and buildings Attitudes: Appreciation for the role of Probability distribution in risk assessment.
4.	Sampling Variables	 Knowledge: Means, Student's t distribution and Chi square distribution Skills: Apply Sampling enables the selection of right data points from within the larger data set to estimate the characteristics of the whole population. Attitudes: Appreciation for the role of Sampling in industry to check the quality of a product
5.	ANOVA Technique	Knowledge: Basic Principles of Anova, One-wayAnova and two-wayAnova Skills: Apply ANOVA is used in a business context to help manage budgets by comparing your budget to costs to help manage revenue and inventory Attitudes: Appreciation for the role of Anova in random block design
6.	Significance of means	Knowledge: Understanding the test of significance for two meansSkills: Apply distribution to test the goodness of fitAttitudes: Recognizing the significance of sampling variables and distributions

3. Syllabus

MATHEMATICS-III SEMESTER – IV							
Course Code	M23BMATS401	CIE Marks	50				
Number of Lecture Hours/Week (L: T: P: S)	(2:2:0:0)	SEE Marks	50				
Total Number of Lecture Hours	40 Hours	Total Marks	100				
Credits	03	Exam Hours	03				

Course objectives: This course will enable students to:

- Learn to use the Fourier series to represent periodical physical phenomena in engineering analysis
- To enable the students to study Fourier Transforms and concepts of infinite Fourier Sine and Cosine transforms and to learn the method of solving difference equations by the z-transform method.
- To have insight in to Statistical methods, correlation and regression analysis, fitting of curves
- To Provide the principles of statistical inferences and the basics of hypothesis testing with emphasis on some commonly encountered hypotheses.
- To Determine whether an input has a statistically significant effect on the system's response through ANOVA testing.

Module -1 Statistical Methods and Curve Fitting

Curve fitting by the method of least squares, fitting the curve of the forms y = ax + b,

 $y = ax^{b}$ and $y = ax^{2} + bx + c$, Correlation and regression- Karl Pearson's coefficient of correlation and rank correlation, problems. Regression analysis, lines of regression, problems

Module -2 Fourier Series

Introduction to infinite series, convergence and divergence. Periodic functions, Dirichlet's condition. Fourier series of periodic functions with period 2l, Practical harmonic analysis

Module -3 Probability Distribution

Review of basic probability theory. Random variables (discrete and continuous), probability mass and density functions. Mathematical expectation, mean and variance. Binomial, Poisson Exponential and Normal Distributions, (Statements only), ProblemsJoint probability distribution: Joint Probability distribution for two discrete random variables, Expectation, covariance and correlation

Module -4Statistical Inference

Sampling variables, central limit theorem and confidences limit for unknown mean. Test of Significance for means of two small samples, Students't' distribution, Chi-square distribution as a test of goodness of fit. F-Distribution.

Module -5Design of Experiments & ANOVA

Principles of experimentation in design, Analysis of completely randomized design, randomized block design. The ANOVA Technique, Basic Principle of ANOVA, One-way ANOVA, Two-way ANOVA, Latin-square Design

Text Books:

- 1. B.S.Grewal: "Higher Engineering Mathematics", Khanna publishers, 44thEd. 2018
- 2. E.Kreyszig: "Advanced Engineering Mathematics", John Wiley & Sons, 10thEd.(Reprint), 20 **ReferenceBooks**
- 1. V.Ramana: "Higher Engineering Mathematics" McGraw-HillEducation, 11th Ed.
- 2. SrimantaPal&SubodhC.Bhunia:"Engineering Mathematics"OxfordUniversityPress, 3rd Reprint, 2016.
- 3. N.PBali and Manish Goyal: "A textbook of Engineering Mathematics" Laxmi Publications, Latest edition.
- 4. C.Ray Wylie, Louis C.Barrett: "Advanced Engineering Mathematics" McGraw–Hill Book Co. Newyork, Latested.
- 5. Gupta C.B, Sing S.Rand Mukesh Kumar: "Engineering Mathematic for Semester I and II", Mc-GrawHill Education (India) Pvt. Ltd 2015.
- 6. H.K.Dass and Er.RajnishVerma: "Higher Engineering Mathematics" S.Chand Publication (2014).
- 7. James Stewart: "Calculus" Cengage publications, 7th edition, 4th Reprint 2019.

4. Syllabus Timeline

S/L	Syllabus Timeline	Description
1	Week 1-2: Statistical Methods and Curve Fitting	Correlation and regression Karl Pearson's coefficient of correlation and rank correlation Regression analysis, lines of regression Fitting the curve of the forms $y = ax + b$ Fitting the curve of the forms $y = ax^b$ Fitting the curve of the forms $y = ax^2 + bx + c$
2	Week 3-4: Fourier Series	Introduction to trigonometric polynomial, trigonometric series. Dirichlet's conditions Fourier Series of periodic functions with period2l Fourier Series of periodic functions with period 2π

		Practical harmonic analysis.
3	Week 5-6: Probability Distribution	Review of basic probability theory. Random variables Problems on Binomial Distribution Problems on Poisson Distribution Problems on Exponential Distribution Problems on Normal Distribution Joint Probability distribution for two discrete random variable
4	Week 7-8: Statistical Inference	Central limit theorem and confidences limit for unknown mean Test of Significance for means of two small samples students 't' distribution, Chi-square distribution as a test of goodness of fit F-Distribution
5	Week 9-10: Design of Experiments & ANOVA	Analysis of completely randomized design Randomized block design The ANOVA Technique, Basic Principle of ANOVA One-way ANOVA, Two-way ANOVA Latin-square Design,
6	Week 11-12: Integration and Practical Applications	Apply learned concepts and competencies to real-world scenarios. Hands-on practice with programming assignments

5. Teaching-Learning Process Strategies

S/L	TLP Strategies:	Description
1	Lecture Method	Utilize various teaching methods within the lecture format to reinforce competencies.
2	Video/Animation	Incorporate visual aids like videos/animations to enhance understanding of the concepts.
3	Collaborative Learning	Encourage collaborative learning for improved competency application.
4	Higher Order Thinking (HOTS) Questions:	Pose HOTS questions to stimulate critical thinking related to each competency.
5	Problem-Based Learning (PBL)	Implement PBL to enhance analytical skills and practical application of competencies
6	Multiple Representations	Introduce topics in various representations to reinforce competencies
7	Real-World Application	Discuss practical applications to connect theoretical concepts with real-world competencies.
8	Flipped Class Technique	Utilize a flipped class approach, providing materials before class to facilitate deeper understanding of competencies
9	Programming Assignments	Assign programming tasks to reinforce practical skills associated with competencies.

6. Assessment Details (both CIE and SEE)

The weightage of Continuous Internal Evaluation (CIE) is 50% and for Semester End Exam (SEE) is 50%. The minimum passing mark for the CIE is 40% of the maximum marks (20 marks out of 50). A student shall be deemed to have satisfied the academic requirements and earned the credits allotted to each subject/ course if the student secures not less than 35% (18 Marks out of 50)in the semester-end examination(SEE), and a minimum of 40% (40 marks out of 100) in the sum total of the CIE (Continuous Internal Evaluation) and SEE (Semester End Examination) taken together

Continuous Internal Evaluation:

	Components	Number	Weightage	Max. Marks	Min. Marks
(i)	Internal Assessment-Tests (A)	2	50%	25	10
(ii)	Assignments/Quiz/Activity (B)	2	50%	25	10
	Total Marks	50	20		

Final CIE Marks =(A) + (B)

Average internal assessment shall be the average of the 2 test marks conducted.



Semester End Examination:

Theory SEE will be conducted as per the scheduled timetable, with common question papers for the subject (duration 03 hours)

- 1. Question paper pattern will be ten questions. Each question is set for 20marks. The medium of the question paper shall be English unless otherwise it is mentioned.
- 2. There shall be 2 questions from each module, each of the two questions under a module (with a maximum of 3 sub questions), may have mix of topics under that module if necessary.
- 3. The students have to answer 5 full questions selecting one full question from each module.
- 4. Marks scored will be proportionally scaled down to 50 marks

7. Learning Objectives

S/L	Learning Objectives	Description
1	Understanding Fundamentals of Statistics	Students will formulate complete, concise, and correct mathematical proofs. Students will frame problems using multiple mathematical and statistical representations of relevant structures and relationships and solve using standard techniques
2	Proficiency in Fourier series	Students will become proficient in writing a series expansion of even and odd function and also writing the best fitting of the curve using least square method
3	Understanding Sample mean	Student will understand the statistical inference to estimate the uncertainty or sample to sample variation. It allows us to provide a probable range of values for the true values of something in the population
4	Project-Based Learning	Through hands-on projects, students will apply their knowledge of Make use of the ANOVA, or Analysis of Variance, is a test used to determine differences between research results from three or more unrelated samples or groups.
5	Collaboration and Communication Skills	Students will work collaboratively in teams on design projects, enhancing their ability to communicate effectively, share ideas, and solve problems collectively.
6	Ethical and Professional Responsibility	Students will understand the ethical and professional responsibilities associated with digital design, including respecting intellectual property rights, ensuring design reliability and security, and adhering to industry standards and best practices.

8. Course Outcomes (COs) and Mapping with POs/ PSOs

Course	Outcomes	(COs)

COs	Description
M23BMATS401.1	Apply the concepts of Statistics, Probability, Statistical inference, series and Anova to
W125DW1A15401.1	solve Engineering Problems
M23BMATS401.2	Analyze the computer Science Engineering application problems through Least squares,
W125DW1A15401.2	statistical inference and series method
M23BMATS401.3	Relate the importance of Test of Significance and ANOVA testing appearing in computer
WI25DWIA 15401.5	science engineering

CO-PO-PSO Mapping

	1	1 0												
COs/POs	PO1	PO2	PO3	PO4	PO5	PO6	PO7	PO8	PO9	PO10	PO11	PO12	PSO1	PSO2
M23BMATS401.1	3	-	-	-	-	-	-	-	-	-	-	-	3	3
M23BMATS401.2	-	3	-	-	-	-	-	-	-	-	-	-	3	3
M23bMATS401.3	3	-	-	-	-	-	-	-	-	-	-	-	3	3
M23BMATS401	3	3	-	-	-	-	-	-	-	-	-	-	3	3

9. Assessment Plan

Continuous Internal Evaluation (CIE)

			<u> </u>	
	CO1	CO2	CO3	Total
Module 1	2	5	3	10
Module 2	2	5	3	10
Module 3	2	5	3	10
Module 4	2	5	3	10
Module 5	2	5	3	10
Total	10	25	15	50

	NO 0	a Bhainnation	(~)	
	CO1	CO2	CO3	Total
Module 1	4	10	6	20
Module 2	4	10	6	20
Module 3	4	10	6	20
Module 4	4	10	6	20
Module 5	4	10	6	20
Total	20	50	30	100

Semester End Examination (SEE)

Conditions for SEE Paper Setting:

Each module of SEE question paper should be allocated with questions for 20% of the total SEE marks **10. Future with this Subject**

- The "Mathematics –III for CSE Stream" course in the third semester of the B.E program lays a strong foundation for several future courses in the undergraduate program. The contributions of this subject extend across various areas, enhancing the students' understanding and skills in the field of digital systems. Here are some notable contributions:
- Linear and Nonlinear Regression: The knowledge gained in this course, regression analysis, curve fitting is the process of specifying the model that provides the best fit to the specific curves in your dataset. Curved relationships between variables are not as straightforward to fit and interpret as linear relationships. For linear relationships, as you increase the independent variable by one unit, the mean of the dependent variable always changes by a specific amount. This relationship holds true regardless of where you are in the observation space.
- **Mathematical Finance:** Probability as a subject in and of itself has rarely been truly appreciated by mathematicians in other disciplines. This has gradually changed over the last 50 years, as occasionally brilliant mathematicians show how it can be used to solve, or to explain, and/or to give intuitive content to thorny mathematical issues. We provide some examples and then give a wild speculation as to where the field, at least in Mathematical Finance, might go in the future

4 th Semester	Professional Course (PC)	M23BCS402
4 Semester	ANALYSIS AND DESIGN OF ALGORITHMS	11250 05102

1. Prerequisites

S/L	Proficiency	Prerequisites
01	Understanding of Basic Programming	Solid understanding of basic programming concepts and data structures. This includes knowledge of variables, control structures (loops, conditionals),
	Concepts	arrays, linked lists, stacks, queues, trees, and graphs.
02	Mathematical Foundations	A strong foundation in mathematics is essential. This includes knowledge of algebra, calculus, and discrete mathematics. Understanding of topics such as functions, equations, inequalities, sequences, series, and combinatory is crucial for analyzing algorithmic complexity.
03	Programming Proficiency	Proficiency in at least one programming language is necessary. Understand concepts such as loops, recursion, functions, and basic algorithmic constructs.
04	Problem Solving Skills	Possess strong problem-solving skills. This involves the ability to analyze problems, identify patterns, and devise algorithmic solutions. Prior experience with problem-solving competitions or algorithmic challenges can be beneficial.
05	Logical Thinking	The ability to think logically and critically is crucial for understanding complex algorithms and analyzing their performance.
06	Familiarity with Algorithmic Analysis Techniques(Optional)	Prior exposure to basic algorithm analysis techniques such as time complexity, space complexity, and Big O notation would be advantageous. This knowledge provides a foundation for understanding more advanced concepts covered in the course.

2. Competencies

S/L	Competency	KSA Description
1	Foundational Algorithmic Analysis and Design	 Knowledge: Understanding the fundamentals of the analysis of algorithm efficiency and learn toconduct mathematical analysis for both non-recursive and recursive algorithms. Understanding basic algorithmic strategies and their applications to simple problemsolving scenarios. Skills: Able to evaluate algorithm performance using analysis frameworks, asymptotic notations, and efficiency classes. Attitudes: Critical and analytical attitude and adopt a thorough and detail-oriented mindset to analyze more complex scenarios.
2	Algorithmic Strategy and Problem-Solving	 Knowledge: Gain insights into solving complex problems through comprehensive, albeit computationally expensive, methods. Understanding how to reduce problem size to achieve solutions efficiently. Imparting knowledge on breaking down problems into smaller, more manageable sub problems, solving them independently, and combining their solutions. Skills: Develop skills in systematically exploring all possible solutions to find the optimal one. Ability to simplify complex problems by reducing their size. Proficiency in breaking down problems into smaller sub problems, solving them independently, and efficiently combining the results. Attitudes: Analytical thinking and adaptability, step-by-step problem-solving mentality
3	Advanced Data Structures and Algorithm Optimization	 Knowledge: Understanding of advanced data management and optimization. Learn to balance and optimize the use of computational resources. Skills: Efficient organization and manipulation of data structures to optimize algorithm performance. Ability to analyze and optimize algorithms by making strategic tradeoffs between memory usages and processing speed. Attitudes:

		Precisionandsystematic thinking forcareful data structure transformations and efficient management of hierarchical data. S trategic thinkingandoptimization skills,
		learning to balance competing resources.
4	Algorithmic Problem-Solving and Optimization	 Knowledge: Understanding the construction of optimal solutions by making locally optimal choices at each step, enabling efficient problem-solving in various domains. Skills: Proficiency in applying algorithms like Warshall's and Floyd's for graph-related problems. Ability to make locally optimal choices at each step to construct globally optimal solutions, enhancing their problem-solving skills across various domains, including graph theory and data compression. Attitudes: Problem-solving skillsand ability to optimize solutions by breaking down complex problems into smaller sub problems.
5	Advanced Problem-Solving and Algorithmic Analysis	 Knowledge: Understanding the theoretical boundaries of algorithmic efficiency and the inherent difficulty of certain types of computational problems. Skills: Critical thinking skills to understand the theoretical boundaries of computational problem-solving, as well as the ability to analyze the complexity of problems and recognize NP-Complete scenarios. Acquire problem-solving skills such as systematic exploration and decision-making. Attitudes: Perseverance and adaptability, to tackle challenging problems through iterative exploration, strategic optimization.

3. Syllabus

Analysis & Design of Algorithms SEMESTER – IV									
Course Code M23BCS402 CIE Marks 50									
Number of Lecture Hours/Week(L: T: P: S)	(2:2:0:0)	SEE Marks	50						
Total Number of Lecture Hours40 HoursTotal Marks100									
Credits	03								

Course objectives: This course will enable students to:

1. To learn and apply methods for analyzing algorithms and evaluating their performance.

2. To demonstrate the efficiency of algorithms using various asymptotic notations.

3. To employ a range of algorithm design techniques, including brute force, greedy algorithms, divide-andconquer, decrease-and-conquer, transform-and-conquer, dynamic programming, backtracking, and branchand-bound to solve complex problems.

4. To gain a solid understanding of P and NP complexity classes and their implications in algorithm design.

Module -1

INTRODUCTION: What is an Algorithm?, Fundamentals of Algorithmic Problem Solving.

FUNDAMENTALS OF THE ANALYSIS OF ALGORITHM EFFICIENCY: Analysis Framework,

Asymptotic Notations and Basic Efficiency Classes, Mathematical Analysis of Non recursive Algorithms, Mathematical Analysis of Recursive Algorithms.

BRUTE FORCE APPROACHES: Selection Sort and Bubble Sort, Sequential Search and Brute Force String Matching.

Chapter 1 (Sections 1.1,1.2), Chapter 2(Sections 2.1,2.2,2.3,2.4), Chapter 3(Section 3.1,3.2)

Module -2

BRUTE FORCE APPROACHES (contd..): Exhaustive Search (Travelling Salesman problem and Knapsack Problem).

DECREASE-AND-CONQUER: Insertion Sort, Topological Sorting.

DIVIDE AND CONQUER: Merge Sort, Quick Sort, Binary Tree Traversals, Multiplication of Large Integers and Strassen's Matrix Multiplication.

Chapter 3(Section 3.4), Chapter 4 (Sections 4.1,4.2), Chapter 5 (Section 5.1,5.2,5.3, 5.4)

Module -3

TRANSFORM-AND-CONQUER: Balanced Search Trees, Heaps and Heapsort.

SPACE-TIME TRADEOFFS: Sorting by Counting: Comparison counting sort, Input Enhancement in String Matching: Horspool's Algorithm.

Chapter 6 (Sections 6.3,6.4), Chapter 7 (Sections 7.1,7.2)

Module -4

DYNAMIC PROGRAMMING: Three basic examples, The Knapsack Problem and Memory Functions, Warshall's and Floyd's Algorithms.

THE GREEDY METHOD: Prim's Algorithm, Kruskal's Algorithm, Dijkstra's Algorithm, Huffman Trees and Codes.

Chapter 8 (Sections 8.1,8.2,8.4), Chapter 9 (Sections 9.1,9.2,9.3,9.4)

Module -5

LIMITATIONS OF ALGORITHMIC POWER: Decision Trees, P, NP, and NP-Complete Problems. **COPING WITH LIMITATIONS OF ALGORITHMIC POWER**: Backtracking (n-Queens problem, Subset-sum problem), Branch-and-Bound (Knapsack problem), Approximation algorithms for NP-Hard problems (Knapsack problem).

Chapter 11 (Section 11.2, 11.3), Chapter 12 (Sections 12.1, 12.2, 12.3)

Textbooks

1. Introduction to the Design and Analysis of Algorithms, By Anany Levitin, 3rd Edition (Indian), 2017, Pearson.

2. Computer Algorithms/C++, Ellis Horowitz, SatrajSahni and Rajasekaran, 2nd Edition, 2014, Universities Press.

Reference books

- 1. Introduction to Algorithms, Thomas H. Cormen, Charles E. Leiserson, Ronal L. Rivest, Clifford Stein, 3rd Edition, PHI.
- 2. Design and Analysis of Algorithms, S. Sridhar, Oxford (Higher Education)Design and Analysis of Algorithms, Dave and Dave, Pearson.

4. Syllabus Timeline

S/L	Syllabus Timeline	Description
1	Week 1-2: INTRODUCTION AND BRUTE FORCE APPROACHES	 Knowledge: Comprehend the core principles of algorithm efficiency analysis and acquire the ability to perform mathematical evaluations for both non-recursive and recursive algorithms. Gain insight into fundamental algorithmic strategies and their practical applications to basic problem-solving scenarios. Skills: Capable of assessing algorithm performance utilizing analytical frameworks, asymptotic notations, and efficiency classes.
2	Week 3-5: DECREASE-AND- CONQUER AND DIVIDE AND CONQUER APPROACHES	 Knowledge: Acquire the ability to tackle complex problems using thorough, though computationally intensive, methods. Learn techniques for reducing problem size to achieve efficient solutions. Skills: Cultivate the ability to systematically explore all potential solutions to identify the optimal one. Enhance proficiency in simplifying complex problems by reducing their size. Develop skills in decomposing problems into smaller sub problems, solving them independently, and efficiently integrating their solutions.
3	Week 6-8: TRANSFORM-AND- CONQUER APPROACHES AND SPACE-TIME TRADEOFFS	 Knowledge: Develop an understanding of advanced data management and optimization techniques. Acquire the ability to balance and optimize the utilization of computational resources. Skills: Efficiently organize and manipulate data structures to enhance algorithm performance. Develop the ability to analyze and optimize algorithms by strategically balancing memory usage and processing speed.
4	Week 9-11: DYNAMIC	Knowledge:Develop an understanding of constructing optimal solutions by

	PROGRAMMING AND THE GREEDY METHOD	 making locally optimal choices at each step, thereby enabling efficient problem-solving across various domains. Skills: Gain proficiency in applying algorithms such as Warshall's and Floyd's for solving graph-related problems. Develop the ability to make locally optimal choices at each step to construct globally
		optimal solutions, thereby enhancing problem-solving skills across various domains, including graph theory and data compression.
5	Week 11-13: LIMITATIONS OF ALGORITHMIC POWER	 Knowledge: Develop a comprehensive understanding of the theoretical limits of algorithmic efficiency and the intrinsic complexity associated with various computational problems. Skills: Acquire critical thinking skills to grasp the theoretical limits of computational problem-solving, alongside the capability to analyze problem complexity and identify scenarios classified as NP-Complete.
6	Week 13-15: COPING WITH LIMITATIONS OF ALGORITHMIC POWER	 Knowledge: Study the principles of computational complexity theory, including classes such as P, NP, and NP-complete, and recognizing the inherent challenges in solving problems that fall within these categories. By delving into these theoretical boundaries, one gains insight into why certain problems are computationally hard to solve and the implications this has for algorithm design and practical problem-solving. Skills: Develop problem-solving abilities encompassing systematic exploration and strategic decision-making.

S/L	TLP Strategies:	Description						
1	Lecture Method	Utilize various teaching methods within the lecture format to reinforce competencies.						
2	Video/Animation	Incorporate visual aids like videos/animations to enhance understanding of concepts.						
3	Collaborative Learning	Encourage collaborative learning for improved competency application.						
4	Higher Order Thinking (HOTS) Questions:	Pose HOTS questions to stimulate critical thinking related to each competency.						
5	Problem-Based Learning (PBL)	Implement PBL to enhance analytical skills and practical application of competencies						
6	Multiple Representations	Introduce topics in various representations to reinforce competencies						
7	Real-World Application	Discuss practical applications to connect theoretical concepts with real- world competencies.						
8	Flipped Class Technique	Utilize a flipped class approach, providing materials before class to facilitate deeper understanding of competencies						
9	Programming Assignments	Assign programming tasks to reinforce practical skills associated with competencies.						

5. Teaching-Learning Process Strategies

6. Assessment Details (both CIE and SEE)

The weightage of Continuous Internal Evaluation (CIE) is 50% and for Semester End Exam (SEE) is 50%. The minimum passing mark for the CIE is 40% of the maximum marks (20 marks out of 50). A student shall be deemed to have satisfied the academic requirements and earned the credits allotted to each subject/ course if the student secures not less than 35% (18 Marks out of 50) in the semester-end examination(SEE), and a minimum of 40% (40 marks out of 100) in the sum total of the CIE (Continuous Internal Evaluation) and SEE (Semester End Examination) taken together



	inuous Internal Evaluation: Components	Number	Weightage	Max. Marks	Min. Marks					
(i)	Internal Assessment-Tests (A)	2	50%	25	10					
(ii)	Assignments/Quiz/Activity (B)	2	50%	25	10					
	TotalMa	TotalMarks								

FinalCIEMarks =(A) + (B)

Average internal assessment shall be the average of the 2 test marks conducted.

Semester End Examination:

Theory SEE will be conducted as per the scheduled timetable, with common question papers for the subject (duration 03 hours)

- 1. Question paper pattern will be ten questions. Each question is set for 20marks. The medium of the question paper shall be English unless otherwise it is mentioned.
- 2. There shall be 2 question from each module, each of the two questions under a module (with a maximum of 3 sub questions), may have mix of topics under that module if necessary.
- 3. The students have to answer 5 full questions selecting one full question from each module.
- 4. Marks scored will be proportionally scaled down to 50 marks.

7.	Learning Objectives
	Looming

S/L	Learning Objectives	Description
1	Understanding Algorithm Fundamentals	Students will comprehend the definition and significance of algorithms in problem- solving.
2	Analyzing Algorithm Efficiency	Students will apply a structured framework to assess algorithmic performance in terms of time and space complexity.
3	Mastering Brute Force Approaches	Students will gain proficiency in implementing and evaluating brute force algorithms like Selection Sort, Bubble Sort, and Sequential Search.
4	Exploring Various Algorithmic Strategies	Students will explore and apply strategies like Merge Sort, Insertion Sort, Balanced Search Trees, and Heapsort.
5	Advanced Algorithmic Techniques	Students will gain expertise in implementing Dynamic Programming algorithms for problems like the Knapsack Problem, and Greedy Method for tasks like Prim's Algorithm and Huffman Trees
6	Understanding Algorithmic Limitations and Coping Strategies	Students will identify limitations of algorithms including NP-Completeness, and apply coping strategies like Backtracking, Branch-and-Bound, and Approximation Algorithms
7	Synthesizing Knowledge and Applying in Problem Domains	Students will synthesize their understanding of various algorithmic techniques to tackle complex problems in real-world scenarios, demonstrating proficiency in algorithm design and analysis.

8. Course Outcomes (COs) and Mapping with POs/ PSOs

Course Outcomes (COs)

COs	Description										
M23BCS402.1	Apply asymptotic notational methods to analyze the performance of algorithms in terms of										
WI25DC5402.1	time complexity.										
	Demonstrate divide-and-conquer approaches, decrease-and-conquer approaches and										
M23BCS402.2	transform & conquer and dynamic programming design approaches to solve computational										
	problems.										
M23BCS402.3	Design dynamic programming algorithms for optimization problems greedy algorithms for										
M25BC5402.5	graph problems. Evaluate greedy algorithms for graph problems.										

2023 Scheme - 3rd to 4th Sem Competency Based Syllabi for B.E in CS & BS

	M23BCS	402.4	Evalua	Evaluate problem instances in terms of P, NP, and NP-Complete classes.											
	M23BCS	402.5	Create	Create backtracking algorithms, branch & bound and approximation methods.											
CO-PO-PSO Mapping															
C	Os/POs	PO1	PO2	PO3	PO4	PO5	PO6	PO7	PO8	PO9	PO10	PO11	PO12	PSO1	PSO2
M23	BCS402.1	3	-	-	3	-	-	-	-	-	-	-	-	3	2
M23	BCS402.2	3	3	3	3	-	-	-	-	-	-	-	-	3	-
M23	BCS402.3	-	-	3	3	-	-	-	-	-	-	-	-	3	-
M23	BCS402.4	3	-	-	3	-	-	-	-	-	-	-	-	3	-
M23	BCS402.5	3	-	3	3	3	-	-	-	-	-	-	-	3	-
M23	BCS402	3	3	3	3	3	-	-	-	-	-	-	-	3	2

9. Assessment Plan

Continuous Internal Evaluation (CIE)

				· · ·		
	CO1	CO2	CO3	CO4	CO5	Total
Module 1	10					10
Module 2		10				10
Module 3			10			10
Module 4				10		10
Module 5					10	10
Total	10	10	10	10	10	50

Semester End Examination (SEE)

Semester End Examination (SEE)						
	CO1	CO2	CO3	CO4	CO5	Total
Module 1	20					20
Module 2		20				20
Module 3			20			20
Module 4				20		20
Module 5					20	20
Total	20	20	20	20	20	100

Conditions for SEE Paper Setting:

Each module of SEE question paper should be allocated with questions for 20% of the total SEE marks

10. Future with this Subject

The "Analysis and Design of Algorithms" course in the fourth semester of the B.E program lays a strong foundation for several future courses in the undergraduate program. The contributions of this subject extend across various areas, enhancing the students' understanding and skills in the field of digital systems. Here are some notable contributions:

Software Development and Engineering

Students can become software developers, systems architects, or software engineers, roles that are in high demand across industries like technology, finance, healthcare, and more. Companies such as Google, Microsoft, and Apple highly value these skills.

Data Science and Big Data Analytics

Careers as data scientists, data analysts, and big data engineers are promising. These professionals are sought after in sectors such as e-commerce, healthcare, finance, and social media, where data-driven decision-making is pivotal.

4 th Semester Professional Course (PC) FINANCIAL MANAGEMENT	M23BCB403
---	-----------

1. Prerequisites

S/L	Proficiency	Prerequisites	
1	Basic Accounting	Understanding the principles of accounting, including balance sheets,	
1	Knowledge	income statements, and cash flow statements.	
2	Financial	Ability to interpret and analyze financial statements to assess the financial	
Z	Statements Analysis	health of an organization.	
3	Pudgeting	Skills in creating, managing, and monitoring budgets to ensure funds are	
5	Budgeting	allocated efficiently.	
4	Financial Software	Proficiency in using financial management software Excel	
5	Presentation	Skills in presenting financial information in a way that is understandable to	
5	Fresentation	non-financial stakeholders.	
6	Risk Assessment	Identifying potential financial risks and developing strategies to mitigate	
0	Mak Assessment	them.	

2. Competencies

S/L	Competency	KSA Description
1	Financial Analysis	Knowledge: Understand the fundamental of financial management Skills: The ability to analyze financial statements. Attitudes: Be comfortable with numbers: A clichéd point.
2	Financial Modeling	Knowledge: Understanding different financial modeling.Skills: Proficiency in building financial models to forecast future performance, evaluate investment opportunities,Attitudes: Confident in building financial model.
3	Valuation Techniques	Knowledge: Understanding various valuation methods.Skills: Analysis of discounted cash flow (DCF), comparable company analysis, and precedent transactions analysis.Attitudes: Valuing the importance of Valuation techniques
4	Corporate Finance	 Knowledge: Understanding basic concepts such as time value of money.Knowledge of cost of capital, risk and return, working capital management, capital budgeting etc. Skills: Appreciate basic concepts such as time value of money, cost of capital, risk and return, working capital management, capital budgeting etc., Attitudes: Appreciate time value of money.
5	Excel Skills	 Knowledge: Understanding of MS-Excel and VBA. Skills: Strong proficiency in Microsoft Excel is a must-have skill for financial modeling, data analysis, and creating financial reports. Attitudes: Appreciation for the versatility of MS-Excel usage in various calculation and data Analysis
6	Financial Reporting	 Knowledge: Knowledge of accounting principles, financial reporting standards, and regulatory requirements is necessary for ensuring financial transparency and compliance. Skills: Efficient Financial Report writing. Attitudes: Identify the importance of financial report writing.

3. Syllabus

Financial Management SEMESTER – IV				
Course Code	M23BCB403	CIE Marks	50	
Number of Lecture Hours/Week(L: T: P: S)	(2:2:0:0)	SEE Marks	50	
Total Number of Lecture Hours	40 hours Theory	Total Marks	100	
Credits	03	Exam Hours	03	
Course objectives: This course will enable students to:				

will enable students to:

- To gain knowledge on the various sources of finance. ٠
- To understand the various uses for finance.

• To familiarize with the techniques used in financial management.

Module -1

Financial Management: Introduction – Meaning of Financial Management, Finance, Financial Services, Financial Managers, Scope of Financial Management - Finance functions: Investment, Financing and Dividend decisions, Key activities of the Financial Manager, Objectives of Financial Management – Profit Maximization vs. Wealth Maximization. **Emerging Trends:** Concept of Risk and Return, Portfolio Management. (Chapter1: Textbook1)

Module -2

The Time value of money: Timelines and Notation, Future Value of a Single Amount, Present Value of a Single Amount, Future Value of an Annuity, Present Value of an Annuity, Present Value of a Perpetuity, Intra-year Compounding and Discounting.(Theory & Problems) (Chapter6: Textbook1)

Module -3

Capital Budgeting – Nature of Capital Budgeting, Evaluation Techniques - Net Present Value (NPV), Internal Rate of Return (IRR), Profitability Index (PI), Payback Period, Accounting Rate of Return (ARR). (Chapter5: Textbook1)

Module -4

The Cost of Capital: Preliminaries Cost of Debt and Preference, Cost of Equity, Determining the proportions, Weighted Average Cost of Capital, Weighted Marginal Cost of Capital, Factors affecting theWeightedAverage CostofCapital.

(Chapter14: Textbook2)

Module -5

Sources of Long-Term Finance: Equity Capital, Internal Accruals, Preference Capital, Term Loans, Debentures. (Chapter17: Text book2)

Working Capital Management: Nature of working capital–Concepts and Definitions of Working Capital, Planning of **Working Capital** - Need for working capital, Determinants of working capital. (Chapter9: Textbook1) **Working Capital Financing:** Accruals, Trade credit, Commercial banks. (Chapter27: Textbook2)

Text books

1. Khan MY. Jain, PK. Basic Financial Management, Third Edition, Mc Graw Hill Education (India) Private Limited, 2012.

2. Chandra P. Financial Management—Theory and Practice, Tenth Edition, Mc Graw Hill Education (India) Private Limited., 2019.

Reference book

1. Rustagi R P - Taxmann's Fundamentals of Financial Management –With Excel Applications, 15th Edition 2020.

Experiments for tutorial

Note: Experiments to be conducted using MS Excel or other spreadsheettool. Students are required to develop necessary interfaces by making use of VBA.

SI.	Experiment
No	
1	Mr. Raghu sells goods for which he offers the following option of payment: (i) Pay Rs.2500 now, or (ii)
	Pay Rs.900 each at the end of first year, second year and third year from now. The customer having an
	opportunity cost of 10%, find the best option between these options (ComparePV of series of Rs.900 with
	Rs.2500).
	A bank makes an offer to deposit with it a sum of Rs.16000 and then receiveareturnofRs.1800
2	p.a.perpetually.Suggest the choice on the offer to be accepted by an investor whose opportunity rate of
	return is 12%. Comment on the decision change if his rate of return is 10%.
3	A recurring deposit of Rs.100 is made in the beginning of each of the next 4 years starting from now @
5	6%. Find the total deposit at the end of 4 years, 6 years, 10 years and 15 years.
	A company is establishing a sinking fund to retire Rs.500000, 8 percent debentures, 10 years from today.
4	The company plans to put a fixed amount into the fund each year for 10 years. Thefirst payment will be
4	made at the end of the current year. The company anticipates that the funds will earn 6 percent a
	year.Calculate equal annual contributions must be made to accumulate Rs. 500000,10 years from now.
	A machine is available for Rs.170000 and has a life of 5years. It is expected to generate cash flows of
5	Rs.20000, Rs.50000, Rs.60000, Rs.40000, and Rs.75000. Find out the NPV of the machine given the
	required rate of return as10%.

2023 Scheme - 3^{rd} to 4^{th} Sem Competency Based Syllabi for B.E in CS & BS

		1 	, , , ,			
6	A firm is evaluating a proposal costing Rs.160000 and expected to generate cash flows of Rs.40000, Rs.60000, Rs.50000, Rs.50000, and Rs.40000. There is no salvage value there after. Find out the IRR of					
6	the proposal.Find the IRR, if the hu			•		
	ITC Ltd. has decided to purchase					
	growing demand for itsproducts. T		-			
	relevant details including estimated				-	
	Corporate Income Tax rate is 30%	• • •		•		
	other two. The scrap values are F			-	-	
	find out the most profitable investment			-	, , , , , , , , , , , , , , , , , , ,	
	1	Machine	-	Machine2	Machine3	
7	Initial Investment required	300000		300000	300000	
7	Estimated annual sales	500000		400000	450000	
	Estimated cost of production:					
	Direct materials	40000		50000	48000	
	Direct labour	50000		30000	36000	
	Factory overheads	60000		50000	58000	
	Administration costs	20000		10000	15000	
	Selling and distribution costs	10000		10000	10000	
	A company is considering an inve		to install r			
	The facility has a life expectancy of			-		
	firm uses straight line depreciation	•	0		-	
	before depreciation and tax (CFBT					
	r i i i i i i i i i i i i i i i i i i i	Year	CFB			
		1	Rs.100			
8		2	Rs.106			
		3	Rs.127			
		4	Rs.127			
		5	Rs.203			
	Compute the following: i) Paybac				ornal rate of return in)Nat	
	presen tvalue at 10 percent discoun	· ·	-			
	Calculate the explicit cost of debtfore				count rate.	
	•		•			
	a) Debentures are sold at par and floatation costs are 5 percent.b) Debentures are sold at a premium of 10 percent and floatation costs are 5 percent of issue price.					
9	c) Debentures are sold at a premium of 10 percent and notation costs are 5 percent of issue price.					
	i) Coupon rate of interest in debentures is 10 percent ii) Face value of debentures isRs.100 iii) Maturity					
	period is 10years iv) Tax rate is 35	-	ont 11) 1 ucc			
	The following information is available		metals:			
	Neto	peratingincome	Rs.	40million		
	Inter	estondebt	Rs.	10million		
	Cost	ofequity	18r	er cent		
10			-			
10	Cost	ofdebf	1/1	ber cent i		
10		ofdebt pital of Avinash	-	ber cent		
10	a) What is the average cost of ca	pital of Avinash	n metals?		lion of debt to finance a	
10		pital of Avinash cost of capital	n metals? I if it empl	oys Rs.100 mil		

2023 Scheme - 3^{rd} to 4^{th} Set	m Competency Based Syllabi for B.E in CS & BS

4. Syllał	. Syllabus Timeline				
S/L	Syllabus Timeline	Description			
1	Week 1-2: Financial Management	Understand What is Finance, Finance Management, Finance service and basics and Goal of Finance management? Student will get the Knowledge of Functions of Finance. Students also understand the Role of Finical manager. Students will learn the concepts by solving the problems using MS-Excel.			
2	Week 3-4: The Time value of money	Understand the importance of Value of Money, Learning the standard symbols and notation used in TVM calculations, such as PV (Present Value), FV (Future Value), n (number of periods), r (rate of interest), and PMT (payment).			
3	Week 5-6: Capital Budgeting	Understanding the different budgeting techniques equips students to participate in strategic planning and long-term financial decision-making within an organization. Students will learn to calculate ARR and use it to evaluate projects, while noting its limitations, such as not considering the time value of money.			
4	Week 7-8: The Cost of Capital	Familiar with: Cost of Capital impact. This involves critical thinking and the ability to assess how changes in these factors can impact the overall cost of capital and influence corporate financial decisions. Developing financial models using MS-Excel sheet to estimate costs of capital and simulate various scenarios			
5	Week 9-10: Sources of Long-Term Finance	Understanding of Term Short and Long Term Finance. Will get Knowledge Nature of working capital – Concepts and Definitions of Working Capital, Planning of Working Capital.			
6	Week 11-12: Working Capital Financing	Apply learned concepts to solve various problems using MS-Excel sheet			

5. Teaching-Learning Process Strategies

S/L	TLP Strategies:	Description		
1	Interactive Lectures	Use real-world examples and case studies to illustrate financial concepts.		
2	Case Studies and Problem-Based Learning	Present students with real-life financial problems to solve, helping them apply theoretical knowledge in practical situations.		
3	Financial Calculators and Spreadsheets	Teach students how to use financial calculators and spreadsheet software (e.g., Excel) for financial analysis and modeling.		
4	Project-Based Learning	Have students present their findings, enhancing their ability to communicate financial information effectively.		
5	Role-Playing and Simulations	Create scenarios where students take on roles such as financial analysts, managers, CFOs to make financial decisions and see the outcomes.		
6	Multimedia Resources	Videos and Podcasts: Use educational videos and finance-related podcasts to supplement traditional teaching materials. Online Resources: Provide access to online financial news, blogs, and educational websites for additional learning.		

6. Assessment Details (both CIE and SEE)

The Weightage of Continuous Internal Evaluation (CIE) is 50% and for Semester End Exam (SEE) is 50%. The minimum passing mark for the CIE is 40% of the maximum marks (20 marks out of 50). A student shall be deemed to have satisfied the academic requirements and earned the credits allotted to each subject/ course if the student secures not less than 35% (18 Marks out of 50) in the semester-end examination(SEE), and a minimum of 40% (40 marks out of 100) in the sum total of the CIE (Continuous Internal Evaluation) and SEE (Semester End Examination) taken together

C	Continuous Internal Evaluation:						
		Components	Number	Weightage	Max. Marks	Min. Marks	
ſ	(i)	Internal Assessment-Tests (A)	2	50%	25	10	
ſ	(ii)	Assignments/Quiz/Activity (B)	2	50%	25	10	
		Total Marks	50	20			

Final CIE Marks = (A) + (B)

Average internal assessment shall be the average of the 2 test marks conducted.

Semester End Examination:

Theory SEE will be conducted as per the scheduled timetable, with common question papers for the subject (duration 03 hours)

- 1. Question paper pattern will be ten questions. Each question is set for 20marks. The medium of the question paper shall be English unless otherwise it is mentioned.
- 2. There shall be 2 questions from each module, each of the two questions under a module (with a maximum of 3 sub questions), may have mix of topics under that module if necessary.
- 3. The students have to answer 5 full questions selecting one full question from each module.
- 4. Marks scored will be proportionally scaled down to 50 marks

7. Learning Objectives

S/L	Learning Objectives	Description
1	Understanding the Fundamentals of Finance Management	Understand the fundamental concepts of financial management
2	Apply the Finance Management Concepts	Appreciate basic concepts such as time value of money, cost of capital, risk and return, working capital management, capital budgeting etc.
3	Demonstrate the concepts	Demonstrate the concepts of working capital, long term and short term sources of finance.
4	Use for excel sheet for accounting	Student is able to understand and use MS-Excel for accounting purpose.
5	Financial Reporting	Student will be able to write financial report.

8. Course Outcomes (COs) and Mapping with POs/ PSOs

Course Outcomes (COs)

COs	Description	
M23BCB403.1	Realize the importance of financial management from a strategic perspective.	
M23BCB403.2	Apply concepts of time value of money to make financial choices and create excel sheet to	
W125DCD405.2	solve the problem and document the same.	
M23BCB403.3	Apply concepts of capital budgeting to make investment decisions choices and create excel	
W125DCD405.5	sheet to solve the problem and document the same.	
M23BCB403.4	Apply the methods of estimation of cost of capital for financial planning and create excel	
W125DCD405.4	sheet to solve the problem and document the same.	
M23BCB403.5 Demonstrate the concepts of working capital, long term and short term sources of financ		

CO-PO-PSO Mapping

COs/POs	PO1	PO2	PO3	PO4	PO5	PO6	PO7	PO8	PO9	PO10	PO11	PO12	PSO1	PSO2
M23BCB403.1	-	-	-	-	-	-	-	-	-	-	-	3	-	3
M23BCB403.2	3	-	-	-	3	-	-	-	-	-	-	3	2	3
M23BCB403.3	3	-	-	-	3	-	-	-	-	-	-	3	3	3
M23BCB403.4	3	-	-	-	3	-	-	-	-	-	-	3	3	3
M23BCB403.5	3	-	-	-	-	-	-	-	-	-	-	3	2	-
M23BCB403	3	-	-	-	3	-	-	-	-	-	-	3	2.5	3

2023 Scheme - 3	rd to 4 th Sem	Competency	Based Syllabi	for B.E in CS & BS
-----------------	---------------------------	------------	---------------	--------------------

9. Assessment Plan

	CO1	CO2	CO3	CO4	CO5	Total
Module 1	10					10
Module 2		10				10
Module 3			10			10
Module 4				10		10
Module 5					10	10
Total	10	10	10	10	10	50

Semester End Examination (SEE)

	CO1	CO2	CO3	CO4	CO5	Total
Module 1	20					20
Module 2		20				20
Module 3			20			20
Module 4				20		20
Module 5					20	20
Total	20	20	20	20	20	100

Conditions for SEE Paper Setting:

Each module of SEE question paper should be allocated with questions for 20% of the total SEE marks

10. Future with this Subject

Financial Management is an interdisciplinary field that draws upon a variety of subjects to provide a comprehensive understanding of financial principles, strategies, and applications. Here is a list of subjects that are integral to or commonly associated with Financial Management:

- **Financial Accounting:** Understanding financial statements, balance sheets, income statements, and cash flow statements.
- **Economics:** Studying the behavior of individuals and firms in making decisions regarding the allocation of resources.
- **Portfolio Management:** Constructing and managing investment portfolios to balance risk and return.
- **Portfolio Management:** Constructing and managing investment portfolios to balance risk and return.
- **Business Strategy:** Integrating financial management with overall business strategy to drive long-term growth and profitability.
- **Financial Information Systems**: Utilizing technology and information systems for financial reporting, analysis, and decision-making.

4th SemesterIntegrated Professional Course (IPC)
DATABASE MANAGEMENT SYSTEMSM23BCS404

1. Prerequisites

S/L	Proficiency	Prerequisites
1	Basic Computer Literacy	A solid understanding of how computers work, file management, and using software applications is essential.
2	Fundamentals of Data and Information	Familiarize yourself with the concepts of data, information, and knowledge. Understand the differences between structured and unstructured data.
3	Basic Programming Concepts	While not mandatory, a familiarity with programming concepts can be helpful, especially if you intend to work with databases in a software development context.
4	Operating System Concepts	Familiarity with concepts like file systems, memory management, and process scheduling can help you understand how a DBMS interacts with the underlying operating system.
5	Problem- Solving Skills	Develop your analytical and problem-solving skills, as designing efficient and effective databases often requires making trade-offs and optimizing for different scenarios.

2. Competencies

S/L	Competency	KSA Description
		Knowledge: Understand the principles of data modeling.
1	Data Modeling	Skills: Entity-Relationship diagrams (ERDs),
		Attitudes: These concepts help design efficient and organized database.
	Relational	Knowledge: Gain basic knowledge of relational algebra and set theory.
2	Algebra and Set	Skills: The knowledge used to interact with relational databases.
	Theory	Attitudes: The foundation of relational databases.
3	SQL (Structured Query Language):	Knowledge: the basics of SQL, the standard language for data query. Skills: Writing queries to retrieve, update, and manipulate data. Attitudes: Acquired skill to be used for querying with relational databases.
4	Normalization	Knowledge: Learn about database normalization.Skills: To eliminate redundancy and improve data integrity.Attitudes: Understand the concept of normalization for optimizing query performance.
5	Database applications	Knowledge: Gain insight into query optimization strategies.Skills: To design data base structure for a particular application.Attitudes: To enhance database performance.

3. Syllabus

Database Management System SEMESTER – IV					
Course Code M23BCS404 CIE Marks 50					
Number of Lecture Hours/Week(L: T: P: S)	(3:0:2:0)	SEE Marks	50		
Total Number of Lecture Hours	40 Hours Theory + 20 Hours Practical	Total Marks	100		
Credits 04 Exam Hours 03					

Course objectives:

- To provide a strong foundation in database concepts, technology, and practice.
- To practice SQL programming through a variety of database problems.
- To understand the relational database design principles.
- To demonstrate the use of concurrency and transactions in database.
- To design and build database application for real world problems.
- To become familiar with database storage structures and access techniques.

Module -1

Introdu	notion to DBMS and Database Design	8 hour					
	action to DBMS and Database Design	8 hour					
	ction to Databases: Introduction, Characteristics of database h, History of database applications.	approach, Advantages of using the DBMIS					
	• • • • • • • • • • • • • • • • • • • •	la Sahamaa and Instanaaa Three sahama					
	ew of Database Languages and Architectures: Data Mode						
	architecture and data independence, database languages, and interfaces. The Database System environment.						
Conceptual Data Modeling using Entities and Relationships: Entity types, Entity sets, attributes, roles, and structural constraints, Weak entity types, ER diagrams, examples, Specialization and Generalization.							
		ecialization and Generalization.					
Text-1:	CH-1.1-1.8, 2.1-2.6, 3.1-310						
Module -2							
	nal Models	8hour					
	nal Model: Relational Model Concepts, Relational Model C						
	operations, transactions, and dealing with constraint violations						
	nal Algebra and Calculus: Unary and Binary relational						
	ate, grouping, etc.) Examples of Queries in relational algebra						
	s. Mapping Conceptual Design into a Logical Design: Relation	onal Database Design using ER-to-Relational					
mappin							
Text-1	: CH-5.1-5.3,8.1-8.7,9.1						
	Module -3						
SQL		8 hour					
	QL data definition and data types, Schema change stateme						
	l queries in SQL, INSERT, DELETE, and UPDATE stater						
	ed Queries: More complex SQL retrieval queries, Specifying	constraints as assertions and action triggers,					
Views i	•						
Text-1	CH-6.1-6.5,7.1-7.4						
	Module -4						
Norma	lization:	8 hour					
	ization: Database Design Theory – Introduction to Norm						
	encies: Informal design guidelines for relation schema, Funct						
Primary	Keys, Second and Third Normal Forms, Boyce-Codd Norma	al Form, Multivalued Dependency and Fourth					
Normal	Form, Join Dependencies and Fifth Normal Form.						
Text-1:	CH-14.1-14.7						
	Module -5						
Databa	se Application Development:	8 hour					
Databas	se Application Development: Accessing databases from app	plications, An introduction to JDBC, JDBC					
classes	and interfaces, SQLJ, Stored procedures.						
Case st	udy: The internet Bookshop.						
Internet	applications: The three tier application architecture.						
Text-2	: CH-6.1-6.6, 7.5						
	PRACTICAL COMPONE	ENT					
1	Consider the schema for College Database:						
	STUDENT(USN, SName, Address, Phone, Gend	er)					
	SEMSEC(SSID, Sem, Sec)						
	CLASS(USN, SSID)						
	COURSE(Subcode, Title, Sem, Credits)						
	IAMARKS(USN, Subcode, SSID, Test1, Test2, T	Fest3, FinalIA)					
	Write SQL queries to :						
	1. List all the student details studying in fourth sen	nester 'C' section.					
	2. Compute the total number of male and female stu						
	3. Create a view of Test1 marks of student USN '4						
	4. Calculate the FinalIA (average of best two test r						
	all students.						
	5. Categorize students based on the following crite	rion:					
	If FinalLA = 17 to 20 then $CAT = Outstand$						
	If FinalIA = 12 to 16 then $CAT = 6$ dustant If FinalIA = 12 to 16 then $CAT = 6$ dustant						
		5					
	If FinalIA < 12 then $CAT = 'Weak'$						
•	Give these details only for 4th semester ALL section student	8.					
2	Consider the schema for Movie Database:						
	ACTOR(Act_id, Act_Name, Act_Gender)						
	DIRECTOR(Dir_id, Dir_Name, Dir_Phone)						

Department of Computer Science & Business System, MIT Mysore

	2025 Scheme - 5 10 4 Sem Competency Dased Synabi 101 D.E m C5 & D5
	MOVIES(Mov_id, Mov_Title, Mov_Year, Mov_Lang, Dir_id)
	MOVIE_CAST(Act_id, Mov_id, Role)
	RATING(Mov_id, Rev_Stars)
	Write SQL queries to
	1. List the titles of all movies directed by 'Mani Rathnam'.
	2. Find the movie names where one or more actors acted in two or more movies.
	3. List all actors who acted in a movie before 2000 and also in a movie after 2024(use JOIN
	operation).
	4. Find the title of movies and number of stars for each movie that has at least one rating and
	find the highest number of stars that movie received. Sort the result by movie title.
3	5. Update rating of all movies directed by 'Shankar' to 5. Consider the schema for Bus ticket reservation Database:
3	PASSENGER (P_id, P_Name, P_Gender,P_city)
	AGENCY(A_id,A_Name,A_city)
	BUS(B_id,B_date, B_time, B_scr, B_dest)
	BOOKING(P_id, A_id,B_id,B_date,B_time)
	Write SQL queries to
	1. Get the Complete Details of all the Buses to MIT-Mysore.
	 Find only the Bus Number for Passenger with PID 123 for buses to Mandya, before 05/05/2024.
	 Find only the bus Number for tassenger with the 125 for buses to Manaya, before 05/05/2024. Find the Passenger Name for those who don't have any booking in any buses.
	 Get the Details of the buses that are scheduled on both dates 01/02/2024 and 02/02/2024 at 16:00
	hrs.
	5. Find the details of male passengers who are associated with "Happy Smiling" Agency.
4	Consider the schema for Employee salary Database:
-	EMPLOYEE(SSN, Name, Address, Sex, Salary, SuperSSN, DNo)
	DEPARTMENT(DNo, DName, MgrSSN, MgrStartDate)
	DLOCATION(DNo,DLoc)
	PROJECT(PNo, PName, PLocation, DNo)
	WORKS_ON(SSN, PNo, Hours)
	Write SQL queries to
	1. Retrieve the employee numbers of all employees who work on project located in Mysore,
	Hassan, or Mangalore
	2. Retrieve all employees in department 5 whose salary is between 50,000 and 60,000(inclusive)
	3. Find the sum of the salaries of all employees, the maximum salary, the minimum salary, and the
	average salary. Display with all the details of Employee.
	4. Select the names of employees whose salary is greater than the average salary of all employees
	in department 10.
	5. For each department having more than 10 employees, retrieve the department no, no of
	employees drawing more than 40,000 as salary.
5	Consider the schema for Matrimonial Database :
	ENROLL(E_Name,E_Gender,E_Age,E_Qualification, E_Salary,E_Address, E_ City)
	WORKS(E_name, E_salary, E_city)
	MIRRAGE_BUREAU(MB_name,MB_city,MB_charge)
	Write SQL queries to :
	1. Find the Names and Cities for all the Groom, who work for MIT-Mysore and earn more than
	Rs.60,000/- as salary.
	2. Find the Company that has the Least Fee for Marriage Service.
	3. Find the name of all the Brides in the database who live in the same cities and on the same street
	as do their Groom.
	4. Find the names of Groom in the database, whose qualification and age is same as bride.
	5. Fine the name of the Groom in the database, who earns more than all Bride lives in "Mandya".
	Demonstration Experiments (For CIE only – not to be included for SEE)
1	Hospital Database Management system.
2	Timetable allotment and scheduling system.
3	E-commerce database management system
Text Bo	
1.	Fundamentals of Database Systems, Ramez Elmasri and Shamkant B. Navathe, 7 th Edition, 2017,
_	Pearson.
2.	Raghu Ramakrishnan and Johannes Gehrke, Database Management Systems, McGraw-Hill, 3 rd Edition.



Reference Books:

- 1. Data base System Concepts, Silberschatz, Korth, McGraw hill, Sixth Edition
- 2. An Introduction to Database systems, C.J. Date, A.Kannan, S.Swami Nadhan, Pearson, Eight Edition

4. Syllabus Timeline

S/L	Syllabus Timeline	Description			
1	Week 1-3	Knowledge: Understand the principles of data modeling Skills: Entity-Relationship diagrams (ERDs). These concepts help design efficient and organized database.			
2	Week 4-6	Knowledge: Gain basic knowledge of relational algebra and set theory. Skills: The knowledge used to interact with relational databases and the foundation of relational databases.			
3	Week 7-9	Knowledge: The basics of SQL, the standard language for data query. Skills: Writing queries to retrieve, update, and manipulate data.			
4	Week 10-12	Knowledge: Learn about database normalization to eliminate redundancy and improve data integrity. Skills: Understand the concept of normalization for optimizing query performance.			
5	Week 13-15	Knowledge: Gain sight into query optimization strategies to enhance database performance. Skills: To design data base structure for a particular application.			

5. Teaching-Learning Process Strategies

S/L	TLP Strategies:	Description						
1	Lecture Method	Using traditional lecture methods and ICT as and when needed.						
2	Video/Animation	Incorporate visual aids like videos/animations to enhance learning.						
3	Collaborative Learning	Encourage collaborative learning approaches for peer learning.						
4	Problem-Based Learning (PBL)	Implement PBL to enhance analytical skills and practical application.						
5	Real-World Application	Discuss practical applications to connect theoretical concepts with real-world competencies.						
6	Programming Assignments	Assign programming tasks to reinforce practical skills associated with competencies.						

6. Assessment Details (both CIE and SEE)

The weightage of Continuous Internal Evaluation (CIE) is 50% and for Semester End Exam (SEE) is 50%. The minimum passing mark for the CIE is 40% of the maximum marks (20 marks out of 50). A student shall be deemed to have satisfied the academic requirements and earned the credits allotted to each subject/ course if the student secures not less than 35% (18 Marks out of 50) in the semester-end examination(SEE), and a minimum of 40% (40 marks out of 100) in the sum total of the CIE (Continuous Internal Evaluation) and SEE (Semester End Examination) taken together

Theory Course with 4 credits: Integrated Professional Core Course (IPC)

	Components	Number	Weightage	Max. Marks	Min. Marks
	Internal Assessment-Tests (A)	2	60%	15	06
Theory (A)	Assignments/Quiz/Activity (B)	2	40%	10	04
	TotalMarks	100%	25	10	
	Components	Number	Weightage	Max. Marks	Min. Marks
	Record Writing	Continuous	60%	15	06
Laboratory(B)	Test at the end of the semester	1	40%	10	04
	TotalMarks	TotalMarks			10

FinalCIEMarks =(\mathbf{A}) + (\mathbf{B})

Semester End Examination pattern:

Question paper pattern will be ten questions. Each question is set for 20marks. The medium of the question paper shall be English unless otherwise it is mentioned.

- 1. There shall be 2 question from each module, each of the two questions under a module (with a maximum of 3 sub questions), may have mix of topics under that module if necessary.
- 2. The students have to answer 5 full questions selecting one full question from each module.
- 3. The question paper may include at least one question from the laboratory component.
- 4. Marks scored will be proportionally scaled down to 50 marks

7. Learning Objectives

S/L	Learning Objectives
1	To provide a strong foundation in database concepts, technology, and practice.
2	To practice SQL programming through a variety of database problems.
3	To understand the relational database design principles.
4	To design and build database application for real world problems.
5	To become familiar with database storage structures and access techniques.

8. Course Outcomes (COs) and Mapping with POs/ PSOs

Course Outcomes (COs):

COs	Description	
M23BCS404.1	Understand and apply the basic elements of a relational database management system.	
M23BCS404.2	Apply various constraints, techniques and Structured Query Language (SQL) statement for	
	database operations.	
M23BCS404.3	Analyze various database models and normalization for the given application.	
M23BCS404.4	Design and develop entity relationship model and database application.	

CO-PO-PSO Mapping:

COs/POs	PO1	PO2	PO3	PO4	PO5	PO6	PO7	PO8	PO9	PO10	PO11	PO12	PSO1	PSO2
M23BCS404.1	3	-	-	-	-	-	-	-	-	-	-	-	3	-
M23BCS404.2	3	-	-	-	2	-	-	-	-	_	-	_	3	3
M23BCS404.3	-	3	-	-	-	-	-	-	-	-	-	-	-	3
M23BCS404.4	-	-	3	-	-	-	-	-	-	-	-	-	-	3
M23BCS404	3	3	3		2								3	3

9. Assessment Plan

Continuous Internal Evaluation (CIE)

	CO1	CO2	CO3	CO4	CO5	Total
Module 1	10				-	10
Module 2		10			-	10
Module 3			10		-	10
Module 4				10	-	10
Module 5	3	2	3	2	-	10
Total	13	12	13	12	-	50

Semester End Examination (SEE)

	CO1	CO2	CO3	CO4	CO5	Total
Module 1	20				-	20
Module 2		20			-	20
Module 3			20		-	20
Module 4				20	-	20
Module 5	5	5	2	5	-	20
Total	25	25	25	25		100

Conditions for SEE Paper Setting:

Each module of SEE question paper should be allocated with questions for 20% of the total SEE marks



10.Future with this Subject:

- Data Organization and Storage: Companies can store their data in databases in a structured, organized manner, making it simpler to access and analyze.
- Data Analysis: Databases contain a lot of data, and with the correct tools, organizations can analyze that data to find insights that will help them make business decisions and strategies.
- Efficiency: Databases give companies a centralized area to keep their data, making it more straightforward for staff to retrieve the data they want, minimizing duplication of work and boosting efficiency.
- Security & Privacy: Databases let companies control who has access to their data, ensuring that only authorized users may see and change it. This aids in preventing unauthorized access to and breaches of vital consumer and corporate information.
- This course is the foundation for many other courses to follow such as cloud storage, distributed data storage, block chain, Big data, Quantum computing etc.,

4 th Semester	Professional Course (PC)	M23BCB405	
Department of Computer Sci	ence & Business System, MIT Mysore	Page 11	ROLMO
		Dian Assistents MIT Mysere	Price Price Price

BUSINESS COMMUNICATION

1. Prerequisites

S/L	Proficiency	Prerequisites
1	English Grammar	Student must elementary English knowledge.
2	Basics of Oral and Written Communication	Knowledge of basic Written communication and Oral Communication is essential
3	Listening Skills	Active listening skills are important for understanding verbal communication, whether it's in face-to-face meetings, phone calls, video conferences, or presentations.
4	Technology Literacy	Familiarity with communication technologies, such as email, instant messaging, video conferencing, and collaboration tools, is important for effectively using these tools in business communication.
5	Business Knowledge	Basic knowledge of business concepts, terminology, and practices can enhance understanding and communication in business contexts.
6	Professionalism and Etiquette	Understanding of professional standards, business etiquette, and norms of conduct in various business settings is important for projecting a professional image and building credibility in business communication.
7	Adaptability and Flexibility	The ability to adapt communication style, tone, and approach to different situations, audiences, and communication channels is valuable for successful business communication.

2. Competencies

S/L	Competency	KSA Description
D/L	Competency	Knowledge: Understanding different types of communication and Need of
	T.C.C	effective communication.
1	Effective Writing	
	Skills	Skills: English Grammar.
		Attitudes: Appreciation for the importance of Writing skill.
		Knowledge: Proficiency in conveying ideas, information, and messages
	Verbal	effectively through spoken communication, whether in face-to-face interactions,
2	Communication	presentations, meetings, or phone calls.
	Skills	Skills: Increase communication skill.
		Attitudes: Increase the confidence when communicating.
		Knowledge: Different modes of communication.
3	Tistanin a Chilla	Skills: The ability to actively listen and understand others' perspectives, needs,
3	Listening Skills	and concerns, fostering better understanding and collaboration.
		Attitudes: Understanding and collaboration
		Knowledge: Learning the presentation skill.
4	Presentation Skills	Skills: Structuring content, using visual aids, and engaging the audience
4	r resentation Skins	effectively.
		Attitudes: Effective presentation.
		Knowledge: Learning the Professional Etiquette.
5	Professional	Skills: Professional standards of conduct, business etiquette, and norms of
3	Etiquette	behavior in various business settings.
	-	Attitudes: Adopt professional Standards.

3. Syllabus

Business Communication							
SEMESTER – IV							
Course Code	M23BCB405	CIE Marks	50				
Number of Lecture Hours/Week(L: T: P: S)	(2:2:0:0)	SEE Marks	50				
Total Number of Lecture Hours	40 hours Theory	Total Marks	100				
Credits	03	Exam Hours	03				

Course Learning objectives:

• To enable the students to be come aware of their communication skills and sensitize them to their potential to become successful managers.

• To enable learners with the mechanics of writing and also help them to draft business letters in English



precisely and effectively.

- To introduce the students to some of the practices in managerial communication those are involved.
- To prepare students to develop the art of business communication with emphasis on analyzing business situations.

Module -1

Introduction: Meaning & Definition, Classification, Purpose of communication, Communication Process, Characteristics of successful communication in management, Communication structure in organization, Principles of effective communication, Communication in across-cultural setting, Barriers to communication. (Chapter1: Textbook1)

Module -2

Oral Communication: Meaning, Reflection and Empathy tosides of effective oral communication. Modes of Oral Communication. Listening as a Communication Skill: Approaches to listening, how to be a better listener, Process oflistening, Nonverbal communication: Meaning, classification. (Chapter6: Textbook6)

Module -3

Written Communication: Purpose of writing, approaching the writing process systematically: The 3X3 writing process for business communication Prewriting, Writing, Revising.Types of Written Communication In Business: Business Letters: Introduction To Business Letters, Types of Business Letters, Writing Routine And Persuasive Letters, Positive And Negative Messages Writing, Employee Reviews, Recommendation Letters, Thank You Letters. (Chapter5: Textbook1)

Module -4

Business Reports: Objectives of reports, types of report, Organization & Preparing reports, Writing Proposals: Structure&preparation, Writing memos, Media Management: The press release, Press conference, Media interviews.

Group Communication: Meetings, Planning meetings, and objectives.

Meeting Documentation: Notice, Agenda and Resolution & Minutes.

Module -5

Employment Communication: Introduction, Writing CVs, Group discussion, Interview skills. Digital and Social Media communication

Presentation: Elements of presentation, Designing & Delivering Business Presentations, Advanced Visual Support for managers.

Etiquette Advantage in Managerial Communication: Meaning, types and advantages of Etiquette

Suggested Learning Resources:

Reference Books:

- 1. Business Communication: Concepts, Cases and Applications-ChaturvediP.D,& MukeshChaturvedi,4/e, PearsonEducation, 2020.
- 2. CommunicatinginBusiness: Oberand Newman, Cengage learning, 8thEdition, 2018.
- 3. BusinessCommunication: Processand Product, Mary Ellen Guffey, 3/e, Cengage Learning, 2002.
- 4. BusinessandProfessionalCommunication: KellyM, Quintanilla, ShawnT and Wahl, SAGE South Asia Edition, 2017.
- 5. BusinessCommunication: Lesikar, Flatley, Rentz & Pande, 12/e, TMH, 2014.
- 6. CommunicatinginBusiness: Williams, Krizan, Loganand Merrier, Cengage Learning,8/e,2017.
- 7. ContemporaryBusinessCommunication-ScotOber-Biztanntra, 5/e, 2015.
- 8. Advanced BusinessCommunication,Penrose,Rasberry,Myers,5/e,CengageLearning,2004.

WeblinksandVideoLectures(e-Resources):

- 1. <u>https://www.youtube.com/watch?v=yml9dx9nUco</u>
- 2. https://www.edx.org/learn/business-communications
- 3. <u>https://onlinecourses.swayam2.ac.in/imb19_mg14/preview</u>
- 4. <u>https://www.careers360.com/courses-certifications/swayam-communication-courses-brp-org</u>
- 5. <u>http://www.mim.ac.mw/books/Business%20Communication.pdf</u>
- 6. <u>https://2012books.lardbucket.org/pdfs/communication-for-business-success-canadian-edition.pdf</u>
- 7. https://sagepub.libguides.com/c.php?g=964634&p=6968892

4. Syllabus Timeline

S/L	Syllabus Timeline	Description
1	Week 1-2: Introduction	Student will understand the importance of Effective Communication and also understand the types and purpose of the communication. Student will get know the communication structure in organizations.

2023 Scheme - 3rd to 4th Sem Competency Based Syllabi for B.E in CS & BS

2	Week 3-4: Oral Communication	Understand Modes of Oral communication. Student will learn the types of Effective oral communication, Listening Skill: Listening process, approach of listening and how to become good listener.
3	Week 5-6: Written Communication	Understand and using approaches in letter writing process systematically: Understand the 3X3 writing process for business communication Prewriting, Types of Written Communication In business purpose, Letter writing (Recommendation letter, Thank you letter).
4	Week 7-8: Business Reports, Group Communication, Meeting Report.	Understand the objective of report writing. Types of report writing. Writing proposal. Writing memos. Way of managing media. Conference and etc. Group communication: Planning meeting and conducting meeting.
5	Week 9-10: Employment Communication and Presentation	Understand Writing CVs, Group discussion, Interview skills. Understand the Elements of presentation, Designing & Delivering Business Presentations, Advanced Visual Support for managers. Importance of Etiquette Advantage in Managerial Communication.
6	Week 11-12: Interaction and practices	Apply learned concepts and competencies to real-world scenarios. Practice the learned concepts.

5. Teaching-Learning Process Strategies

S/L	TLP Strategies	Description					
1	Lecture Method	Utilize various teaching methods within the lecture format to reinforce competencies.					
2	Interactive Lectures	examples to engage learners actively in the learning process. Encourage l					
3	Role-Playing and Simulations	Use role-playing activities and simulations to provide learners with opportunities to practice communication skills in realistic business scenarios.					
4	Peer Feedback and Peer Review	Encourage peer feedback and peer review activities, where learners provide constructive feedback to their peers on written and oral communication assignments.					
5	Technology Integration	Utilize technology tools and platforms to facilitate learning, such as online discussion forums, video conferencing for virtual presentations and meetings, and multimedia resources for interactive learning experiences.					
6	Active Learning Strategies	ctive Learning Implement active learning strategies such as problem-solving exercises, group					

6. Assessment Details (both CIE and SEE)

Continuous Internal Evaluation:

The minimum CIE marks requirement is 40% of maximum marks in each component.

CIE Split up for Professional Course (PC)

	Components	Number	Weightage	Max. Marks	Min. Marks
(i)	Internal Assessment-Tests (A)	2	50%	25	10
(ii)	Assignments/Quiz/Activity (B)	2	50%	25	10
	Total Mar	50	20		

Final CIE Marks = (A) + (B)

Average internal assessment shall be the average of the 2 test marks conducted.

Semester-End Examination

- 1. Question paper pattern will be ten questions. Each question is set for 20marks. The medium of the question paper shall be English unless otherwise it is mentioned.
- 2. There shall be 2 questions from each module, each of the two questions under a module (with a maximum of 3 sub questions), may have mix of topics under that module if necessary.
- 3. The students have to answer 5 full questions selecting one full question from each module.
- 4. Marks scored will be proportionally scaled down to 50 marks

7. Learning Objectives

2023 Scheme - 3rd to 4th Sem Competency Based Syllabi for B.E in CS & BS

	2023 Scheme '5' to + 'Sem completency Based Synabl for B.E m CS & BS							
S/L	Learning Objectives	ives Description						
	Understanding	Explain the fundamental principles and theories of communication.						
1	Communication	Identify the elements of the communication process and their roles in						
	Principles	effective communication.						
2	Written	Write clear, concise, and professional business documents, such as						
2	Communication Skills	emails, memos, reports, and proposals.						
3	Verbal Communication	Deliver effective and encoded and eitches						
3	Skills	Deliver effective oral presentations, speeches, and pitches.						
4	Interpersonal	Build and maintain positive relationships with colleagues, clients, and						
4	Communication Skills	stakeholders.						
5	Communication in	Collaborate effectively in team settings, communicating ideas, sharing						
5	Teams and Groups	information, and resolving conflicts.						
6	Technology and Digital	Utilize communication technologies effectively, including email, instant						
6	Communication Skills	messaging, video conferencing, and collaboration tools.						

8. Course Outcomes (COs) and Mapping with POs/ PSOs Course Outcomes (COs)

COs	Description					
M23BCB405.1	Apply different communication skills to become successful managers.					
M23BCB405.2	Examine the mechanics of writing business letters, proposals, and reports to meet the					
	challenges in competitive business environment.					
M23BCB405.3	Evaluate the business situations using communication theories and practices to bring					
	improvement into the corporate situations.					
M23BCB405.4	Develop the art of interpersonal communication and social media usage to communicate					
	business situation.					

CO-PO-PSO Mapping

COs/POs	PO1	PO2	PO3	PO4	PO5	PO6	PO7	PO8	PO9	PO10	PO11	PO12	PSO1	PSO2
M23BCB405.1	3	-	-	-	-	-	-	-	-	-	-	3	3	3
M23BCB405.2	-	2	-	-	-	-	-	-	-	-	-	3	3	3
M23BCB405.3	-	-	3	-	-	-	-	-	-	-	-	3	3	3
M23BCB405.4	-	-	3	-	-	-	-	-	-	-	-	3	3	3
M23BCB405	3	2	3	-	-	-	-	-	-	-	-	3	3	3

9. Assessment Plan

Continuous Internal Evaluation (CIE)

		Sintinuous miternui			
	CO1	CO2	CO3	CO4	Total
Module 1	10				10
Module 2		10			10
Module 3			10		10
Module 4				10	10
Module 5	2	3	2	3	10
Total	12	13	12	13	50

Semester End Examination (SEE)

	CO1	CO2	CO3	CO4	Total
Module 1	20				20
Module 2		20			20
Module 3			20		20
Module 4				20	20
Module 5	5	5	5	5	20

Department of Computer Science & Business System, MIT Mysore

2023 Scheme - 3rd to 4th Sem Competency Based Syllabi for B.E in CS & BS

Total	25	25	25	25	100

Conditions for SEE Paper Setting:

Each module of SEE question paper should be allocated with questions for 20% of the total SEE marks

10. Future with this Subject

Digital Transformation: As organizations continue to embrace digital transformation, business communication will increasingly rely on digital platforms, tools, and technologies. This includes email, instant messaging, video conferencing, collaboration software, and social media platforms.

Remote and Hybrid Work: The rise of remote and hybrid work models necessitates effective virtual communication strategies. Businesses will need to adapt their communication practices to accommodate distributed teams, remote collaboration, and flexible work arrangements.

Multimodal Communication: Business communication will become more multimodel; incorporating various communications channels and formats to accommodate diverse preferences and needs. This includes written communication, verbal communication, visual communication, and multimedia communication.

Emphasis on Soft Skills: Soft skills such as empathy, emotional intelligence, and interpersonal communication will become even more valuable in the future of work. Businesses will prioritize hiring and developing employees with strong communication and interpersonal skills.

4 th	Semester

Professional Course Lab (PCL) ANALYSIS & DESIGN OF ALGORITHMS LABORATORY

M23BCSL406

1. Prerequisites

S/L	Proficiency	Prerequisites
1	Knowledge of Algorithms	Students should have a good grasp of fundamental algorithms and data structures. This includes understanding sorting algorithms (like bubble sort, merge sort, quicksort), searching algorithms (linear search, binary search), and data structures (arrays, linked lists, trees, graphs).
2	Programming Proficiency	Proficiency in a programming language is essential. Most often, labs might require programming in languages like C, C++, Java, Python, or similar. Students should be comfortable with implementing algorithms and data structures in at least one of these languages.
3	Mathematical Foundations	A strong foundation in discrete mathematics is beneficial. Topics such as combinatorics, probability, graph theory, and basic number theory are often used in the analysis of algorithms. Understanding mathematical concepts allows students to analyze algorithm efficiency and correctness rigorously.
4	Algorithm Analysis	Understanding how to analyze the time complexity (Big-O notation) and space complexity of algorithms is crucial. This involves being able to predict and evaluate the efficiency of algorithms based on their input size.
5	Basic Data Structures	Familiarity with common data structures (arrays, linked lists, stacks, queues, trees, graphs) and their operations (insertion, deletion, traversal) is necessary. Labs might involve implementing algorithms that utilize these data structures effectively.

2. Competencies

S/L	Competency	Description
1	Foundational Algorithmic Analysis and Design	 Knowledge of Algorithms: Understanding the fundamentals of the analysis of algorithm efficiency and learn to conduct mathematical analysis for both non-recursive and recursive algorithms. Understanding basic algorithmic strategies and their applications to simple problem-solving scenarios. Skills: Able to evaluate algorithm performance using analysis frameworks, asymptotic notations, and efficiency classes. Attitudes: Critical and analytical attitude and adopt a thorough and detail-oriented mindset to analyze more complex scenarios.
2	Algorithmic Strategy and Problem- Solving	 Knowledge:Gain insights into solving complex problems through comprehensive, albeit computationally expensive, methods. Understanding how to reduce problem size to achieve solutions efficiently. Imparting knowledge on breaking down problems into smaller, more manageable sub problems, solving them independently, and combining their solutions. Skills: Develop skills in systematically exploring all possible solutions to find the optimal one. Ability to simplify complex problems by reducing their size. Proficiency in breaking down problems into smaller sub problems, solving them independently, and efficiently combining the results. Attitudes: Analytical thinking and adaptability, step-by-step problem-solving mentality
3	Algorithm Optimization	 Knowledge: Understanding of advanced optimization algorithms. Learn to balance and optimize the use of computational resources. Skills: Efficient organization and manipulation of optimize algorithm performance. Ability to analyze and optimize algorithms by making strategic tradeoffs between memory usages and processing speed. Attitudes: Analytical thinking and adaptability, step-by-step problem-solving mentality
4	Algorithmic Problem- Solving and	Knowledge: Understanding the construction of optimal solutions by making locally optimal choices at each step, enabling efficient problem-solving in various domains. Skills: Proficiency in applying algorithms real time problems.



	Optimization	Ability to make locally optimal choices at each step to construct globally optimal								
		solutions, enhancing their problem-solving skills across various domains, including								
		graph theory and data compression.								
		Attitudes: Problem-solving skills and ability to optimize solutions by breaking								
		down complex problems into smaller sub problems.								
		Strategic decision-makingandefficiency.								
		Knowledge:Understanding the theoretical boundaries of algorithmic efficiency and								
Advanced the inherent difficulty of certain types of computational problems.										
	5 Solving and Skills: Critical thinking skills to understand the theoretical boundaries computational problem-solving, as well as the ability to analyze the complexity									
5										
	Algorithmic	problems.								
	Analysis	Attitudes: Perseverance and adaptability, to tackle challenging problems through								
		iterative exploration, strategic optimization.								

3. Syllabus

	Analysis &	Design of Algorithms Labor SEMESTER – IV	ratory						
Cou	ırse Code	M23BCSL406	CIE Marks	50					
Nui	mber of Lecture Hours/Week(L: T: P:	(0:0:2:0)	SEE Marks	50					
S)									
Total Number of Lecture Hours24 HoursTotal Marks100									
Cre	dits	01	Exam Hours	03					
Co	 arse objectives: This course will enable To design and implement various a to address different computationa To apply diverse design strategies f To Measure and compare the persuitability for specific tasks. 	llgorithms in C/C++ program l challenges. For effective problem-solving.		-					
		ACTICAL COMPONENT							
L		e programs in C Programming							
1.	Design and implement C/C++ Progr undirectedgraphusingKruskal'salgorith	m.							
2.	Design and implement C/C++ Progr undirectedgraphusingPrim'salgorithm.	am to find Minimum Cost	Spanning Tree of a gi	ven connected					
3.	DesignandimplementC/C++Programto DesignandimplementC/C++Programto			rithm.					
4.	DesignandimplementC/C++Programto connectedgraphtootherverticesusingDi	1 0	vertexinaweighted						
5.	DesignandimplementC/C++Programto								
6.	DesignandimplementC/C++Programto			ngmethod.					
7.	DesignandimplementC/C++Programto problemsusinggreedyapproximationme		ntinuousKnapsack						
8.	DesignandimplementC/C++Programto equaltoagivenpositiveintegerd.	findasubsetofagivensetS={sl,	s2,.,sn}ofnpositiveinteg	erswhosesumis					
9.	Design and implement C/C++ Progra method and compute its time co andrecordthetimetakentosort.Plotagrap	mplexity. Run the program hofthetimetakenversusn.Thee	n for varied values						
10	fromafileorcanbegeneratedusingtherandomnumbergenerator. Design and implement C/C++ Program to sort a given set of n integer elements using Quick Sortmethod and compute its time complexity. Run the program for varied values of n> 5000 andrecordthetimetakentosort.Plotagraphofthetimetakenversusn.Theelementscanberead fromafileorcanbegeneratedusingtherandomnumbergenerator.								
11	Design and implement C/C++ Program and compute its time complexi andrecordthetimetakentosort.Plotagrap fromafileorcanbegeneratedusingtheran	n to sort a given set of n integ ty. Run the program for hofthetimetakenversusn.Thee domnumbergenerator.	or varied values of lementscanberead						
12	DesignandimplementC/C++Programfo	rNQueen'sproblemusingBack	tracking.						

4.	Syllabus Timeline	
S/L	Syllabus Timeline	Description
1	Week 1-2:	Program1, Program2.
2	Week 3-4:	Program3, Program4.
3	Week 5-6:	Program5, Program6.
4	Week 7-8:	Program7, Program8.
5	Week 9-10:	Program9, Program10.
6	Week 11-12:	Program11, Program12.

5. Teaching-Learning Process Strategies

S/L	TLP Strategies:	Description
1	Interactive Lectures	Use interactive lectures to introduce new concepts. Incorporate questions and discussions to engage students.
2	Coding Sessions:	Demonstrate the implementation of different algorithms live, showing step-by- step coding and debugging.
3	Lab Exercises	Design lab exercises that require students to implement and manipulate data structures.
4	Coding Assignments	Assign regular coding tasks that reinforce lecture material and provide practical experience.
5	Group Projects	Encourage students to work in groups for larger projects, fostering teamwork and collaborative problem-solving.
6	Code Documentation	Practice writing clear and comprehensive documentation for all coding assignments and projects.

6. Assessment Details (both CIE and SEE)

Marks distribution for Program based Practical Course for CIE

Sl. No.	Description	% of Marks	In Marks
1	Observation, write-up, algorithm/program/execution	80% of the maximum	80
2	Viva-Voce	20% of the maximum	20
	Total	100%	100

Marks scored by the student for 100 are scaled down to 50 marks.

SEE for practical Course (Irrespective of Experiment or program based):

1. SEE marks for practical course shall be 50 marks

2. Marks distribution for Experiment based Practical Course for Final CIE

SL. No.	Description	% of Marks	Marks
1	Write-up, Procedure	20%	20
2	Conduction and result	60%	60
3	Viva-Voce	20%	20
	Total	100%	100

2. See for practical course is evaluated for 100 marks and scored marks shall be scaled down to 50 marks.

3. Change of experiment/program is allowed only once and 20% marks allotted to the procedure/write-up part to be made zero.

4. Duration of SEE shall be 3 hours

7. Learning Objectives

S/L	Learning Objectives	Description								
1	Understanding Algorithm Fundamentals	Students will comprehend the definition and significance of algorithms in problem-solving.								
2	Analyzing Algorithm Efficiency	Students will apply a structured framework to assess algorithmic performance in terms of time and space complexity.								

3	Mastering Brute Force Approaches	Students will gain proficiency in implementing and evaluating brute force algorithms like Selection Sort, Bubble Sort, and Sequential Search.
4	Exploring Various Algorithmic Strategies	Students will explore and apply strategies like Merge Sort, Insertion Sort, Balanced Search Trees, and Heapsort.
5	Advanced Algorithmic Techniques	Students will gain expertise in implementing Dynamic Programming algorithms for problems like the Knapsack Problem, and Greedy Method for tasks like Prim's Algorithm and Huffman Trees
6	Understanding Algorithmic Limitations and Coping Strategies	Students will identify limitations of algorithms including NP-Completeness, and apply coping strategies like Backtracking, Branch-and-Bound, and Approximation Algorithms
7	Synthesizing Knowledge and Applying in Problem Domains	Students will synthesize their understanding of various algorithmic techniques to tackle complex problems in real-world scenarios, demonstrating proficiency in algorithm design and analysis.

8. Course Outcomes (COs) and Mapping with POs/ PSOs

Course Outcomes (COs)

Course Outcome	s (COS)							
Cos	Description							
M23BCSL406.1	Develop programs to solve computational problems using suitable algorithm design							
	strategy.							
M23BCSL406.2	Compare algorithm design strategies by developing equivalent programs and observing							
	running times for analysis (Empirical).							
M23BCSL406.3	Make use of suitable integrated development tools to develop programs							
M23BCSL406.4	Choose appropriate algorithm design techniques to develop solution to the computational							
	and complex problems.							
M23BCSL406.5	Demonstrate and present the development of program, its execution and running time(s) and							
	record the results/inferences							

CO-PO-PSO Mapping

COs/POs	PO1		PO3	PO4	PO5	PO6	PO7	PO8	PO9	PO10	PO11	PO12	PSO1	PSO2
M23BCSL406.1	3												3	3
M23BCSL406.2	3												3	3
M23BCSL406.3		3											3	3
M23BCSL406.4			3										3	3
M23BCSL406.5			3	3	3								3	3
M23BCSL406	3	3	3	3	3								3	3

9. Assessment Plan

Continuous Internal Evaluation (CIE)

	CO1	CO2	CO3	CO4	CO5	Total
Program 1 to 10	15	5	10	5	15	50
Total	15	5	10	5	15	50

Semester End Examination (SEE)

	CO1	CO2	CO3	CO4	CO5	Total
Program 1 to 10	30	10	20	10	30	100
Total	30	10	20	10	30	100

Conditions for SEE Paper Setting:

Each module of SEE question paper should be allocated with questions for 20% of the total SEE marks

10. Future with this Subject

The future of data structures lab focuses on equipping students with:

Comprehensive Analysis: Develop a thorough understanding of the characteristics, advantages, and disadvantages of various linear (arrays, linked lists, stacks, queues) and non-linear (trees, graphs) data structures.

Practical Demonstration: Illustrate and implement the functioning of different data structures, showcasing their operations and practical applications in real-world scenarios.

Algorithm Application: Select and employ the most suitable searching (linear search, binary search) and sorting algorithms (bubble sort, selection sort, insertion sort, quicksort, mergesort, heapsort) based on specific problem requirements.

Real-World Problem Solving: Apply the appropriate data structure to design and implement solutions for real-world problems, ensuring efficiency, scalability, and maintainability.



4 th Semester Engineering Science Course (ES) GRAPH THEORY	M23BCS407A
--	------------

1. Prerequisites

S/L	Proficiency	Prerequisites
1.	Graph Theory	Understandingofgraphs, types of graphs and graph IsomorphismVertex and degree of graph
2.	Linear algebra	Familiarity with linear algebra and basic counting methods such as binomial coefficient is assumed
3.	Combinatorics & Discrete Mathematics	Basic knowledge of combinatorics, probability theory and types of functions
4.	BasicUnderstandingTress and Algorithm	Basicunderstandingof writing Algorithms
5.	FundamentalMathematics Knowledge	Knowledge of basic algebraic mathematics like union intersections permutations and combinations and binomial Theorem.
6.	BasicUnderstandingGenerating Function	Knowledge of generating functions and calculationtechniques, Partitions of Integers
7.	FundamentalMathematics Knowledge	Knowledge of basic Mathematics in solving First Order Linear Recurrence Relation, The Second Order Linear Homogeneous Recurrence Relation with Constant Coefficients
8.	Graph Theory	Understandingofgraphs, types of graphs and graph Isomorphism Vertex and degree of graph
9.	Linear algebra	Familiarity with linear algebra and basic counting methods such as binomial coefficient is assumed
10.	Previous Coursework	Completion of introductory courses in Basic electronics or a related field

2. Competencies

S/L	Competency	KSA Description
1	Graph Theory	 Knowledge:Graphs, Euler Trails and Circuits and Hamilton paths Knowledge of Graph Colouring and directed graph Skills:Ability to apply graph theory can describe the structure of the circuit by using a directed graph Attitudes:Appreciation for the importance of graph theory in Modeling transportation Network Analysis,
2	Trees & Optimization and Matching	Knowledge: UnderstandingShortestPathAlgorithm, Prefix code Skills: Designing Dijkstra''sShortestPathAlgorithm,MinimalSpanningThe algorithms of Kruskal and Prim, circuits. Attitudes: AppreciationfortheroleofShortestPathAlgorithminTransport Networks
3	Fundamental Principles of Counting	Knowledge:Understanding of Rules of Sum and Product Skills:Permutations and Combinations, Binomial Theorem Attitudes:Valuing the importance of Permutations and Combinations to create strong passwords and secure system
4	Knowledge: Understanding the Calculational Techniques, Partitions of Integer summation operator	
5	Recurrence Relations	Knowledge: UnderstandingFirst and Second Order Linear Recurrence Relation Skills: Recurrence relations are used to reduce complicated problems to an iterative process based on simpler version of the problem Attitudes: Learning of analysis of Algorithm

3. Syllabus

Graph Theory



2023 Scheme - 3 rd to 4 th Sem Cor	npetency Based S	vllabi for B.E in (CS & BS
--	------------------	---------------------	---------

Total M Credits Course 1. A	e Code er of Lecture Hours/Week(L: T: P: S Number of Lecture Hours	SEMESTER - IV M23BCS407A (3:0:0:0)	CIE Marks	50
Number Total M Credits Course 1. A	er of Lecture Hours/Week(L: T: P: S			50
Total M Credits Course 1. A		(0.0.0.0)	SEE Marks	50
Credits Course 1. A	amour of Beetare Hours	40 Hours	Total Marks	100
Course 1. A	5	03	Exam Hours	03
1. A	e objectives: This course will enabl			
ај 3. Т	Appreciate the definition and basics of f planarity and coloring of a graph Inderstand the definition of a tree pplications of graph theory to netwo to give the learner a broad exposur computer Science application	of graphs along with type e and learn its applice rk flows	ations to fundamental cir	cuits. Know the
		Module -1		
and Gr Graph Trees: Codes.	uction to Graph Theory: Definition raph Isomorphism, Vertex Degree, I Colouring, and Chromatic Polynom Definitions, Properties, and Exam Optimization and Matching: Dijl hms of Kruskal's and Prim, Transpo	Euler Trails and Circuits, ials. Directed graphs and Module -2 ples, Routed Trees, Tre cstra''s Shortest Path A	Planar Graphs, Hamilton their properties. es and Sorting, Weighted lgorithm, Minimal Spann	Paths and Cycles, Trees and Prefix ing Trees – The
_		Module -3		
Binom Inclusi Gener	mental Principles of Counting: The ial Theorem, Combinations with R on and Exclusion, Generalizations of ating Functions: Introductory E ons of Integers, the Exponential Gen	e Rules of Sum and P epetition.The Principle of f the Principle, Module -4 xamples, Definition an	f Inclusion and Exclusion d Examples – Calculati	: The Principle of
1 urtitio	sits of integers, the Exponential Sen	-	initiation operator.	
Recurr Genera Text 1. R 2. N Refer 1. 2. 3. 4.	ence Relations: First Order Linea ence Relation with Constant Coeffi- ting Functions. Books: alph P. Grimaldi: Discrete and Com- arasingh Deo: Graph Theory with A renceBooks Kenneth H Rosen: Discrete Mather Edition, 2009. D.S. Chandrasekharaiah: Graph The Chartrand Zhang: Introduction to G Richard A. Brualdi: Introductory Co- Geir Agnarsson & Raymond Geenlay	cients, The Non-homoge binatorial Mathematics, 3 pplications to Engineerin natics & its Applications eory and Combinatorics, raph Theory, TMH, 2006 ombinatorics, 4th Edition	Sth Edition, Pearson Education 5th Edition, Pearson Education and Computer Science. 2 55 with Combinatorics and Comprism, 2005. 56. 57, Pearson Education, 2004.	n. The Method of tion, 2004. 2016. Graph Theory. 6th
4. Svll	abus Timeline			
S/L	Syllabus Timeline		Description	
1	Week 1-2:Definition and properties of a Graph	Complements Graph Isomorphism, V Planar Graphs, Hamilt Graph Coloring and C Directed graphs and th	ies of a graph, sub graph, a Vertex Degree, Euler Trails on Paths and Cycles hromatic Polynomials leir properties.	and Circuits
2	Week 3-4: Trees and Optimization and Matching:	Sorting Weighted Trees and P Optimization and Mate Minimal Spanning Tre Transport Networks	erties of tress, Routed Trees refix Codes. ching- Dijkstra"s Shortest I ees – The algorithms of Kru eorem. Matching Theory.	Path Algorithm,



3	Week 5-6:The Rules of Sum and ProductFundamental Principles of Counting &Permutations, CombinationsThe Principle of Inclusion and ExclusionThe Principle of Inclusion Generalizations of the Principle,	
4	Week 7-8: Generating Functions:	Generating Functions- Introductory Examples Definition and Examples – Calculation Techniques Partitions of Integers Exponential Generating Function The Summation Operator.
5	Week 9-10: Recurrence Relations	First Order Linear Recurrence Relation The Second Order Linear Recurrence Relation Homogeneous Recurrence Relation with Constant Coefficients The Non-homogeneous Recurrence Relation The Method of Generating Functions.
6	Week 11-12: Integration and Practical Applications	Apply learned concepts and competencies to real-world scenarios. Hands-on practice

2023 Scheme - 3rd to 4th Sem Competency Based Syllabi for B.E in CS & BS

5. Teaching-Learning Process Strategies

S/L	TLP Strategies:	Description
1	Lecture Method	Utilize various teaching methods within the lecture format to reinforce competencies.
2	Video/Animation	Incorporate visual aids like videos/animations to enhance understanding of graph theory concepts.
3	Collaborative Learning	Encourage collaborative learning for improved competency application.
4	Higher Order Thinking (HOTS) Questions:	Pose HOTS questions to stimulate critical thinking related to each competency.
5	Problem-Based Learning (PBL)	Implement PBL to enhance analytical skills and practical application of competencies
6	Multiple Representations	Introduce topics in various representations to reinforce competencies
7	Real-World Application	Discuss practical applications to connect theoretical concepts with real- world competencies.
8	Flipped Class Technique	Utilize a flipped class approach, providing materials before class to facilitate deeper understanding of competencies
9	Programming Assignments	Assign programming tasks to reinforce practical skills associated with competencies.

6. Assessment Details (both CIE and SEE) Continuous Internal Evaluation:

The minimum CIE marks requirement is 40% of maximum marks in each component.

CIE Split up for Engineering Science Course (ES)

	Components	Number	Weightage	Max. Marks	Min. Marks
(i)	Internal Assessment-Tests (A)	2	50%	25	10
(ii)	Assignments/Quiz/Activity (B)	2	50%	25	10
	TotalMar	ks		50	20

FinalCIEMarks = (A) + (B)

Average internal assessment shall be the average of the 2 test marks conducted.

Semester-End Examination

1. Question paper pattern will be ten questions. Each question is set for 20marks. The medium of the question paper shall be English unless otherwise it is mentioned.

- 2. There shall be 2 question from each module, each of the two questions under a module (with a maximum of 3 sub questions), may have mix of topics under that module if necessary.
- 3. The students have to answer 5 full questions selecting one full question from each module.
- 4. Marks scored will be proportionally scaled down to 50 marks

7. Learning Objectives

S/L	Learning Objectives	Description
1	UnderstandingDefinitions and types of Graphs	Students will learn Use Graph theory in modeling transportation networks, including road networks, railway systems, and flight routes. Traffic optimization and resource allocation by analyzing the connectivity and distances between locations within the network.
2	Designing Huffman Coding	Studentswilllearntodesign the Huffman code with the help of trees, routed tress and Prefix codes
3	Proficiency inPrefix code	Students will become proficient in writing Prefix code, Dijkstra's Shortest path algorithm and the algorithms of kruskal and prism
4	Project-BasedLearning	Through hands-on projects, students will apply their knowledge of Make use Dijkstra's Shortest path algorithm, transport networks.
5	Collaboration and Communication Skills	Students will work collaboratively in teams on design projects, enhancing their ability to communicate effectively, share ideas, and solve problems collectively.
6	Ethical and Professional Responsibility	Students will understand the ethical and professional responsibilities associated with digital design, including respecting intellectual property rights, ensuring design reliability and security, and adhering to industry standards and best practices.

8. Course Outcomes (COs) and Mapping with POs/ PSOs Course Outcomes (COs)

COs	Description
M23BCS407A.1	Apply the concepts of graph theory, trees, generating functions and recurrence relation to
	solve engineering problems.
M23BCS407A.2	Analyze Computer Science Engineering application problems through Dijkstra's Shortest
	path algorithm, recurrence relation.
M23BCS407A.3	Demonstrate an understanding of the fundamental concepts of graph theory, digraphs, trees,
	finding Paths and cycles, weighted graphs matching and graph coloring.
CO-PO-PSO Ma	pping

COs/POs	PO1	PO2	PO3	PO4	PO5	PO6	PO7	PO8	PO9	PO10	PO11	PO12	PSO1	PSO2
M23BCS407A.1	3	-	-	-	-	-	-	-	-	-	-	-	3	-
M23BCS407A.2	-	3	-	-	-	-	-	-	-	-	-	-	3	-
M23BCS407A.3	3	-	-	-	-	-	-	-	-	-	-	-	-	3
M23BCS407A	3	3	-	-	-	-	-	-	-	-	-	-	3	3

9. Assessment Plan

	Continuous Ir	nternal Evaluation (CIE)				
	CO1	CO2	CO3	Total			
Module 1	2	5	3	10			
Module 2	2	5	3	10			
Module 3	2	5	3	10			
Module 4	2	5	3	10			
Module 5	2	5	3	10			
Total	10	25	15	50			
	Semester End Examination (SEE)						
	C01	CO2	CO3	Total			
Module 1	4	10	6	20			
Module 2	4	10	6	20			
Module 3	4	10	6	20			



2023 Scheme - 3rd to 4th Sem Competency Based Syllabi for B.E in CS & BS

Module 5 4 10 6	20	6	10	4	Module 4
Widdule 5 4 10 0	20	6	10	4	Module 5
Total 20 50 30	100	30	50	20	Total

Conditions for SEE Paper Setting:

Each module of SEE question paper should be allocated with questions for 20% of the total SEE marks

10. Future with this Subject

The "Graph Theory" course in the fourth semester of the B.E program lays a strong foundation for several future courses in the undergraduate program. The contributions of this subject extend across various areas, enhancing the students' understanding and skills in the field of networks. Here are some notable contributions

Cryptography: The course contributes to the understanding of algorithms using paths in any graph and block encryption algorithms using directed graphs an encryption method in which a graph is the key. Encryption is done by charting a path on that graph. A sequence of vertices in the path of the key graph forms the plain text. A sequence of edges between those vertices forms the cipher text. The girth of a simple graph G is the length of its shortest cycle. Simple graphs of large girth turn out to be useful in networking, error correction theory, Cryptography and other problems of Computer Science.

Computer Engineering: Shortest path algorithms have many applications. As noted earlier, mapping software like Google or Apple maps makes use of shortest path algorithms. They are also important for road network, operations, and logistics research. Shortest path algorithms are also very important for computer networks, like the Internet.

Discrete Mathematics: The discrete nature of sequences prevents us from using calculus on sequences. A generating function is a continuous function associated with a given sequence. For this reason, generating functions are very useful in analyzing discrete problems involving sequences of numbers or sequences of functions. Find a closed formula for a sequence given in a recurrence relation. For example, consider Fibonacci numbers. Find recurrence relations for sequences—the form of a generating function

Industry Applications: Permutations and Combinations help the management of a company make decisions by minimizing the variables in selecting the profitable option from the available objects to proceed with business activities. The study of permutation and combination is essential in developing games or scenario-based activities as it allows game developers to understand the possibilities of certain events occurring within the game or activity

4 th Semester	Engineering Science Course (ES) LINEAR ALGEBRA	M23BCS407B
--------------------------	---	------------

1. Prerequisites

S/L	Proficiency	Prerequisites
1.	Vector Algebra	Understanding of Vector Algebra.
2.	Matrix Theory	Knowledge of matrix theory to perform row operations on matrices and find bases and dimension of vector spaces and analyze whether a system is consistent or in consistent and its solution is unique or infinite.
3.	Calculus	ProficiencyinCalculus to mapping known as a linear map is one that maintains the addition and multiplication of vectors throughout the process.
4.	Group Theory	Familiar with real and complex numbers, and understand the concept of functions.
5.	Fundamental Mathematics Knowledge	Knowledge of addition, multiplications, matrix multiplications. Knowledge of Represent a system in the form of linear equations.
6.	Previous Course work	Completion of introductory courses in LinearAlgebra or a related field

2. Competencies

2. CC S/L	Competency	KSA Description
1	Linear Equations	 Knowledge: Understanding Linear equations, Matrix Operations, LU-decomposition Skills: Ability to apply matrix operations to solve the system of equations Attitudes: Appreciation for represent a system in the form of linear equations
2	VectorSpaces	Knowledge: Vector spaces, subspaces, Bases and DimensionSkills: Identify vector spaces and subspacesAttitudes: Appreciation for perform row operations on matrices and find bases and dimension of vector spaces.
3	Linear Transformations	 Knowledge: Algebra of Linear Transformation, Inverse of a linear transformation Skills: Apply Linearly transform the system from one dimension to another and represent the pertinent linear transformation in matrix form. Attitudes: Linearly transform the system from one dimension to another and represent the pertinent linear transformation in matrix form.
4	InnerProductSpaces	Knowledge:Orthogonal sets, Gram-Schmidt ProcessSkills:Analyze image and signal processing problemsAttitudes:AppreciationforAnalyzeimageandsignalsignalprocessing problems
5	SymmetricMatricesand QuadraticForms	 Knowledge: Matrix Operations, Diagonalizations, Quadratic forms Skills: Singular value decomposition for problems arising in power/control system analysis, signals and systems Attitudes:Solving singular value decomposition for problems arising in power/control system analysis, signals and systems

3. Syllabus

Linear Algebra SEMESTER – IV				
Course Code	M23BCS407B	CIE Marks	50	
Number of Lecture Hours/Week(L: T: P: S)	(3:0:0:0)	SEE Marks	50	
Total Number of Lecture Hours	40 Hours	Total Marks	100	
Credits	03	Exam Hours	03	
Course objectives: This course will enable students to:				
1. Represent a system in the form of linear equations.				

Department of Computer Science & Business System, MIT Mysore

- 2. Find the solution of the system of linear equations using matrix operations.
- 3. Identify vector spaces and subspaces.
- 4. Transform a vector space of one dimension into another.
- 5. Factorize a given matrix using different methods.

Module -1

Fields; system of linear equations, and its solution sets; elementary row operations and echelon forms; matrix operations; invertible matrices, LU-decomposition.

Module -2

Vector Spaces: Vector spaces; subspaces; bases and dimension; coordinates; summary of row-equivalence; computations concerning subspaces.

Module -3

Linear Transformations: Linear transformations; algebra of linear transformations; isomorphism; representation of transformations by matrices; linear functional; inverse of a linear transformation.

Module -4

Inner Product Spaces: Inner products; inner product spaces; orthogonal sets and projections; Gram-Schmidt process; QR-factorization.

Module -5

Symmetric Matrices and Quadratic Forms: Diagonalization; quadratic forms; constrained optimization; Singular value decomposition.

Text Books:

David C. Lay, "Linear Algebra and its Applications," 3rd edition, Pearson Education (Asia) Pte. Ltd, 2005.
 Kenneth Hoffman and Ray Kunze, "Linear Algebra," 2nd edition, Pearson Education (Asia) Pte. Ltd/2004.
 ReferenceBooks

1. Bernard Kolman and David R. Hill, "Introductory Linear Algebra with Applications", Pearson Education (Asia) Pte. Ltd, 7th edition, 2003.

2. Gilbert Strang, "Linear Algebra and its Applications", 3rd edition, Thomson Learning Asia, 2003

4. Syllabus Timeline

S/L	Syllabus Timeline	Description
0/11	Week 1-2: Linear	Introduction to Fields System of linear equations and its solution
	Equations	Sets- elementary row operations and echelon forms
1	- Junions	Matrix operations
-		Invertible matrices
		LU-decomposition
	Week 3-4:	Introduction to Vector spaces and subspaces
	Vector Spaces	Bases and dimension
2	ľ	Coordinates; summary of row-equivalence
		Computations concerning subspaces.
		Worked problems
	Week 5-6:	Linear transformations; algebra of linear transformations
	Linear Transformations:	Isomorphism; representation of transformations by matrices
3		Linear functional
		Worked problems
		Inverse of a linear transformation
	Week 7-8: Inner Product	Introduction to Inner Product Spaces
	Spaces:	Orthogonal sets and projections
4		Gram-Schmidt process and Worked problems
		QR-factorization.
		Worked problems
	Week 9-10:	Symmetric Matrices and Quadratic Forms
	Symmetric Matrices and	Diagonalization; quadratic forms
5	Quadratic Forms	Worked problems
		Constrained optimization
		Singular value decomposition
6	Week 11-12: Integration and	Apply learned concepts and competencies to real-world scenarios.
U	Practical Applications	Hands-on practice with assignments

5. Teaching-Learning Process Strategies

_		
S/L	TLP Strategies:	Description
1	Lecture Method	Utilize various teaching methods within the lecture format to reinforce competencies.
2	Video/Animation	Incorporate visual aids like videos/animations to enhance understanding of the concepts.
3	Collaborative Learning	Encourage collaborative learning for improved competency application.
4	Higher Order Thinking (HOTS) Questions:	Pose HOTS questions to stimulate critical thinking related to each competency.
5	Problem-Based Learning (PBL)	Implement PBL to enhance analytical skills and practical application of competencies
6	Multiple Representations	Introduce topics in various representations to reinforce competencies
7	Real-World Application	Discuss practical applications to connect theoretical concepts with real-world competencies.
8	Flipped Class Technique	Utilize a flipped class approach, providing materials before class to facilitate deeper understanding of competencies
9	Programming Assignments	Assign programming tasks to reinforce practical skills associated with competencies.

2023 Scheme - 3rd to 4th Sem Competency Based Syllabi for B.E in CS & BS

6. Assessment Details (both CIE and SEE)

Continuous Internal Evaluation:

The minimum CIE marks requirement is 40% of maximum marks in each component.

CIE Split up for Engineering Science Course (ES)

	Components	Number	Weightage	Max. Marks	Min. Marks
(i)	Internal Assessment-Tests (A)	2	50%	25	10
(ii)	Assignments/Quiz/Activity (B)	2	50%	25	10
	TotalMar	50	20		

Final CIE Marks =(A) + (B)

Average internal assessment shall be the average of the 2 test marks conducted.

Semester-End Examination

- 1. Question paper pattern will be ten questions. Each question is set for 20marks. The medium of the question paper shall be English unless otherwise it is mentioned.
- 2. There shall be 2 question from each module, each of the two questions under a module (with a maximum of 3 sub questions), may have mix of topics under that module if necessary.
- 3. The students have to answer 5 full questions selecting one full question from each module.
- 4. Marks scored will be proportionally scaled down to 50 marks.

7. Learning Objectives

S/ L	Learning Objectives	Description
1	UnderstandingLinear Equations, Matrices and Vector Space	Students will learn competence with the basic ideas of linear algebra including concepts of linear systems, independence, theory of matrices, linear transformations, bases and dimension, eigenvalues, eigenvectors and diagonalization.
2	Designing and Analyze the Mathematical Statement	StudentswilllearntoAnalyzewhetherasystemisconsistentorinconsistentanditssol utionisuniqueorinfinite.Designing logical progressions of precise mathematical statements to justify and communicate your reasoning
3	Proficiency in Matrix	Students will become proficient in writing a matrix and Perform row operations on matrices and find bases and dimension of vector space.
4	Project-Based Learning	Through hands-on projects, students will apply their knowledge in techniques of constrained optimization and singular value decomposition for problems arising in power/control system analysis, signals and systems.
5	Collaboration and Communication Skills	Students will work collaboratively in teams on design projects, enhancing their ability to communicate effectively, share ideas, and solve problems collectively.
6	Ethical and Professional Responsibility	Students will understand the ethical and professional responsibilities associated with digital design, including respecting intellectual property rights, ensuring design reliability and security, and adhering to industry

standards and best practices.

6. Course Outcomes (COs) and Mapping with POs/ PSOs

Course Outcomes	(COS)
COs	Description
M23BCS407B.1	Apply the concepts of vector space, linear transformation and inner product space to solve the engineering problem
M23BCS407B.2	Demonstrate the importance of vector space inner, product space and linear transformations in computer science engineering
M23BCS407B.3	Analyze the computer science engineering application problems through linear transformation

CO-PO-PSO Mapping

COs/POs	PO1	PO2	PO3	PO4	PO5	PO6	PO7	PO8	PO9	PO10	PO11	PO12	PSO1	PSO2
M23BCS407B.1	3	-	-	-	-	-	-	-	-	-	-	-	3	-
M23BCS407B.2	-	3	-	-	-	-	-	-	-	-	-	-	-	3
M23BCS407B.3	3	-	-	-	-	-	-	-	-	-	-	-	3	-
M23BCS407B	3	3	-	-	-	-	-	-	-	-	-	-	3	3

9. Assessment Plan

Continuous Internal Evaluation (CIE)

	CO1	CO2	CO3	CO4	CO5	Total
Module 1	2	5	3			10
Module 2	2	5	3			10
Module 3	2	5	3			10
Module 4	2	5	3			10
Module 5	2	5	3			10
Total	10	25	15			50

Semester End Examination (SEE)

	CO1	CO2	CO3	CO4	CO5	Total
Module 1	4	10	6			20
Module 2	4	10	6			20
Module 3	4	10	6			20
Module 4	4	10	6			20
Module 5	4	10	6			20
Total	20	50	30			100

Conditions for SEE Paper Setting:

Each module of SEE question paper should be allocated with questions for 20% of the total SEE marks

10.Future with this Subject

The "Linear Algebra" course in the fourth semester of the B.E program lays a strong foundation for several future courses in the undergraduate program. The contributions of this subject extend across various areas, enhancing the students' understanding and skills in the field of digital systems. Here are some notable contributions:

Data classification in Internet of Things: The amount of information increases explosively in Internet of Things, because more and more data are sensed by large amount of sensors. The explosive growth of information makes it difficult to access information efficiently, so it is an effective method to decrease the amount of information to be transferred on network by text classification. The text classification algorithm based on vector space model. This algorithm improves the feature selection and weighting methods by introducing synonym replacement to traditional text classification algorithms. The experimental results show that the proposed classification algorithm has considerably improved the precision and recall of classification **Image processing:** Matrices are extensively used in image processing for operations such as filtering, smoothing, scaling, and rotating images. In image processing, an image can be represented as a matrix of pixels, where each pixel corresponds to an element in the matrix.

Machine learning and artificial intelligence: Matrices are used in machine learning and artificial intelligence for data representation, modeling, and training of algorithms such as neural networks, support vector machines, and principal component analysis

Data Science: The QR factorization is one of these matrix factorizations that is very useful and has very important applications in Data Science, Statistics, and Data Analysis. One of these applications is the computation of the solution to the Least Squares (LS) Problem. The Gram-Schmidt process is a collection of procedures that converts a collection of linearly independent vectors into a collection of orthonormal vectors that cover the same space as the original set.

Computer Graphics: Linear transformations are widely used in various fields such as computer graphics, where they are essential for rendering 3D objects onto a 2D screen. They are also crucial in solving systems of linear equations, which is a fundamental problem in numerous scientific and engineering disciplines



⊿ th	Semester
4	Semester

Engineering Science Course (ES) STATISTICAL AND NUMERICAL METHODS

M23BCS407C

1. Prerequisites

S/L	Proficiency	Prerequisites
1.	Combinatorics &	Basic knowledge of Combinatorics, probability theory and types of
1.	Discrete Mathematics	functions
2.	Linear algebra	Familiarity with linear algebra and basic counting methods such as binomial coefficient is assumed
3.	Mathematics	ProficiencyinalgebraforBooleanexpressionsimplificationusingK- mapTechniques
4.	FundamentalMathematics Knowledge	Knowledge of basic algebraic mathematics like union intersections permutations and combinations and binomial Theorem.
5.	Relations and Functions	AbilitytoanalyzeCartesian product of set and identify the relations
6.	Algebra	Proficiency in algebraic manipulations, factorization techniques, and solving algebraic equations is necessary for dealing with functions effectively.
7.	Matrices and	While not directly related to functions, knowledge of matrices and
7.	Determinants	determinants can be helpful in certain types of function problems.
8.	Probability and Statistics:	Understanding basic probability concepts and statistics can be useful in certain types of function problems that involve probability distributions or data analysis.
9.	Previous Coursework	Completion of introductory courses in Mathematics or a related field

2. Competencies

S/L	Competency	KSA Description
1.	Random variable and probability distribution	 Knowledge: Understanding the algorithm development, data analysis, machine learning, and simulation modeling. Skills: Applying Probability to analyze data analysis, statistical inference, and machine learning Attitudes: Valuing the importance in decision and estimation problems, and constructs computer algorithms for generating observations from the various distributions
2.	Design of experiments	 Knowledge: Design of experiments, Block Design, Latin square design, Graeco Latin Squares Skills: Usingstatistical theory of the design of experiments Attitudes: AppreciationfortheLatin and Graeco-Latin squares have an important application to the statistical theory of the design of experiments.
3.	Estimation	Knowledge: Statistics Inference, Estimation error-bias Skills: Using point estimate definition is a calculation where a sample statistic is used to estimate or approximate an unknown population parameter Attitudes: Appreciation for analyzing the interval estimation is the use of sample data to estimate an interval of possible values of a parameter of interest.
4.	Reliability Engineering	 Knowledge: Understanding of Concepts of Reliability, Reliability of systems Skills: Applying Reliability engineering can be applied to many business functions, from design to maintenance Attitudes: Valuing the importance of reliability is a critical factor that focuses on the ability of a system, product, or process to perform its intended functions without malfunctioning or breaking down consistently.
5.	Stochastic Process	 Knowledge: Markov chain and related problems. Queuing theory- Poisson queuing system, Skills: ApplyingStochastic Process to analyze Image Processing, Neuroscience, Bio Informatics, Financial Management, Statistics Attitudes: Valuing the importance of Stochastic Processes in real-time mathematical model of systems which has a continuous random varying nature
6.	M/M/1 and M/M/s queuing	Knowledge: Little law. Discussion of M/M/1 and M/M/s queuing models. Skills: Ability to apply Queuing Theory in model

Department of Computer Science & Business System, MIT Mysore

models.	Attitudes: Valuing the importance of M/M/1 Queue: The M/M/1 queue
	represents a single-server queuing system with Poisson arrivals, exponentially
	distributed service times, and a first-come-first-served discipline.

3. Syllabus

	ll and Numerical Method	S			
Course Code	SEMESTER – IV M23BCS407C	CIE Marks	50		
Number of Lecture Hours/Week(L: T: P: S)	(3:0:0:0)	SEE Marks	50		
Total Number of Lecture Hours	40 Hours	Total Marks	100		
Credits	03	Exam Hours	03		
Course objectives: This course will enable stud					
 To familiarize the important tools of advanced numerical methods required to analyze the engineering problems. Acquire the knowledge of probability and statistics applied in their core domain To apply the knowledge of statistical techniques, stochastic process and queuing theory to offer solutions the engineering problems 					
4. Improve their Mathematical Thinking and		r sustained lifelong lear	ning		
	Module -1		8.		
Probability Distributions : Theoretical distributions: Discrete and continuous random variables Discrete distributions: Geometric distributions, Hyper geometric distribution and Uniform distribution. Continuous distributions: Uniform Distribution, Gamma distributions, t-distribution, F-distribution and chi- square distribution					
square distribution	Module -2				
Design of experiments: Analysis of variar randomized Block Design, Latin square design,		on, completely Rando	omized design,		
	Module -3				
ESTIMATION Parameter estimation-Point an			isk, Method of		
moments, Estimator design approach- Maximus		interval.			
	Module -4				
Reliability Engineering: Concepts of Reliability Availability Function		s, Availability of Mark	covian Systems		
	Module -5				
Stochastic Process: Classification of stochastic Queuing theory- Poisson queuing system, Little					
Text Books:			· ••		
1. K.F. Riley, M.P.Hobson and S.J. Bence, '		r Physics and Engineer	ing",		
 Cambridge University Press 3rd Edition, E. Kreyszig John Wiley & Sons, "Advance" 		ias" 10thEd (Donmint)	2017		
 E. Kreyszig John Wiley & Sons, "Advand T.Veerarajan, "Probability, Statistics and 	Random Process" Tata M	C Graw Hill Co. 3 rd Ed	2017. lition 2016		
References Books	Kalidolli i Tocess , Tata M		111011, 2010.		
	Jumerical Analysis" Duant	ice Hall of India 1th Ed	ition 2011		
 S. S. Sastry, "Introductory Methods of Numerical Analysis", Prentice Hall of India 4th, Edition, 2011. M. K. Jain, S. R. K. Iyengar and R. K. Jain, "Numerical Methods for Scientific and Engineering", 					
 M. K. Jain, S. K. K. Iyengar and R. K. Jain, Numerical Methods for Scientific and Engineering , Computation New Age Int. Publishers 6th Edition, 2014. 					
 Computation New Age Int. Fublishers 0 G.R. Grimmet and D.R. Stirzaker, "Pro 3rd Edition, 2001. 		cesses", Oxford Univer	sity Press		
5. G. Haribaskaran "Probability, Queueing	Theory and Reliability En	gineering			
J. J. Harloaskaran Trobability, Queueing	Theory and Kenability Ell	Smooring			

4. Syllabus Timeline

S/L	Syllabus Timeline Description		
1	Week 1-2: Probability Distributions :	Discrete and continuous random variables Geometric distributions Hyper geometric distribution and Uniform distribution Continuous distributions: Uniform Distribution Gamma distributions, t-distribution F-distribution and chi-square distribution Worked Problems	

2023 Scheme -	- 3 rd to 4 th Sem	Competency Base	ed Syllabi for B	E in CS & BS

		Sem Competency Dased Synabl for B.L in CS & DS
		Analysis of variance, no way classification
		completely Randomized design
2	Week 3-4:	Randomized Block Design
2	Design of experiments:	Latin square design
		Graeco Latin Squares
		Worked Problems
		Parameter estimation-Point and interval
		Estimation error-bias, variance and risk
3	Week 5-6:	Method of moments
3	Estimation	Estimator design approach
		Maximum Likelihood, confidence interval
		Worked Problems
		Concepts of Reliability
		Reliability of systems
4	Week 7-8:	Worked Problems
4	Reliability Engineering	Availability of Markovian
		Systems Availability Function
		Worked Problems
		Classification of stochastic process with examples
		Markov chain and related problems.
5	Week 9-10:	Queuing theory- Poisson queuing system
3	Stochastic Process	Little law and Problems
		Discussion of M/M/1 queuing models.
		Discussion of M/M/s queuing models.
6	Week 11-12: Integration and	Apply learned concepts and competencies to real-world
U	Practical Applications	scenarios. Hands-on practice

5. Teaching-Learning Process Strategies

S/L	TLP Strategies:	Description
1	Lecture Method	Utilize various teaching methods within the lecture format to reinforce competencies.
2	Video/Animation	Incorporate visual aids like videos/animations to enhance understanding of concepts.
3	Collaborative Learning	Encourage collaborative learning for improved competency application.
4	Higher Order Thinking (HOTS) Questions:	Pose HOTS questions to stimulate critical thinking related to each competency.
5	Problem-Based Learning (PBL)	Implement PBL to enhance analytical skills and practical application of competencies
6	Multiple Representations	Introduce topics in various representations to reinforce competencies
7	Real-World Application	Discuss practical applications to connect theoretical concepts with real- world competencies.
8	Flipped Class Technique	Utilize a flipped class approach, providing materials before class to facilitate deeper understanding of competencies
9	Programming Assignments	Assign programming tasks to reinforce practical skills associated with competencies.

6. Assessment Details (both CIE and SEE) Continuous Internal Evaluation:

The minimum CIE marks requirement is 40% of maximum marks in each component.

CIE Split up for Engineering Science Course (ES)

	Components	Number	Weightage	Max. Marks	Min. Marks
(i)	Internal Assessment-Tests (A)	2	50%	25	10
(ii)	Assignments/Quiz/Activity (B)	2	50%	25	10
	TotalMar	50	20		

FinalCIEMarks =(A) + (B)

Average internal assessment shall be the average of the 2 test marks conducted.

Semester-End Examination

- 1. Question paper pattern will be ten questions. Each question is set for 20marks. The medium of the question paper shall be English unless otherwise it is mentioned.
- 2. There shall be 2 question from each module, each of the two questions under a module (with a maximum of 3 sub questions), may have mix of topics under that module if necessary.
- 3. The students have to answer 5 full questions selecting one full question from each module.
- 4. Marks scored will be proportionally scaled down to 50 marks

7. Learning Objectives

S/L	Learning Objectives	Description
1	UnderstandingProbability Distributions	Students will learn to calculate confidence intervals for parameters and to calculate critical regions for hypothesis tests. For univariate data, it is often useful to determine a reasonable distributional model for the data
2	Design of experiments	Students will learn to design of experiments, Block Design, Latin square design, Graeco Latin Squares
3	Proficiency inReliability engineering	Students will become proficient in applied to many business functions, from design to maintenance.
4	Project-BasedLearning	Through hands-on projects, students will apply their knowledge of Make use Estimations and Stochastic process
5	Collaboration and Communication Skills	Students will work collaboratively in teams on design projects, enhancing their ability to communicate effectively, share ideas, and solve problems collectively.
6	Ethical and Professional Responsibility	Students will understand the ethical and professional responsibilities associated with digital design, including respecting intellectual property rights, ensuring design reliability and security, and adhering to industry standards and best practices.

8. Course Outcomes (COs) and Mapping with POs/ PSOs Course Outcomes (COs)

Course Outcome	s (COS)			
COs	Description			
M23BCS407C.1	Apply the concepts of stochastic process Probability Distributions, estimation and design of			
11250054070.1	experiments to solve the engineering problems			
M23BCS407C.2	Demonstrate the importance of Probability Distributions, estimation and stochastic process			
W125DC5407C.2	in Computer Science Engineering			
M23BCS407C.3	Analyze the Computer Science Engineering applications problems through probability,			
WI25DC5407C.5	stochastic process			

CO-PO-PSO Mapping

00101		rr8												
COs/POs	PO1	PO2	PO3	PO4	PO5	PO6	PO7	PO8	PO9	PO10	PO11	PO12	PSO1	PSO2
M23BCS407C.1	3												3	
M23BCS407C.2		3											3	
M23BCS407C.3	3													3
M23BCS407C	3	3											3	3

9. Assessment Plan

		Continuous	Internal Evalua	ition (CIE)		
	CO1	CO2	CO3	CO4	CO5	Total
Module 1	2	5	3			10
Module 2	2	5	3			10
Module 3	2	5	3			10
Module 4	2	5	3			10
Module 5	2	5	3			10
Total	10	25	15			50

Semester End Examination (SEE)

		Bennester	Enu Examinatio			
	CO1	CO2	CO3	CO4	CO5	Total
Module 1	4	10	6			20
Module 2	4	10	6			20

Department of Computer Science & Business System, MIT Mysore

2023 Scheme - 3rd to 4th Sem Competency Based Syllabi for B.E in CS & BS

Module 3	4	10	6		20
Module 4	4	10	6		20
Module 5	4	10	6		20
Total	20	50	30		100

Conditions for SEE Paper Setting:

Each module of SEE question paper should be allocated with questions for 20% of the total SEE marks

10. Future with this Subject

The" Statistical and Numerical Methods" course in the fourth semester of the B.E program lays a strong foundation for several future courses in the undergraduate program. The contributions of this subject extend across various areas, enhancing the students' understanding and skills in the field of digital systems. Here are some notable contributions:

Numerical analysis: The course contributes to the understanding to solves continuous problems using numeric approximation. It involves designing methods that give approximate but accurate numeric solutions, which is useful in cases where the exact solution is impossible or prohibitively expensive to calculate

Telecommunications and Networking: Probability theory is essential in the design and analysis of communication systems, including wireless networks, telecommunications networks, and the internet. It helps in optimizing resource allocation, managing network congestion, and evaluating system performance.

Mathematical Finance: Probability as a subject in and of itself has rarely been truly appreciated by mathematicians in other disciplines. This has gradually changed over the last 50 years, as occasionally brilliant mathematicians' show how it can be used to solve, or to explain, and/or to give intuitive content to thorny mathematical issues. We provide some examples and then give a wild speculation as to where the field, at least in Mathematical Finance, might go in the future.



4 th Semester	Engineering Science Course (ES)	M23BCS407D
4 Semester	VECTOR SPACE AND METRIC SPACE	W125BC5407D

1. Prerequisites

S/L	Proficiency	Prerequisites			
1.	Vector algebra	Understanding Basics of Vector Algebra.			
2.	Matrix Theory	Knowledgeofmatrix theory to perform rowoperationsonmatricesandfindbasesanddimensionofvectorspaces andanalyzewhetherasystemisconsistentorinconsistentandits solutionisuniqueorinfinite			
3.	Calculus	ProficiencyinCalculus to mapping known as a linear map is one that maintains the addition and multiplication of vectors throughout the process.			
4.	Geometry	Basic understanding of programming concepts			
5.	Group Theory	Familiar with real and complex numbers, and understand the concept of functions			
6.	Fundamental Mathematics Knowledge	Knowledge of addition, multiplications, matrix multiplications. KnowledgeofRepresentasystemintheformoflinearequations.			
7.	Previous Coursework	CompletionofintroductorycoursesinLinearAlgebraorarelatedfield			

2. Competencies

	ompetencies								
S/L	Competency	KSA Description							
1.	Vector Space	Knowledge: Vector Spaces, Subspaces, linearly dependence and linearly independence Skills: Identify vector spaces and subspaces Attitudes: Appreciation for perform row operations on matrices and find bases and dimension of vector spaces.							
		Knowledge: Basis and Dimension, Dual Space, Matric Theory							
	Basis and	Skills: Identify the basis and dimension of a vector space							
2.	Dimension	Attitudes: Appreciation for perform row operations on matrices and find basis and							
	2	dimension of vector spaces.							
		Knowledge: Algebra of Linear Transformation, Inverse of a linear transformation							
	Linear	Skills: Apply Linearly transform the system from one dimension to another and							
3.	Transformati	represent the pertinent linear transformation in matrix form.							
	ons	Attitudes: Linearly transform the system from one dimension to another and represent the							
		pertinent linear transformation in matrix form.							
	Denumerable	Knowledge:Open set and closed set. Heine-Borel Theorem for closed and bounded							
4.	and non-	intervals. Bolzano Weirstrass Theorem							
4.	Denumerable	Skills: Provides a useful tool to find a measurable subset of Euclidean space							
	sets	Attitudes: Appreciation for finding the measurable subset							
		Knowledge: Interior, closure and boundary of a set-in metric spaces							
5.	Metric	Skills: Finding the similarity measure and distance-based algorithms.							
э.	Space	Attitudes: Appreciation for Analyze similarity measure and distance-based							
		algorithms							

3. Syllabus

Vector Space and Metric Space SEMESTER – IV					
Course Code	M23BCS407D	CIE Marks	50		
Number of Lecture Hours/Week(L: T: P: S)	(3:0:0:0)	SEE Marks	50		
Total Number of Lecture Hours	40 Hours	Total Marks	100		
Credits 03 Exam Hours 03					
Commo al institute This second will each here	1				

Course objectives: This course will enable students to:

- 1. Identify vector spaces and subspaces.
- 2. Find the solution of the system of linear equations using matrix operations.
- 3. Transform a vector space of one dimension into another.
- 4. Factorize a given matrix using different methods.

5. Identify the metric system and interpret the example of metric space

Module -1

Definition and examples of vector spaces, subspaces of a vector space and the quotient space, Linearly dependence and linearly independence of a set of vectors, Linear span, Exercises and examples based on these concepts.

Module -2

Basis and dimension of a vector space, isomorphic vector spaces, finite and infinite dimensional vector spaces with plenty of examples, Dual space of a finite dimensional vector space-definition and examples, Dimension of dual space, Exercises based on these concepts

Module -3

Linear Transformations on vector space and their examples, algebra of linear transformations on a vector space, matrix representation of a linear trans- formation on finite dimensional vector spaces. Kernel and range of a linear transformation, inverse of linear transformation on finite dimensional vector spaces. Examples and exercises based on these concepts

Module -4

Denumerable and non-Denumerable sets and their examples. Open set and closed set on the real line, their examples and properties. Limit point of a setHeine-Borel Theorem for closed and bounded intervals. Bolzano Weirstrass Theorem. Examples and exercises based on these concepts.

Module -5

Definition of metric space with examples. Open sets and closed sets in metric space. Interior, closure and boundary of a set in metric spaces. Equivalent conditions for open sets and closed sets. Convergence of sequences. Continuous maps and their characterizations. Examples and exercises based on these concepts.

Text Books:

- 1. Kenneth Hoffman, Ray Kunze, Linear Algebra, Prentice Hall India.
- 2. N.S. Gopalakrishnan, University Algebra, New Age International (P) Limited, Publishers.

ReferenceBooks:

- 1.Singh, S. and Zameerudin, Q., Modern Algebra, Vikas Publishing House Pvt. ltd.
- 2. Shanti Naryanan, M. D. Rai Singhania, Elements of Real Analysis, S. Chand Publishing House Pvt. Ltd

S/ L	Syllabus Timeline	Description				
1	Week 1-2: Vector space	Definition and examples of vector spaces, subspaces of a vectorspaceWorked Problems Quotient space and Problems Linearly dependence and linearly independence of a set of vectorsWorkedProblems Linear span, Exercises and examples based on these concepts.				
2	Week 3-4: Basis and Dimension	asis and dimension of a vector space, isomorphic vector spaces nite and infinite dimensional vector spaces with plenty of examples Vorked Problems Dual space of a finite dimensional vector space efinition and examples, Dimension of dual space				
3	Week 5-6: Linear Transformati ons:	Linear Transformations on vector space and their examplesAlgebra of lineartransformationsonavectorspace,Worked Problems Matrix representationofalineartrans- formationonfinited i m e n s i o n a l vectorspaces.Kernelandrangeofalineartransformation,i nverseoflineartransformation onfinitedimensionalvectorspaces				
4	Week 7- 8:Denumera ble and non- Denumerabl e sets	Denumerable and non-Denumerable sets and their examples Open set and closed set on the real line, their examples and properties Limit point of a set Heine-Borel Theorem for closed and bounded intervals Bolzano Weirstrass Theorem. Examples and exercises based on these concepts				
5	Week 9-10: Metric Space	Definition of metric space with examples Open sets and closed sets in metric space. Interior, closure and boundary of a set in metric spaces. Equivalent conditions for open sets and closed sets Convergence of sequences. Continuous maps and their characterizations				

4. Syllabus Timeline

Examples and exercises based on these concepts.

S/L	TLP Strategies:	Description		
1	Lecture Method	Utilize various teaching methods within the lecture format to reinforce competencies.		
2	Video/Animation	Incorporate visual aids like videos/animations to enhance understanding of theconcepts.		
3	Collaborative Learning	Encourage collaborative learning for improved competency application.		
4	Higher Order Thinking (HOTS) Questions:	Pose HOTS questions to stimulate critical thinking related to each competency.		
5	Problem-Based Learning (PBL)	Implement PBL to enhance analytical skills and practical application of competencies		
6	Multiple Representations	Introduce topics in various representations to reinforce competencies		
7	Real-World Application	Discuss practical applications to connect theoretical concepts with real- world competencies.		
8	Flipped Class Technique	Utilize a flipped class approach, providing materials before class to facilitate deeper understanding of competencies		
9	Programming Assignments	Assign programming tasks to reinforce practical skills associated with competencies.		

5. Teaching-Learning Process Strategies

6. Assessment Details (both CIE and SEE)

Continuous Internal Evaluation:

The minimum CIE marks requirement is 40% of maximum marks in each component.

CIE Split up for Engineering Science Course (ES)

	Components	Number	Weightage	Max. Marks	Min. Marks
(i)	Internal Assessment-Tests (A)	2	50%	25	10
(ii)	Assignments/Quiz/Activity (B)	2	50%	25	10
	Total Mar	50	20		

Final CIE Marks =(A) + (B)

Average internal assessment shall be the average of the 2 test marks conducted.

Semester-End Examination

- 1. Question paper pattern will be ten questions. Each question is set for 20marks. The medium of the question paper shall be English unless otherwise it is mentioned.
- 2. There shall be 2 question from each module, each of the two questions under a module (with a maximum of 3 sub questions), may have mix of topics under that module if necessary.
- 3. The students have to answer 5 full questions selecting one full question from each module.
- 4. Marks scored will be proportionally scaled down to 50 marks

7. Learning Objectives

S/ L	Learning Objectives	Description
1	Understanding Vector Space and Matrices	Students will learn competence with the basic ideas of linear algebra including concepts of linear systems, independence, theory of matrices, linear transformations, bases and dimension, eigenvalues, eigenvectors and diagonalization.
2	Designing and Analyze the Mathematical Statement	StudentswilllearntoAnalyzewhetherasystemisconsistentorinconsistentanditss olutionisuniqueorinfinite.Designing logical progressions of precise mathematical statements to justify and communicate your reasoning
3	Proficiency in Matrix	Students will become proficient in writing a matrix and Perform row operations on matrices and find bases and dimension of vector spaces
4	Project- BasedLearning	Through hands-on projects, students will apply their knowledge in data science and data analysis for similarity measure and distanced based algorithm. Clustering algorithms such as k-means and hierarchical clustering

2023 Scheme - 3rd to 4th Sem Competency Based Syllabi for B.E in CS & BS

		utilize distance metric to group similar data points together
5	Collaboration and Communication Skills	Students will work collaboratively in teams on design projects, enhancing their ability to communicate effectively, share ideas, and solve problems collectively.
6	Ethical and Professional Responsibility	Students will understand the ethical and professional responsibilities associated with digital design, including respecting intellectual property rights, ensuring design reliability and security, and adhering to industry standards and best practices.

8. Course Outcomes (COs) and Mapping with POs/ PSOs

Course Outcomes (COs)

COs	Description					
M23BCS407D.1	Apply the concepts of vector space, metric space and linear transformation to solve the					
	engineering problem					
M23BCS407D.2	7D.2 Demonstrate the importance of vector space, basis and metric space in Computer Science					
	Engineering					
M23BCS407D.3	3 Analyze the Computer Science engineering applications through linear transformation and					
	metric space					

CO-PO-PSO Mapping

00-10-11	50 min	2 mg												
COs/POs	PO1	PO2	PO3	PO4	PO5	PO6	PO7	PO8	PO9	PO10	PO11	PO12	PSO1	PSO2
M23BCS407D.1	3												3	
M23BCS407D.2		3												3
M23BCS407D.3	3												3	
M23BCS407D	3	3											3	3

9. Assessment Plan

Continuous Internal Evaluation (CIE)

	CO1	CO2	CO3	CO4	CO5	Total
Module 1	2	5	3			10
Module 2	2	5	3			10
Module 3	2	5	3			10
Module 4	2	5	3			10
Module 5	2	5	3			10
Total	10	25	15			50

Semester End Examination (SEE)

	CO1	CO2	CO3	CO4	CO5	Total
Module 1	4	10	6			20
Module 2	4	10	6			20
Module 3	4	10	6			20
Module 4	4	10	6			20
Module 5	4	10	6			20
Total	20	50	30			100

Conditions for SEE Paper Setting:

Each module of SEE question paper should be allocated with questions for 20% of the total SEE marks

10. Future with this Subject

The "Vector Space and Metric Space" course in the fourth semester of the B.E program lays a strong foundation for several future courses in the undergraduate program. The contributions of this subject extend across various areas, enhancing the students' understanding and skills in the field of digital systems. Here are some notable contributions:

Data classification in Internet of Things: The amount of information increases explosively in Internet of Things, because more and more data are sensed by large amount of sensors. The explosive growth of information makes it difficult to access information efficiently, so it is an effective method to decrease the amount of information to be transferred on network by text classification. The text classification algorithm

Page 14



based on vector space model. This algorithm improves the feature selection and weighting methods by introducing synonym replacement to traditional text classification algorithms. The experimental results show that the proposed classification algorithm has considerably improved the precision and recall of classification

Fuzzy Metric Space: After probabilistic metric space, fuzziness and presented an innovative theory, called fuzzy metric space. The idea of probabilistic metric space has been expanded to fuzzy metric space. The purpose of introducing the fuzzy metric space was to allocate the non-negative fuzzy number to the distance among two points, which is the most appropriate way to describe the fuzzy metric space.

Optimization and Approximation Theory: A wide range of metric spaces offers a powerful method to learn the optimization and approximation theory, variational inequalities, and several other problems

Computer Graphics: Linear transformations are widely used in various fields such as computer graphics, where they are essential for rendering 3D objects onto a 2D screen. They are also crucial in solving systems of linear equations, which is a fundamental problem in numerous scientific and engineering discipline



SCALA

1.	Prerequisites	
S/L	Proficiency	Prerequisites
1	Programming Fundamentals	Understandingoffundamentalprogrammingconceptssuchas variables, data types, control structures (if statements, loops), functions, and basic algorithms is crucial.
2	Object- Oriented Programming (OOP)	Supports both functional and object-oriented programming paradigms. While not strictly required, familiarity with OOP conceptslikeclasses, objects, inheritance, polymorphism, and encapsulation.
3	Functional Programming Concepts	Understandingfunctionalprogrammingconceptssuchashigher- order functions, immutability, pattern matching, and recursion.
4	Development Environment Setup	SettingupadevelopmentenvironmentforScalaprogrammingis essential. IDEs such as IntelliJ IDEA, Eclipse, or Visual Studio Code with Scala plugins provide excellent support for Scala development.

2. Competencies

Competencies	KSADosorintion					
Competency	KSADescription					
a •	Knowledge:Scalaallowsdeveloperstowriteconcisecode, reducing					
Conciseness	boilerplate and enhancing productivity.					
	Skills: Learningthebasicsyntaxofscala.					
	Attitutde:Writing code that is as brief and expressive as possible while					
	maintaining clarity and readability.					
	Knowledge: Scala provides strong support for functional programming					
	constructs such as pattern matching, enabling developerstowrite clean					
Programming	and expressive code.					
	Skills: Practicing the concept of functional programming					
	Attitude:Scala is a mindset that emphasizes certain principles, such as					
	immutability, higher-order functions, and declarative style, over the					
	imperative style typically seen in object-oriented programming.					
	Knowledge: Scalaisfully object-oriented, supporting features such as					
Object-	classes, inheritance, and polymorphism. It integrates with existing Java					
Oriented	libraries and frameworks.					
Programming	Skills: Understanding the concept of OOP concepts and libraries.					
	Attitude:Scala revolves around organizing and structuring code into					
	objects, classes, and traits, with a focus on encapsulation, inheritance,					
	polymorphism, and abstraction					
	Knowledge:					
Concurrency:	Scalaprovidespowerfulconcurrencyprimitivessuchasactors and					
	futures, making it well-suited for building scalable and concurrent					
	applications.					
	Skills: Learning relevant applications of scala.					
	Attitude:Scala is built around the idea of handling multiple tasks at the					
	same time in a safe, efficient, and scalable manner.					
Tooling and	Knowledge: Scala has a rich ecosystem of libraries and frameworks for					
Ecosystem	varioususecases, includingwebdevelopment,dataprocessing,and					
·	concurrency					
	Skills: Applying programming skills to build a new application.					
	Attitude:Scala emphasizes providing developers with powerful,					
	flexible, and integrated tools that support both productivity and					
	performance in the development of Scala applications.					
	Competency Conciseness Functional Programming Object- Oriented Programming Concurrency:					

2023 Scheme - 3 rd to 4 th Sem Competency Based Syllabi for B.E in CS & BS							
SCALA SEMESTER– IV							
CourseCode M23BCS408A CIEMarks 50							
NumberofLectureHours/Week (L:T:P: S)(0:0:2:0)SEE Marks50							
TotalNumberofLectureHours24 HoursTotal Marks100							
Credits 01 Exam Hours 2							
Courseobjectives: Thiscoursewillenablestudentsto:							
Understandtheconceptsofobject-orientedprincipleswiththebasicideasofscala.							
Formulating the solution to complex problems with concepts of decision making, Looping and Inhe	ritance						
• Designing the solution to the problems with the knowledge of List, tuple and Filehandling.							
Analyzingthecomplexproblems with the Functional concept.							
Applythenewemergingtooltomodelthesolutiontovariousproblemsusingscala							
PRACTICALCOMPONENT							
.1 Assume the following lexical coupon codes:"A","BB","CCC","DDDD","EEEEE". Write program to create a new set of coupon codes based on the above one. The form at for each code should be as follows:"couponcode-i", where the number i is derived from the length corresponding coupon code.	h coupon h of each						
2 Create a Scala program to calculate the total cost for a customer who is buying 10 Glaze where price of each Glazed donut item is at \$2.50 . The format of the \$25.00 total cost literal, essentially at 2 decimal places.							
3 Create a Scala programto prompt customers fortheir name and age. The format forthe name an labels should be in bold and the name literalshould be underlined.	id age						
4 CreateaScalaprogramthatdefinesasequenceofnumbersfrom 100to110. Thesequence should incl 100 starting number literals, and ends with the 110 number literal.	ude the						
 Create aScalaprogramand use an appropriate data structureto present the following keyand va of children and their ages: Billis 9 years old, Jonnyis 8years old, Tommy is 11 years of Cindy is 13 years old. Sort out the corresponding child to age in reverse alphabet order. 							
6 Assume that you two shopping baskets with a bunch of items in each one. The first elements: "Cake", "Milk", "Cheese", and the secondonehasthe following items: "Bread", "Milk", "Cheese". Write a Scala program to find the common items between the two s baskets	"Juice",						
 Assume two data structures to represent the following numerals: (1) 1,3,5,10,20 a 17,18,99,0.Write a Scala program to find the number literals that are in the first data struct second data structure. 							
 8. Write a Scala program and use an appropriate data structure to represent the following number literal:99.5,100.0,50.0,55.0,70.0,100.0,-1.0. Assume a second data structure with the Following number literals: 10.0, 20.0,30.0,40.0,50.0. Join the two data structures together and lowest and the largest number literal from the combined number literals. 							
 Write a ScalaprogramanduseaSequencedatastructuretostoreacombinationofnamesto ages as follows:Seq("James", 7, "Andy", 8, "Tommy", 10, "Bob", 13, "Sam", 10), From the above Sequence, extract the age number literal, and use this to find the sumofages. 							
Write a Scala program and use the Tuple type to represent a shopping cart item with the f properties: a name, a price, and a quantity bought. Use a case class to represent the above s cart item.	Write a Scala program and use the Tuple type to represent a shopping cart item with the following properties: a name, a price, and a quantity bought . Use a case class to represent the above shopping						
TextBooks:							
 ScalaForBeginners, NadimBahadoor Introduction to Programming and Problem-Solving Using Scala, Mark C. Lewis, Lisa L Lacher. 							
References : 1.Begining Scala Vishal Layka and David Pollak,2nd Edition							
1.Begining Scala Vishal Layka and David Pollak,2nd Edition 2.Functional Programming using Scala,PaulChiusano,Runar Bjarnason							
http://leanpub.com/scalaforbeginnershttps://ww							
w.javatpoint.com/simple-program-of-scala							
https://www.geeksforgeeks.org/scala-tutorial-learn-scala-with-step-by-step-guide/							
4. SyllabusTimeline							

S /	Syllabus Timeline	neline Description				
L						
1	Week 1-10: All lab Experiments	 Competency:Scalaprogramming Knowledge: Importance of Scala programming, abilityto addresses the challenges of moderns of tware development, including calability, concurrency, maintainability, and productivity. Skills: Building Scalable, efficient, and maintainable applications across various domains, including web development, bigdataprocessing, distributed systems using IntelliJ. 				
2	Week11-12: Exploringon IntelliJ Tool and Lab Internals, Assessment Evaluation	Competency :Understanding of tool usage Knowledge: Obtaining more information and knowledge on the tool usage. Skills: Analysing the problem to obtain the solution real time problems.				

5. Teaching-LearningProcessStrategies

S/L	TLPStrategies:	Description	
1	LectureMethod	Utilize various teaching methods with in the lecture format to reinforce competencies.	
2	Video/Animation	In corporate visual aids like videos/ animations to enhance understanding of concepts.	
3	Collaborative Learning	Encourage collaborative learning for improved competency application.	
	HigherOrderThinking	Pose HOTS questions to stimulate critical thinking related to each	
4	(HOTS) Questions	competency.	
5	Problem-Based Implement PBL to enhance analytical skills and practical application		
	Learning(PBL)	competencies.	
6	Pair Programming	Incorporate pair programming sessions where students collaborate in pairs to solve coding tasks or work on projects together.	
7	CaseStudiesand Best Practices	Analyzing code snippets, architectural decisions, and design patterns employed in these projects to help students understand how Scala is applied in practice.	
8	Problem-Solving Sessions	Organize problem-solving sessions where students can work together to solve coding challenges and over come programming obstacles.	

6. Assessment Details (both CIE and SEE)

Class Work:-A

CIE Split up for Laboratory based Ability Enhancement Course

SL. No.	Description	% of Marks	In Marks
1	Write-up, Conduction, result and Procedure	60%	30
2	Viva-Voce	40%	20
	Total	100%	50

The Test marks should be scaled down to 30marks (60% of the maximum Marks) **Laboratory Test: -B**

CIE Split up for Test in Laboratory based Ability Enhancement Course

SL. No.	Description	% of Marks	In Marks			
1	Write-up, Conduction, result and Procedure	60%	30			
2	Viva-Voce	40%	20			
Total 100% 50						

The Test marks should be scaled down to 20marks (40% of the maximum Marks)

Final CIE for Laboratory based Ability Enhancement Course

SL. No.	Description	% of Marks	In Marks
1	Scaled Down marks of record/journal-A	60% of the maximum	30
2	Scaled Down marks of test-B	40% of the maximum	20
	Total	100%	50

SEE for practical Course:

FinalCIEMarks =(A) + (B)

2023 Scheme - 3rd to 4th Sem Competency Based Syllabi for B.E in CS & BS

1. SEE 1	1. SEE marks for practical course shall be 50 marks					
SL. No.	Description	% of Marks	Marks			
1	Write-up, Procedure	20%	20			
2	Conduction and result	60%	60			
3	Viva-Voce	20%	20			
	Total	100%	100			

2. SEE for practical course is evaluated for 100 marks and scored marks shall be scaled down to 50 marks.

- 3. Change of experiment/program is allowed only once and 20% marks allotted to the procedure/write-up part to be made zero.
- 4. Duration of SEE shall be 3 hours.

7. LearningObjectives

S /	Learning Objectives	Description
L		
1	Understanding Syntax and BasicConcepts:	The fundamental syntax of Scala, including variables, data types, controlstructures,functions,andbasicobject-orientedconceptslike classes and objects.
2	Functional LibrariesandFramework s	ExploringpopularfunctionallibrariesandframeworksintheScala ecosystem, suchasCats, Scala, and fs2, andunderstandingto use themto build functional, composable, and type-safe applications
3	Real-World Applications:	ApplyScalaknowledgetoreal-worldprojectsorproblem-solving exercises to gain practical experience and reinforce learning.
4	Interoperability with Java	Understanding the Scala interoperates with Java and learning best practices for integrating Scalacode with existing Java libraries and frameworks .

8. CourseOutcomes(COs)andMappingwithPOs/PSOs Course Outcomes (COs)

COs	Description
M23BCS408A.1	Understand the concepts of object-oriented principles with the basic ideas of scala.
M23BCS408A.2	Formulating the solution to complex problems with concepts of decision making, Looping and Inheritance
M23BCS408A.3	Designing the solution to the problems with the knowledge of List, tuple and File handling.
M23BCS408A.4	Analyzing the complex problems with the Functional concept.
M23BCS408A.5	Apply the new emerging tool to model the solution to various problems using scala

CO-PO-PSO Mapping

COs/POs	PO1	PO2	PO3	PO4	PO5	PO6	PO7	PO8	PO9	PO10	PO11	PO12	PSO1	PSO2
M23BCS408A.1	3	-	-	-	-	-	-	-	-	-	-	-	-	-
M23BCS408A.2	-	3	-	-	-	-	-	-	-	-	-	3	-	-
M23BCS408A.3	-	-	3			-	-	-	-	-	-	3	3	3
M23BCS408A.4	-	-	-	3		-	-	-	-	-	-	-	3	3
M23BCS408A.5	-	-	-	-	3	-	-	-	-	-	-	3	3	3
M23BCS408A	3	3	3	3	3	-	-	-	-	-	-	3	3	3

9. AssessmentPlan

Continuous Internal Evaluation(CIE)

	CO1	CO2	CO3	CO4	CO5	Total
Program 1 to 10	10	10	10	10	10	50
Total	10	10	10	10	10	50

Semester End Examination (SEE)

	CO1	CO2	CO3	CO4	CO5	Total
Program 1 to 10	10	20	20	20	30	100
Total	10	20	20	20	30	100

ConditionsforSEEPaperSetting:

EachmoduleofSEEquestionpaper should beallocated with questions for 20% of the total SEE marks

10. Future with this Subject

Scala's future appears bright, driven by its strong features, ecosystem growth, community support, and its relevance in emerging trends such as functional programming, big data, microservices, and type-level programming. As organizations increasingly prioritize scalability, concurrency, and developer productivity, Scala is likely to remain a valuable tool for building robust and scalable software systems.

- 1. **Functional Programming Adoption**: Functionalprogrammingparadigmsaregaining popularity due to their suitability for building scalable, concurrent, and maintainable systems. Scala'sstrongsupportforfunctionalprogrammingmakesitwell-positionedto capitalize on this trend.
- 2. **Data Science and BigData**: Scalaisincreasinglybeingusedinthefieldofdatascience and big data processing. Frameworks like Apache Spark, which are written in Scala, have propelled its adoption in this domain. As the demand for data-driven insights continues to grow, Scala's role indata science and big data is likelyto expand further.
- 3. **Micro services Architecture**: Scala's support for building scalable and concurrent applications makes it well-suited for microservices architecture. As organizations increasinglyadoptmicroservicestobuildmodular, flexible, and scalable systems, Scala is expected to play a significant role in this ecosystem.
- 4. **Type-Level and Metaprogramming**: Scala's type system is one of its distinguishing features, and there is ongoing research and development in the area of type-level programming and metaprogramming. Advanced type-level featuresenable developers to express complex constraints and enforce correctness at compiletime, leading to more robust and scalable systems.
- 5. **Tooling and Ecosystem Growth**: The Scala ecosystemcontinues to evolve, with the emergence of new libraries, frameworks, and tools aimed at improving developer productivity and scalability. Improved tooling, IDE support, and build systems contribute to making Scala development more accessible and efficient.
- 6. **Integration with Other Technologies**: Scala'sinteroperability with Java and its ability to leverage existing Javalibraries and frame works make itan attractive choice for organizations with Java-based infrastructures. As organizations seek to modernize their systems and adopt new technologies, Scala's compatibility with Java provides a smooth transition path.
- 7. **Community Engagement and Support**: The Scala community is vibrant and active, with ongoing contributions from developers, organizations, and academia. Community- driven initiatives, such as conferences, meetups, and online forums, foster collaboration, knowledge sharing, and the advancement of the Scala ecosystem.

4 th Semester	Ability Enhancement Course (AE)	M23BCS408B
Department of Compute	r Science & Business System, MIT Mysore	Page 15

MongoDB

1. Prerequisites

SL	Proficiency	Prerequisites
1	Install and configure MongoDB locally.	Basic knowledge of operating systems and command line in terfaces.
2	Connect to a MongoDB instance using the MongoDB shell	Familiarity with command line interfaces.
3	Perform CRUD operations (Create, Read, U pdate, Delete) on MongoDB documents.	Basic understanding of database concepts (collections, docu ments).
4	Design and execute basic queries using Mo ngoDB's query language.	Familiarity with query syntax and operators.
5	Use regular expressions to perform complex pattern matching in queries.	Basic knowledge of regular expression syntax.
6	Construct and execute aggregation pipelines to aggregate, group, and transform data.	Understanding of aggregation concepts (grouping, averagin g, etc.).
7	Create and utilize indexes to optimize query performance.	Knowledge of how indexes work and their benefits.
8	Define schema and validation rules to ensur e data integrity	Familiarity with data validation principles.
9	Deploy a MongoDB database on a cloud pla tform (MongoDB Atlas).	Basic knowledge of cloud computing concepts.
10	Create users and assign roles with different privileges.	Understanding of user management and access control.
11	Connect to MongoDB from Python using th e pymongo library.	Basic Python programming skills.
12	Perform CRUD operations and execute quer ies from Python.	Experience with database interactions in Python.
13	Configure security settings for a MongoDB cluster on a cloud platform.	Understanding of network security and access control.
14	Develop serverless functions that interact w ith a MongoDB Atlas cluster.	Basic knowledge of serverless computing frameworks (AW S Lambda, Google Cloud Functions).

2. Competencies

	Competency	Description (KSA)
1	MongoDB Installation and Configuration	 Knowledge: Understanding of MongoDB's architecture and installation process es. Skills: Ability to install and configure MongoDB on different operating systems . Attitudes: Attention to detail, problem-solving, and documentation.
2	MongoDB Shell Profi ciency	 Knowledge: Understanding of MongoDB Shell commands and syntax. Skills: Ability to interact with MongoDB databases using the Shell, including performing CRUD operations and executing queries. Attitudes: Curiosity, logical thinking, and precision.
3	Data Modeling and CRUD Operations	Knowledge: Understanding of document-based data modeling principles.Skills: Ability to create, read, update, and delete documents in MongoDB collections.Attitudes: Organization, structured thinking, and attention to detail.
4	Advanced Querying Techniques	 Knowledge: Understanding of advanced MongoDB query operators, including r egular expressions and aggregation framework. Skills: Ability to design and execute complex queries to extract specific data an d perform analysis. Attitudes: Problem-solving, critical thinking, and innovation.

5	Performance Optimiza tion and Indexing	Knowledge: Understanding of indexing concepts and their impact on query per ormance.Skills: Ability to create and utilize indexes to improve data retrieval speed.Attitudes: Analytical thinking, optimization, and efficiency.
6	Data Validation and In tegrity	Knowledge: Understanding of data validation principles and techniques.Skills: Ability to define schema, validation rules, and implement data integrity c hecks in MongoDB.Attitudes: Attention to detail, accuracy, and adherence to best practices.
7	Cloud Deployment wit h MongoDB Atlas	 Knowledge: Understanding of cloud computing concepts and MongoDB Atlas f eatures. Skills: Ability to create and configure MongoDB Atlas clusters, manage access, and perform operations in a cloud environment. Attitudes: Adaptability, exploration, and technological awareness.
8	User Management and Access Control	 Knowledge: Understanding of user roles, permissions, and security protocols. Skills: Ability to create users, assign roles, and manage access control for Mong oDBdatabases. Attitudes: Securitymindedness, responsibility, and adherence to security best pr actices.
9	MongoDB Integration with Python	Knowledge: Understanding of MongoDB's Python driver (pymongo).Skills: Ability to connect to MongoDB from Python, perform CRUD operations, and execute queries using the pymongo library.Attitudes: Problem-solving, resourcefulness, and adaptability.
10	Cloud Integration and Serverless Developme nt	 Knowledge: Understanding of serverless computing concepts and cloud service platforms (AWS Lambda, Google Cloud Functions). Skills: Ability to develop serverless functions that interact with MongoDB datab ases in a cloud environment. Attitudes: Innovation, adaptability, and a desire to learn new technologies.

3. Syllabus

M	Semester	4			
Course Code	M23BCS408B	CIE Marks	50		
Teaching Hours/Week (L: T:P: S)	(0:0:2:0)	SEE Marks	50		
Total Hours of Pedagogy	24 Hours	Total Marks	100		
Credits	01				
SI.NO	Experiments				

Lab 1:

Aim: Introduction to NoSQL and MongoDB

1a. Install MongoDB on your system (or use a pre-configured instance). Connect to the database using the MongoDB shell. Verify your connection by listing all the databases.

1b. Create a new database named 'my_database'. Switch to this database and create a collection named 'students'. Insert two sample documents into the 'students' collection, each representing a student with the following fields: 'name', 'age', 'city'.

Lab 2:

Aim: Data Modelling and CRUD Operations.

2a. Add a new field 'email' to the existing student documents in the 'students' collection. Update the documents to include email addresses for each student.

2b: Write a MongoDB query to retrieve all student documents with an age greater than 20. Additionally, write another query to retrieve students whose city is 'Bengaluru'.Master CRUD operations (Create, Read, Update, Delete) on MongoDB documents.

Lab 3:

Aim: Advanced Queries and Regular Expressions

3a. Use the '\$regex' operator to retrieve all student documents whose name starts with tahe letter 'A'. Then, retrieve students whose city contains the word "Delhi".

3b. Create a new collection named 'books' and populate it with sample documents representing different books, each containing fields like 'title', 'author', and 'genre'. Write a query to retrieve all books that have the genre 'Science Fiction'.

Lab 4:

Aim: Aggregation and Data Analysis

4a. Write an aggregation pipeline to calculate the average age of students in the 'students' collection.

4b. Use an aggregation pipeline to group students by city and count the number of students in each city. Then, sort the results in descending order based on the count.

Lab 5:

Aim: Indexing and Performance Optimization

5a. Create an index on the 'age' field in the 'students' collection. Execute a query to retrieve students with an age greater than 25 and compare its execution time before and after creating the index.

5b. Create a compound index on 'city' and 'age' fields. Run a query to retrieve students from 'Mysuru' who are older than 20 and analyze the improvement in performance compared to a query without an index.

Lab 6:

Aim: Data Validation and Integrity

6a. Define a schema for the 'students' collection, specifying data types and required fields. Add a custom validation rule to ensure that the email field is a valid email format.

6b. Attempt to insert a document with invalid data (e.g., an invalid email address or missing required fields) and observe the error message. Explain the error message and how it relates to the defined schema and validation rules.

Lab 7:

Aim: Creating clusters using MongoDB Atlas

7a.Create a free MongoDB Atlas cluster and connect to it using the MongoDB Shell.

7b.Create a new database and collection within your Atlas cluster. Insert a few sample documents into the collection and verify that data is being saved to the cloud instance.

Lab 8:

Aim: User Management and Access Control

8a. Create a new user with read-only access to the 'students' database. Try to perform write operations using this user and analyze the results.

8b. Create a role with read and write access to the 'books' collection and assign this role to a new user. Verify that the user has the expected permissions.

Lab 9:

Aim: MongoDB and Python

9a. Using the 'pymongo' library, connect to a local MongoDB instance. Retrieve all documents from the 'students' collection and print them to the console.

9b. Write a Python script to insert a new document into the 'students' collection using the pymongo library. Then, retrieve the newly inserted document and print it.

Lab 10: MongoDB and Cloud Integration

10a. Set up a MongoDB Atlas cluster with a suitable cloud provider (AWS, Azure, GCP). Configure security settings to restrict access to the cluster based on IP addresses.

10b. Use a cloud service like AWS Lambda or Google Cloud Functions to create a serverless function that interacts with your MongoDB Atlas cluster. This function should perform a simple task like inserting a new document into a collection or retrieving data based on a specific query. The data could represent information about businesses in different Indian cities.

Suggested Learning Resources:

BOOK1:"MongoDB: The Definitive Guide", Kristinachodorow, 2ndedO'REILLY, 2013.

BOOK2:"MongoDBinAction" by KYLEBANKERet.al.2nded, Manningpublication, 2016

BOOK3: "MongoDBCompleteGuide" byManuSharma1sted, bpbpublication, 2023.

Online resources

- 1. installationofMongoDBVideo:https://www.youtube.com/watch?v=dEm2AS5amyA
- 2. videoonAggregation:<u>https://www.youtube.com/watch?v=vx1C8EyTa7Y</u>
- 3. MongoDBinactionbookCodedownloadURL:<u>https://www.manning.com/downloads/529</u>
- 4. MongoDBExerciseURL:<u>https://www.w3resource.com/mongodb-exercises/</u>

4. Syl	4. Syllabus Timeline								
Sl No	Program	Competency (KSA) Developed							
1	Lab 1: NoSQL & MongoDB Intro (Installation, Connection)	Install & Configure: Knowledge of MongoDB architecture, Skills: Installation, Connection via Shell. Attitudes: Problem Solving, Documentation							
2	Lab 2: Data Modeling & CRUD (Document Manipulation)	CRUD Mastery: Knowledge of Data Modeling, Skills: Create, Read, Update, Delete. Attitudes: Organization, Attention to Detail							
3	Lab 3: Advanced Queries (Regex, Queries)	Query Expert: Knowledge of Regex, Advanced Querying, Skills: Complex Queries, Regex Use. Attitudes: Critical Thinking, Innovation							
4	Lab 4: Data Aggregation (Aggregation, Grouping)	Data Analysis: Knowledge of Aggregation Framework, Skills: Group, Sum, Average Data. Attitudes: Analytical Thinking							
5	Lab 5: Performance Optimization (Indexing, Query Speed)	Index Mastery: Knowledge of Indexes, Skills: Creating & Utilizing Indexes, Performance Comparison. Attitudes: Efficiency, Optimization							
6	Lab 6: Data Integrity (Schema, Validation)	Data Integrity: Knowledge of Schema Design, Validation Rules, Skills: Implementing Validation, Error Handling. Attitudes: Accuracy, Best Practices							
7	Lab 7: MongoDB Atlas (Cloud Deployment)	Cloud Deployment: Knowledge of MongoDB Atlas, Skills: Creating & Configuring Atlas Clusters, Data Insertion. Attitudes: Adaptability, Exploration							
8	Lab 8: User Management (Access Control, Security)	Security Expert: Knowledge of User Roles, Permissions, Skills: User Creation, Role Assignment. Attitudes: Security-Mindedness, Responsibility							
9	Lab 9: Python Integration (Python & MongoDB)	Python & MongoDB: Knowledge of pymongo, Skills: CRUD Operations, Queries from Python. Attitudes: Problem Solving, Resourcefulness							
10	Lab 10: Cloud Integration (Serverless, Cloud Functions)	Serverless Development: Knowledge of Serverless Functions, Skills: Developing Functions, Cloud Platform Integration. Attitudes: Innovation, Adaptability							
11	Lab 11: Project - Data Analysis (Project-based)	Project Presentation and Review							
12	Lab 12: Evaluation	Internals							

5. Teaching-Learning Process Strategies

S / N	TLP Strategie	Description
1	Interactive De monstrations	The instructor demonstrates key MongoDB concepts and commands using the MongoDB Shell. Students follow along and can ask questions during the demonstration. This helps build a foundation of understanding and allows for immediate clarification.
2	Hands- on Exercises	Students complete practical exercises based on the lab objectives. These exercises can ra nge from basic CRUD operations to more complex queries and aggregation pipelines. Th is approach provides active learning and reinforces the concepts learned.
3	Collaborative L earning	Students work in pairs or small groups to solve problems and complete exercises. This en courages peer-to-peer learning, problem-solving, and teamwork.
4	Case Studies and Real- World Examples	world scenarios where MongoDB is used. This helps students understand the practical ap
5	Code Review a nd Debugging Sessions	The instructor reviews student code, identifying common errors and providing feedback on best practices. Students can also help each other debug their code, fostering problem- solving skills.
6	Interactive Qui zzes and Asses	Regular quizzes can assess students' understanding of key concepts. Short quizzes can be conducted during or at the end of each lab session to reinforce learning.

2023 Scheme - 3rd to 4th Sem Competency Based Syllabi for B.E in CS & BS

	sments	
7	Project- Based Learning	Students work on a larger project that requires them to apply the learned MongoDB conc epts and skills. This approach encourages deeper learning, creativity, and problem-solving.
8	Use of Online Resources and Documentation	Encourage students to utilize official MongoDB documentation, online tutorials, and com munity forums to further their understanding and explore solutions to problems.
9	Guest Lectures or Industry Exp erts	Invite professionals from the industry to share their experiences working with MongoDB, providing insights into real-world applications and industry trends.
1 0	Gamification a nd Learning Ga mes	Incorporate fun and engaging elements, like quizzes, coding challenges, or online simulat ions, to make learning more interactive and enjoyable.

6. Assessment Details (both CIE and SEE) **Class Work:-A**

CIE Split up for Laboratory based Ability Enhancement Course

	SL. No.	Description	% of Marks	In Marks
	1	Write-up, Conduction, result and Procedure	60%	30
ſ	2	Viva-Voce	40%	20
		Total	100%	50

The Test marks should be scaled down to 30marks (60% of the maximum Marks) Laboratory Test: -B

CIE Split up for Test in Laboratory based Ability Enhancement Course

SL. No.	Description	% of Marks	In Marks
1	Write-up, Conduction, result and Procedure	60%	30
2	Viva-Voce	40%	20
	Total	100%	50

The Test marks should be scaled down to 20marks (40% of the maximum Marks)

Final CIE for Laboratory based Ability Enhancement Course

SL. No.	Description	% of Marks	In Marks
1	Scaled Down marks of record/journal-A	60% of the maximum	30
2	Scaled Down marks of test-B	40% of the maximum	20
	Total	100%	50

FinalCIEMarks =(A) + (B)

SEE for practical Course:

1. SEE marks for practical course shall be 50 marks

SL. No.	Description	% of Marks	Marks						
1	Write-up, Procedure	20%	20						
2	Conduction and result	60%	60						
3	Viva-Voce	20%	20						
	Total 100% 100								

2. SEE for practical course is evaluated for 100 marks and scored marks shall be scaled down to 50 marks. 3. Change of experiment/program is allowed only once and 20% marks allotted to the procedure/write-up

part to be made zero.

4. Duration of SEE shall be 3 hours.

7. Learning Objectives

ſ		Learning Objectives	Description
	1	Understand the fundamental concepts of NoSQL databases and MongoDB's architecture	This objective sets the stage for the course, introducing students to the core principles of NoSQL databases and how MongoDB operates. It provides context for the upcoming lab programs.
	2	Gain hands-on experience with basic CRUD operations and data modeling in MongoDB.	This objective emphasizes the practical skills students will acquire in the initial lab programs. It prepares them for more complex tasks and data analysis in later labs.

Department of Computer Science & Business System, MIT Mysore

3	Develop proficiency in designing and executing advanced queries using MongoDB's query language.	This objective highlights the importance of learning advanced querying techniques, including regular expressions, aggregation pipelines, and indexing. These skills are essential for extracting valuable insights from data.
4	Learn how to optimize query performance and ensure data integrity using indexing and data validation.	This objective underscores the practical aspects of working with large datasets in MongoDB. Students will learn to optimize data access and maintain data quality.
5	Explore the benefits and techniques of deploying MongoDB in the cloud, including user management and security.	This objective aims to introduce students to the real-world applications of MongoDB in cloud environments. They will learn how to secure their data and manage access to cloud- based databases.

8. Course Outcomes (COs) and Mapping with POs/ PSOs Course Outcomes (COs)

Course Outcome	s (COS)								
COs	Description								
M23BCS408B.1	Create and manage MongoDB databases and collections and perform basic data manipulation operations (CRUD) using the MongoDB Shell.								
M23BCS408B.2	Analyze data stored in MongoDB using aggregation pipelines, group data by various fields, and filter results based on specific criteria.								
M23BCS408B.3	Design data models for MongoDB collections, ensuring data integrity and consistency through schema validation and custom validation rules.								
M23BCS408B.4	Build simple applications using the pymongo library in Python to interact with MongoDB databases. They can connect to both local and cloud-based MongoDB instances.								
M23BCS408B.5	Design and implement secure cloud deployments of MongoDB using services like MongoDB Atlas, understanding the concepts of access control, user roles, and network security.								

CO-PO-PSO Mapping

COs/POs	PO1	PO2	PO3	PO4	PO5	PO6	PO7	PO8	PO9	PO10	PO11	PO12	PSO1	PSO2
M23BCS408B.1	2	-	-	-	3	-	-	-	-	-	-	-	3	3
M23BCS408B.2	-	3	-	-	2	-	-	-	-	-	-	-	2	3
M23BCS408B.3	-	-	3	-	3	-	-	-	-	-	-	-	3	3
M23BCS408B.4	-	-	•	3	3	-	•	•	•	-	•	-	2	3
M23BCS408B.5	-	-	3	-	3	2	-	-	-	-	-	-	2	3
M23BCS408B	2	3	3	3	2.6	2	-	-	-	-	-	-	2.4	3

9.Assessment Plan

Continuous Internal Evaluation (CIE)

Continuous Internar Evaluation (CIE)						
Programs	CO1	CO2	CO3	CO4	CO5	Total
Program 1 to Program 12	10	10	10	10	10	50
Total	10	10	10	10	10	50

Semester End Examination (SEE)						
	CO1	CO2	CO3	CO4	CO5	Total
Program 1 to Program 12	20	20	20	20	20	100
Total 20 20 20 20 20 100						

Conditions for SEE Paper Setting:

Each module of SEE question paper should be allocated with questions for 20% of the total SEE marks

10. Future with this Subject

Learning MongoDB early in engineering provides a significant advantage. It equips students with valuable skills that are in high demand, enhancing theirr future career prospects .

Benefits during Future Engineering Years.

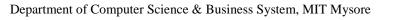
- **Data-Driven Decision Making:** The ability to work with databases like MongoDB is increasingly crucial in engineering. Students can analyze real-world data to gain insights for their projects, research, or design decisions.
- **Data Management for Projects:** MongoDB's flexibility makes it ideal for storing and managing data related to engineering projects.
- **Building Data-Driven Systems:** MongoDB skills equip students to build data-driven systems, dashboards, or visualizations for project reporting and analysis.
- **Software Development Skills:** Learning MongoDB often involves using programming languages like Python. This strengthens their software development skills, which are valuable across various engineering disciplines.
- **Cloud Integration:** The ability to work with MongoDB on cloud platforms like AWS, Azure, or GCP is a valuable skill in modern engineering. It allows students to build scalable and adaptable systems.
- **Personal Projects:** MongoDB makes it easier to build data-driven personal projects, which can enhance students portfolio and demonstrate their technical capabilities.

Placement and Job Benefits.

- **In-Demand Skill:** MongoDB is a highly sought-after skill in today's job market. Many companies are looking for engineers who can manage data effectively.
- **Competitive Edge:**Having MongoDB skills can give students a significant advantage over other candidates during the placement process.
- **Career Growth:** A strong understanding of databases like MongoDB can open doors to roles in data engineering, data analysis, software development, and cloud computing.
- **Higher Salary Potential:** Data-related skills are often associated with higher salaries, making MongoDB a valuable asset for students career.
- Adaptability: MongoDB skills are transferable across different industries and domains.

Specific Job Roles.

- Data Engineer: Responsible for designing, building, and maintaining data systems using MongoDB.
- Data Analyst: Uses MongoDB to analyze data, extract insights, and create reports.
- Software Engineer: Incorporates MongoDB into software applications to manage data.
- **Cloud Engineer:** Builds and manages cloud-based applications and infrastructure, often using MongoDB for data storage.



4 th Semester	Ability Enhancement Course (AE) UI/UX	M23BCS408C
--------------------------	--	------------

1. Prerequisites

S/L	Proficiency	Prerequisites
1.	Basic Understanding of Design Principles	Understanding color theory, typography, layout, and visual hierarchy.
2.	User-Centered Design Approach	Ability to empathize with users to understand their needs and pain points.
3.	Technical Skills	Understanding of how designs are implemented on the web.
4.	Information Architecture	Understanding how to organize information and create sitemaps.
5.	Analytical and Critical Thinking	Ability to analyze user data and feedback to inform design decisions
6.	Problem-Solving Skills	Strong skills in identifying and solving design-related problems.

2. Competencies

	Commetencies	VSA Description		
S/L	Competency	KSA Description		
		Knowledge: Understand the fundamental of UI/UX		
1.	User Journey	Skills: Mapping out user flows and journeys to understand how users interact with a		
1.	Mapping	product.		
		Attitudes: User interaction		
		Knowledge: Understanding the importance of organizing data.		
2.	Organizing	Skills: Structuring and organizing content in a way that is easy for users to		
2.	Information	navigate.		
		Attitudes: Managing data		
		Knowledge: Understanding the Information Architecture.		
3.	Creating	Skills: Designing comprehensive sitemaps that outline the structure of a website or		
5.	Sitemaps	app		
		Attitudes: Confident in designing UI		
		Knowledge: Understanding the structure of the user interface.		
4.	Wireframing	Skills: Developing low-fidelity wireframes to outline the layout and structure of		
4.	wireiranning	interfaces.		
		Attitudes: Comfortable in designing layouts		
		Knowledge: Understanding the user interaction		
5.	Interaction	Skills: Creating intuitive and aesthetically pleasing user interfaces for various		
5.	Design	devices.		
		Attitudes: Designing of effective user interface.		

3. Syllabus

UI/UX SEMESTER – IV				
Course Code	M23BCS408C	CIE Marks	50	
Number of Lecture Hours/Week(L: T: P: S)	(0:0:2:0)	SEE Marks	50	
Total Number of Lecture Hours	24 Hours	Total Marks	100	
Credits	01	Exam Hours	01	

Course objectives:

1. Understand the importance of the User Interface Design process.

2. To make the learners familiar with the importance of requirement, user analysis and different levels of design for a particular project and the techniques to be used.

3. To i	roduce them to Figma tool- a tool for prototyping		
Sl. No.	Experiments (<i>Note: Experiments to be conducted using Figma</i>)		
1	Design a Logo for an E-Commerce app.		
2	Design an email that showcases a promotional offer of the e-commerce app.		
3	Design brochure that showcases different features of the e-commerce app.		
4	Create sketches and low-fidelity wire frames and experiment the user testing		
5	Create High-Fidelity Mockups& Prototypes from the wireframes.		

Department of Computer Science & Business System, MIT Mysore

2023 Scheme - 3rd to 4th Sem Competency Based Syllabi for B.E in CS & BS

6	Figma basics: Creating basic responsive elements like buttons, input elements, etc. to understand		
	frames, groups, layout, constraints, texts, vector, color palette, etc.		
7	Basic Clickable Prototyping using figma.		
8	Create a Design System for an e-commerce app using Grid and Spacing, Typography, Color System,		
	and UI elements like icons, images, buttons, Inputs, Cards, Search Bar, Lists, etc.		
9	Reusing the above Design System, compose the Home page, Product Page, and Checkout Page of the		
	e-commerce app.		
10	Test your sitemap using Treejack.		
Text Bo	oks:		

1. Don't Make Me Think" by Steve Krug, "The Design of Everyday Things" by Don Norman.

2. UI UX DESIGN AND FIGMA FUNDAMENTALS: Complete Beginner'sGuide&PictureIllustrationstoget Started with UI & UX Designin FIGMA (includesWireframes, Prototypes &Exporting)

Reference Books:

1. Russ Unger, Carolyn Chandler, A Project Guide to UX Design: For User Experience Designers in the Field Or in the Making, New Riders; 2nd edition, 2012.

UI UX DESIGN AND FIGMA: Complete Guide& Picture IllustrationsWithPractical Examples forlearning&Mastering UI/UX Designin FIGMA (includes Wireframes, Prototypes &Exporting)
 Everett N. McKay, UI is Communication: How to Design Intuitive, User Centered Interfaces by Focusing

on Effective Communication, Morgan Kaufmann; Illustrated edition, 2013.

Web resources

https://figma.com/community/file/1019904134655257869/ui-ux-starter-guide-free-resources

https://screenlane.com/

4. Syllabus Timeline

S/L	Syllabus Timeline	Description
1	Week 1-10: All lab Experiments	Understand what is user interface and importance of user interface: Apply of user interface design, requirement analysis during design and development. Familiar with Figma tool for creating User Interface
2	Week 11-12: Explore more on Figma Tool and Lab Internals and Evaluation	Acquire knowledge on different tools for designing user interface. Students become strong in analysis and design of user interface according the user requirement.

5. Teaching-Learning Process Strategies

S/L	TLP Strategies:	Description
1	Project-Based Learning	Design courses around real-world projects that students can work on individually or in teams.
2	Design Sprints	Incorporate design sprints to teach students the iterative process of prototyping, testing, and refining designs.
3	Empathy Exercises	Implement activities that help students develop empathy for users, such as user persona creation and journey mapping.
4	Higher Order Thinking (HOTS) Questions:	Pose HOTS questions to stimulate critical thinking related to each competency.
5	Team Projects	Promote collaboration through group projects that mimic real-world team dynamics.
6	Peer Reviews	Encourage peer reviews and critiques to develop critical thinking and feedback skills.
7	Guest Speakers	Invite industry professionals to share their experiences and insights.

6. Assessment Details (both CIE and SEE)

Class Work:-A

CIE Split up for Laboratory based Ability Enhancement Course

SL. No.	Description	% of Marks	In Marks
1	Write-up, Conduction, result and Procedure	60%	30
2	Viva-Voce	40%	20
	Total	100%	50

The Test marks should be scaled down to 30marks (60% of the maximum Marks) **Laboratory Test: -B**

CIE Split up for Test in Laboratory based Ability Enhancement Course

SL. No.	Description	% of Marks	In Marks
1	Write-up, Conduction, result and Procedure	60%	30
2	2 Viva-Voce		20
	Total	100%	50

The Test marks should be scaled down to 20marks (40% of the maximum Marks)

Final CIE for Laboratory based Ability Enhancement Course

SL. No.	Description	% of Marks	In Marks
1	Scaled Down marks of record/journal-A	60% of the maximum 30	
2	Scaled Down marks of test-B	40% of the maximum	20
	Total	100%	50

FinalCIEMarks =(A) + (B)

SEE for practical Course:

1. SEE marks for practical course shall be 50 marks

SL. No.	Description	% of Marks	Marks
1	Write-up, Procedure	20%	20
2	Conduction and result	60%	60
3	Viva-Voce	20%	20
	Total	100%	100

SEE for practical course is evaluated for 100 marks and scored marks shall be scaled down to 50 marks.
 Change of experiment/program is allowed only once and 20% marks allotted to the procedure/write-up part to be made zero.

4.Duration of SEE shall be 3 hours.

7. Learning Objectives

S/L	Learning Objectives	Description
1	Understanding the importance of User Interface	Toenablethestudentstobecomeawareofdifferent User interfaces and the need of user interface.
2	Apply design thinking	Students are able to design an interface by applying their design thinking.
3	Develop an effective interface	Student will be able to develop effective user interface by using screen based experiences.

8. Course Outcomes (COs) and Mapping with POs/ PSOs

Course Outcomes (COs)

COs	Description		
M23BCS408C.1 Experiment with various visual design aspects.			
M23BCS408C.2 Theme the visual look and feel of the user experiences using figma.			
M23BCS408C.3 Create effective and compelling screen based experiences.			

CO-PO-PSO Mapping

COs/POs	PO1	PO2	PO3	PO4	PO5	PO6	PO7	PO8	PO9	PO10	PO11	PO12	PSO1	PSO2
M23BCS408C.1	3	3	2	-	3	-	-	-	-	-	-	2	-	2
M23BCS408C.2	3	3	2	-	3	-	-	-	-	-	-	2	2	-
M23BCS408C.3	3	3	2	-	3	-	-	-	-	-	-	2	1	-
M23BCS408C	3	3	2		3							2	1.5	2

9. Assessment Plan

Continuous Internal Evaluation (CIE)						
	CO1 CO2 CO3 Total					
All Experiments	10	15	25	50		
Total 10 15 25 50						

Semester End Examination (SEE)							
CO1 CO2 CO3 Total							
All Experiments	20	30	50	100			
Total 20 30 50 100							

10. Future with this Subject

The "UI/UX" lab course in the fourth semester of the B.E (Computer Science & Engineering Branches) program places an important role for learning in designing the user interface for software applications. Here are some notable contributions:

Artificial Intelligence and Machine Learning

Personalization: AI can enable more personalized user experiences by analyzing user behavior and preferences. Automated design tools can assist in creating more efficient workflows and rapid prototyping.

User Analytics: Increasing use of data analytics to inform design decisions, improve user engagement, and personalize experiences.

4 th Semester	Ability Enhancement Course (AE) Hands on IOT	M23BCS408D
--------------------------	---	------------

1. Prerequisites

S/L	Proficiency	Prerequisites
1	Basic Electronics Knowledge:	Understanding concepts such as voltage, current, resistance, and how to use basic electronic components like resistors, capacitors, LEDs, and sensors is crucial for working with Arduino and Raspberry Pi.
2	Programming Skills:	Proficiency in programming languages such as C/C++ (for Arduino) and Python (for Raspberry Pi) is essential. You should be comfortable writing and debugging code, as IoT projects involve both hardware and software components.
3	Familiarity with Arduino and Raspberry Pi Platforms:	Before diving into hands-on projects, it's important to have a good understanding of the Arduino and Raspberry Pi platforms, including their capabilities, pin configurations, GPIO (General Purpose Input/Output) usage, and how to set up and configure them.
4	Understanding of IoT Concepts:	Knowledge of IoT concepts such as data acquisition, data transmission protocols (like MQTT or HTTP), data processing, and data visualization is necessary for building effective IoT solutions. You should understand how sensors collect data, how microcontrollers process it, and how it's communicated to the cloud or other devices.
5	Access to Hardware and Tools:	Access to the necessary hardware components such as Arduino boards, Raspberry Pi boards, sensors (e.g., temperature, humidity, motion), actuators (e.g., motors, servos), breadboards, jumper wires, and power supplies. Additionally, having the appropriate tools for soldering, wire stripping, and circuit assembly can be beneficial.

2. Competencies

S/L	Competency	Description			
1	IoT Architecture Design:	Understand how to architect IoT systems which involves knowledge of sensor selection, data transmission protocols, cloud infrastructure, and edge computing. In an IoT lab, will learn how to design efficient and scalable IoT architectures tailored to specific use cases.			
2	Sensor Integration and Data Processing:	and Data sensors, connecting them to microcontrollers or IoT gateways, and processing the			
3	Data Analytics and Visualization:	How to deal with large volumes of data generated by IoT devices, the ability to analyze and derive insights from this data is crucial. Competency in data analytics involves skills in data preprocessing, statistical analysis, machine learning algorithms, and data visualization techniques. In an IoT lab, learn how to extract meaningful insights from IoT data to inform decision-making processes.			
4	Cyber security and Privacy:	As IoT devices become more pervasive, ensuring the security and privacy of IoT systems is paramount. Competency in cyber security involves understanding common IoT security threats, implementing encryption and authentication mechanisms, and adhering to best practices for securing IoT deployments. An IoT lab can provide hands-on experience in implementing security measures and conducting vulnerability assessments to protect IoT systems from cyber attacks.			
5	Prototyping and Rapid Iteration:	IoT projects often involve rapid prototyping and iterative development cycles to refine product designs and functionality. Competency in prototyping involves skills in hardware prototyping using development boards like Arduino or Raspberry Pi, as well as software prototyping using frameworks like Node-RED or TensorFlow Lite. In an IoT lab, you can learn how to quickly prototype IoT solutions, gather feedback from users, and iterate on designs to improve performance and usability.			

3.

4. Syllabus					
Hands on IOT					
	SEMESTER – IV	-	1		
Course Code	M23BCS408D	CIE Marks	50		
Number of Lecture Hours/Week(L: T: P: S)	(0:0:2:0)	SEE Marks	50		
Total Number of Lecture Hours24 HoursTotal Marks100					
Credits	01	Exam Hours	2		
Course objectives: This course will enable st					
• To impart the concepts of IOT terminole					
• To impart the concepts of M2M (machin					
• To impart Python Scripting Language and					
• To impart the concepts of Raspberry PI/A			tions		
• To impart the concepts of the implement		levices			
LIST OF LAB EXPERIMENTS BT					
Study the fundamentals of IOT software's and components.					
2. Familiarization with the detailed concepts of	of Arduino/Raspberry Pi.				
3. Build a circuit and Develop a program to	interface LED/Buzzer with Arduino	/Raspberry Pi to	o turn (on LED	
for 1 second after every 2 seconds.					
4. Design the circuit and develop a program	for smart agriculture system using	smart phone and	d simu	late the	
circuit with the help of Arduino.					
5. Design the circuit and develop a program f		ing system using	g Smar	t phone	
and simulate the circuit with the help of Ardu	ino.				
6. Build a circuit and develop a program for	Wireless sensor network based water	tank level mon	itoring	system	
using Arduino.					
7. Design the circuit and develop a program for Google assisted home automation using Raspberry pi.					
8. Build a circuit using Raspberry pi based weather reporting over IOT.					
9. Design the circuit and develop a program for	or vehicle number plate recognition s	system using Ras	spberry	y Pi.	
10. Design the circuit using Raspberry Pi and develop a program for voice based hot or cold water dispenser					

10. Design the circuit using Raspberry Pi and develop a program for voice based hot or cold water dispenser system.

5. Syllabus Timeline

S/L	Syllabus Timeline	Description
1	Week 1	Introduction to IOT software and components.
2	Week 2	Familiarization with the detailed concepts of Arduino /Raspberry Pi.
3	Week 3	Program to interface LED/Buzzer with Arduino
4	Week 4	Program to develop smart agriculture system using smart phone
5	Week 5	Program for Energy management and monitoring system
6	Week 6	Program for Water tank level monitoring system.
7	Week 7	Program for Google Assisted Home Automation.
8	Week 8	To build a circuit for Weather Reporting Over IOT.
9	Week 9	To develop vehicle number plate recognition system.
10	Week 10	To develop hot or cold water dispenser system

6. Teaching-Learning Process Strategies

S/L	TLP Strategies:	Description
1	Lecture Method	Utilize various teaching methods within the lecture format to reinforce competencies.
2	Video/Animation	Incorporate visual aids like videos/animations to enhance understanding of concepts.
3	Collaborative Learning	Encourage collaborative learning for improved competency application.
4	Higher Order Thinking (HOTS) Questions:	Pose HOTS questions to stimulate critical thinking related to each competency.
5	Problem-Based Learning (PBL)	Implement PBL to enhance analytical skills and practical application of competencies

2023 Scheme - 3rd to 4th Sem Competency Based Syllabi for B.E in CS & BS

6	Multiple Representations	Introduce topics in various representations to reinforce competencies
7	Real-World Application	Discuss practical applications to connect theoretical concepts with real-world competencies.
8	Flipped Class Technique	Utilize a flipped class approach, providing materials before class to facilitate deeper understanding of competencies
9	Programming Assignments	Assign programming tasks to reinforce practical skills associated with competencies.

7. Assessment Details (both CIE and SEE)

Class Work:-A

CIE Split up for Laboratory based Ability Enhancement Course

SL. No.	Description	% of Marks	In Marks
1	Write-up, Conduction, result and Procedure	60%	30
2	Viva-Voce	40%	20
	Total	100%	50

The Test marks should be scaled down to 30marks (60% of the maximum Marks)

Laboratory Test: -B

CIE Split up for Test in Laboratory based Ability Enhancement Course

SL. No.	Description	% of Marks	In Marks
1	Write-up, Conduction, result and Procedure	60%	30
2	Viva-Voce	40%	20
	Total	100%	50

The Test marks should be scaled down to 20marks (40% of the maximum Marks)

Final CIE for Laboratory based Ability Enhancement Course

SL. No.	Description	% of Marks	In Marks
1	Scaled Down marks of record/journal-A	60% of the maximum	30
2	Scaled Down marks of test-B	40% of the maximum	20
	Total	100%	50

FinalCIEMarks =(A) + (B).

SEE for practical Course:

1. SEE m	arks for practical course shall be 50 marks		
SL. No.	Description	% of Marks	Marks
1	Write-up, Procedure	20%	20
2	Conduction and result	60%	60
3	Viva-Voce	20%	20
	Total	100%	100

.

2. SEE for practical course is evaluated for 100 marks and scored marks shall be scaled down to 50 marks.

3. Change of experiment/program is allowed only once and 20% marks allotted to the procedure/write-up part to be made zero.

4. Duration of SEE shall be 3 hours.

8. Learning Objectives

S/L	Learning Objectives					
1	Understand the basics of IoT (Internet of things) and its applications.					
2	2 Explore different types of sensors and actuators used in IoT applications.					
3	Learn how to set up and configure Arduino and Raspberry Pi for IoT projects.					
4	Gain Proficiency in programming Arduino and Raspberry Pi to collect sensor data					
5	Learn how to establish communication between Arduino/Raspberry Pi and the cloud or other devices.					
6	Understand the concept of data visualization and analysis for IoT applications.					

9. Course Outcomes (COs) and Mapping with POs/ PSOs

Course Outcome	Course Outcomes (COs)						
COs	Description						
M23BCS408D.1	Understand and apply basics of Iot (Internet of things) and its applications.						
M23BCS408D.2	Interface Input/ Output devices, sensors and communication modules.						
M23BCS408D.3	Create a solution to perform remotely monitor data and control devices.						
M23BCS408D.4	Develop real life IOT based projects.						
M23BCS408D.5	Evaluate various IOT protocols for designating real world scenarios.						

CO-PO-PSO Mapping

COs/POs	PO 1	PO 2	PO 3	PO 4	PO 5	PO 6	PO 7	PO 8	PO 9	PO1 0	PO1 1	PO1 2	PSO1	PSO2
M23BCS408D.1	3												3	
M23BCS408D.2		3												3
M23BCS408D.3			3		3								3	
M23BCS408D.4			3		3									3
M23BCS408D.5				3									3	
M23BCS408D	3	3	3	3	3								3	3

10. Assessment Plan

Continuous Internal Evaluation (CIE)									
CO1 CO2 CO3 CO4 CO5 Total									
Program 1 to 10	10	10	10	10	10	50			
Total	10	10	10	10	10	50			
Semester End Examination (SEE)									

	CO1	CO2	CO3	CO4	CO5	Total
Program 1 to 10	20	20	20	20	20	100
Total	20	20	20	20	20	100

Conditions for SEE Paper Setting:

Each module of SEE question paper should be allocated with questions for 20% of the total SEE marks **11. Future with this Subject**

Engaging in hands-on IoT projects offers numerous opportunities and potential impacts on the future, both on an individual level and for society as a whole:

1. Career Opportunities: Hands-on IoT experience equips individuals with highly sought-after skills in electronics, programming, data analytics, and system integration. This can open doors to diverse career paths in fields such as IoT development, embedded systems engineering, data science, and smart infrastructure management.

2. Innovation and Entrepreneurship: IoT projects foster innovation by empowering individuals to develop and prototype novel solutions to real-world problems. This could lead to the creation of new products, services, and business models, driving entrepreneurship and economic growth.

3. Advancements in Technology: As more individuals and communities engage in hands-on IoT projects, we can expect to see accelerated advancements in IoT technologies. This includes improvements in sensor technology, communication protocols, edge computing, and artificial intelligence, leading to more sophisticated and efficient IoT systems.

4. Smart Cities and Sustainable Development: IoT projects have the potential to transform cities into smart, interconnected ecosystems where data-driven decision-making optimizes resource utilization, enhances public services, and improves quality of life. This could contribute to more sustainable and resilient urban development.

5. Empowerment and Inclusivity: Hands-on IoT projects democratize access to technology by providing individuals with the tools and knowledge to create their own IoT solutions. This empowerment fosters inclusivity by enabling participation from diverse communities, including hobbyists, students, entrepreneurs, and citizen scientists.

6. Addressing Societal Challenges: IoT projects can be instrumental in addressing pressing societal challenges such as healthcare access, environmental monitoring, disaster response, and transportation efficiency.

4th Semester

Ability Enhancement Course (AE) **UNIVERSAL HUMAN VALUES (UHV)**

M23BUHK409

Universal Human Values (UHV)							
Course Code	M23BUHK409	CIE Marks	50				
Number of Lecture Hours/Week(L: T: P: S)	0:0:2:0	SEE Marks	50				
Total Number of Lecture Hours		Total Marks	100				
Credits	01	Exam Hours	01 Hour				
Evaluation Method	SEE paper shall be set for 50 questions, each of 01 mark. The pattern of the question paper is MCQ (multiple choice questions).						

Course objectives:

This course is intended to:

- To help the students appreciate the essential complementarity between 'VALUES' and 'SKILLS' to ensure 1. sustained happiness and prosperity which are the core aspirations of all human beings.
- To facilitate the development of a Holistic perspective among students towards life and profession as well 2. as towards happiness and prosperity based on a correct understanding of Human reality and the rest of existence. Such a holistic perspective forms the basis of Universal Human Values and the movement towards value-based living in a natural way.
- 3. To highlight plausible implications of such a Holistic understanding in terms of ethical human conduct, trustful and mutually fulfilling human behaviour and mutually enriching interaction with Nature.
- This course is intended to provide a much-needed orientation input in value education to the young 4. enquiring minds.

Teaching-Learning Process (General Instructions)

These are sample Strategies, which teachers can use to accelerate the attainment of the various course outcomes.

- The methodology of this course is explorational and thus universally adaptable. It involves a 1. systematic and rational study of the human being vis-à-vis the rest of existence.
- 2. In addition to the traditional lecture method, different types of innovative teaching methods may be adopted so that the activities will develop students' theoretical and applied skills.
- 3. State the need for UHV activities and their present relevance in society and provide real-life examples.
- 4. Support and guide the students in self-study activities.
- 5. You will also be responsible for assigning homework, grading assignments and quizzes, and documenting students' progress in real activities in the field.
- This process of self-exploration takes the form of a dialogue between the teacher and the students to 6. begin with, and then to continue within the student in every activity, leading to continuous selfevolution.
- 7. Encourage the students for group work to improve their creative and analytical skills.

Introduction to Value Education

Right Understanding, Relationship and Physical Facility (Holistic Development and the Role of Education) Understanding Value Education, Self-exploration as the Process for Value Education, Continuous Happiness and Prosperity - the Basic Human Aspirations, Happiness and Prosperity - Current Scenario, Method to Fulfil the Basic Human Aspirations

Module-2

Module-1

Harmony in the Human Being:

(3 hours) Understanding Human being as the Co-existence of the Self and the Body, Distinguishing between the Needs of the Self and the Body, The Body as an Instrument of the Self, Understanding Harmony in the Self, Harmony of the Self with the Body, Programme to ensure self-regulation and Health

Module-3

Harmony in the Family and Society:

Harmony in the Family - the Basic Unit of Human Interaction, 'Trust' - the Foundational Value in Relationships, 'Respect' - as the Right Evaluation, Other Feelings, Justice in Human-to-Human Relationships, Understanding Harmony in Society, Vision for the Universal Human Order

Module-4

Harmony in the Nature/Existence:

Understanding Harmony in Nature, Interconnectedness, self-regulation and Mutual Fulfilment among the Four

(3 hours)

(3 hours)

(3 hours)



Orders of Nature, Realizing Existence as Co-existence at All Levels, The Holistic Perception of Harmony in	1
Existence	

Diders of Nature, Realizing Existence as Co-existen	ice at All Lev	els, The Holisue I	rerception of	пагнопу ш
Existence	adada 5			
Implications of the Holistic Understanding – a Lo Natural Acceptance of Human Values, Definitivene Education, Humanistic Constitution and Universal H Technologies, Production Systems and Managemen towards Value-based Life and Profession Course outcome (Course Skill Set):	ss of (Ethical) Iuman Order,	Human Conduct Competence in Pr	, A Basis for ofessional E	thics Holistic
At the end of the course, students are expected to be	ecome more a	ware of themselve	es, and their	surroundings
 (family, society, nature); CO1. They would become more responsible in life while keeping human relationships and human CO2. They would have better critical ability. CO3. They would also become sensitive to their convalues, human relationship and human society. 	n nature in mir commitment to /).	nd.	have unders	tood (human
CO4. It is hoped that they would be able to apply v			n self in diff	erent day-to-
day settings in real life, at least a beginning w				
Expected to positively impact common graduate a	attributes like	•		
1. Ethical human conduct				
 Socially responsible behavior Holistic vision of life 				
 4. Environmentally responsible work 				
 Environmentally responsible work Having Competence and Capabilities for Main 	ntaining Healt	h and Hygiene		
 Appreciation and aspiration for excellence (m 				
Assessment Details (both CIE and SEE)	ority and gratie			
The weightage of Continuous Internal Evaluation (CIE) is 50% a	nd for Semester I	End Exam (S	SEE) is 50%.
The minimum passing mark for the CIE is 40% of the				
minimum passing mark is 35% of the maximum mar				
in the course if he/she secures a minimum of 40				
(Continuous Internal Evaluation) and SEE (Semester	End Examina	tion) taken togethe	er.	
Final CIE for Theory b	ased Ability H	Enhancement Co		
Components	Number	Weightage	Max. Marks	Min. Marks
(i) Internal Assessment-Tests (A)	2	50%	25	10
(ii) Assignments/Quiz/Activity (B)	2	50%	25	10
Total Marks (A+I	B)		50	20
The CIE question paper shall have MCQ set for 25 que	estions, each c	arrying one mark.		<u> </u>
Average internal assessment shall be the average of the				
The SEE question paper shall have MCQ set for 50 d			rk. The time	duration for
SEE is one hour		-		
Suggested Learning Resources:				

Suggested Learning Resources:

Books for READING:

Text Book and Teachers Manual

- The Textbook A Foundation Course in Human Values and Professional Ethics, R R Gaur, R Asthana, G 1. P Bagaria, 2nd Revised Edition, Excel Books, New Delhi, 2019. ISBN 978-93-87034-47-1
- The Teacher"s Manual for A Foundation Course in Human Values and Professional Ethics, R R Gaur, R 2. Asthana, G

Reference Books

- Jeevan Vidya: Ek Parichaya, A Nagaraj, Jeevan Vidya Prakashan, Amar kantak, 1999. 1.
- 2. Human Values, A.N. Tripathi, New Age Intl. Publishers, New Delhi, 2004.
- 3. The Story of Stuff (Book).
- 4. The Story of My Experiments with Truth - by Mohandas Karamchand Gandhi
- 5. Small is Beautiful - E. F Schumacher.
- 6. Slow is Beautiful - Cecile Andrews
- 7. Economy of Permanence - J C Kumarappa
- Bharat Mein Angreji Raj Pandit Sunderlal 8.

- 9. Rediscovering India by Dharampal
- 10. Hind Swaraj or Indian Home Rule by Mohandas K. Gandhi
- 11. India Wins Freedom Maulana Abdul Kalam Azad
- 12. Vivekananda Romain Rolland (English)
- 13. Gandhi Romain Rolland (English)
- 14. Sussan George, 1976, How the Other Half Dies, Penguin Press. Reprinted 1986, 1991
- 15. Donella H. Meadows, Dennis L. Meadows, Jorgen Randers, William W. Behrens III, 1972, Limits to Growth Club of Rome's report, Universe Books.
- 16. A Nagraj, 1998, Jeevan Vidya Ek Parichay, Divya Path Sansthan, Amarkantak.
- 17. P L Dhar, RR Gaur, 1990, Science and Humanism, Commonwealth Publishers.
- 18. A N Tripathy, 2003, Human Values, New Age International Publishers.
- 19. SubhasPalekar, 2000, How to practice Natural Farming, Pracheen (Vaidik) KrishiTantraShodh, Amravati.
- 20. E G Seebauer & Robert L. Berry, 2000, Fundamentals of Ethics for Scientists & Engineers , Oxford University Press
- 21. M Govindrajran, S Natrajan & V.S. Senthil Kumar, Engineering Ethics (including Human Values), Eastern Economy Edition, Prentice Hall of India Ltd.
- 22. B P Banerjee, 2005, Foundations of Ethics and Management, Excel Books.
- 23. B L Bajpai, 2004, Indian Ethos and Modern Management, New Royal Book Co., Lucknow. Reprinted 2008.

Web links and Video Lectures (e-Resources):

- 1. Value Education websites,
- 2. https://www.uhv.org.in/uhv-ii
- 3. http://uhv.ac.in
- 4. ttp://www.uptu.ac.in
- 5. Story of Stuff.
- 6. <u>http://www.storyofstuff.com</u>
- 7. Al Gore, An Inconvenient Truth, Paramount Classics, USA
- 8. Charlie Chaplin, Modern Times, United Artists, USA
- 9. IIT Delhi, Modern Technology the Untold Story
- 10. Gandhi A., Right Here Right Now, Cyclewala Productions
- 11. https://www.youtube.com/channel/UCQxWr5QB_eZUnwxSwxXEkQw
- 12. https://fdp-si.aicte-india.org/8dayUHV_download.php
- 13. <u>https://www.youtube.com/watch?v=8ovkLRYXIjE</u>
- 14. https://www.youtube.com/watch?v=OgdNx0X923I
- 15. <u>https://www.youtube.com/watch?v=nGRcbRpvGoU</u>
- 16. https://www.youtube.com/watch?v=sDxGXOgYEKM

4th Semester

Non-Credit Mandatory Course (NCMC) NATIONAL SERVICE SCHEME (NSS)

M23BNSK410

Natio	nal Service Scheme (N	SS)	
Course Code	M23BNSK410		
Number of Lecture Hours/Week(L: T: P: S)	0:0:2:0	CIE Marks	100
Total Number of Lecture Hours		SEE Marks	-
Credits	0	Total Marks	100
Activities Report Evaluation by College	NSS Officer at the end	of every semester $(3^{rd} \text{ to } 6^t)$	^h semester)
Course objectives:			
 National Service Scheme (NSS) will ena Understand the community in general in Identify the needs and problems of the of Develop among themselves a sense of practical solutions to individual and com Develop competence required for group community participation to acquire lead Develop capacity to meet emergencies harmony in general. 	n which they work. community and involve social & civic responsi nmunity problems. p-living and sharing of ership qualities and dem	bility & utilize their know responsibilities & gain skil locratic attitudes.	ls in mobilizing
General Instructions - Pedagogy :			
These are sample Strategies, which tea outcomes.	achers can use to accele	erate the attainment of the	e various course
 In addition to the traditional lecture n adopted so that the activities will develop State the need for NSS activities and its 	op students' theoretical a	nd applied social and cultur	ral skills.
 Support and guide the students for self- 	-	society and i tovide rear-in	ie examples.
 4. You will also be responsible for assigni students' progress in real activities in the 	ng homework, grading	assignments and quizzes, a	nd documenting
5. Encourage the students for group work t	to improve their creative	and analytical skills.	
Contents :			
1. Organic farming, Indian Agriculture (Pa			
2. Waste management–Public, Private and	•		· · ·
 Setting of the information imparting club Water conservation techniques – Role of 	-		conomic issues.
 Water conservation techniques – Rote of Preparing an actionable business pr implementation. 		-	l approach for
6. Helping local schools to achieve good r education.	esults and enhance their	enrolment in Higher/ techn	nical/ vocational
 Developing Sustainable Water managen Contribution to any national level initi Swatch Bharat, Atmanirbhar Bharath, M Spreading public awareness under rural 	ative of Government o Iake in India, Mudra sch	f India. For eg. Digital In heme, Skill development pr	dia, Skill India,
10. Social connect and responsibilities.			
11. Plantation and adoption of plants. Know			
 Organize National integration and socia Govt. school Rejuvenation and helping 			n 02 programs).
NOTE:			
1. Student/s in individual or in a group Sh end of that respective semester for succ consent of HOD of the department.	cessful completion as po	er the instructions of NSS	
2. At the end of every semester, activity re	port should be submitted	d for evaluation.	

Sem	Topics / Activities to be Covered
3 rd Sem for 25 Marks	 Organic farming, Indian Agriculture (Past, Present, and Future) Connectivity for marketing. Waste management– Public, Private and Govt organization, 5 R's. Setting of the information imparting club for women leading to contribution in social and economic issues.
4 th Sem for 25 Marks	 Water conservation techniques – Role of different stakeholders– Implementation. Preparing an actionable business proposal for enhancing the village income and approach for implementation. Helping local schools to achieve good results and enhance their enrolment in Higher/ technical/ vocational education.
5 th Sem for 25 Marks	 Developing Sustainable Water management systems for rural areas and implementation approaches. Contribution to any national-level initiative of the Government of India. Foreg. Digital India, Skill India, Skill India, Swachh Bharat, Atmanirbhar Bharath, Make in India, Mudra scheme, Skill development programs etc. Spreading public awareness under rural outreach programs.(minimum 5 programs). Social connect and responsibilities.
6 th Sem for 25 Marks	 Plantation and adoption of plants. Know your plants. Organize National integration and social harmony events /workshops /seminars. (Minimum 02 programs). Govt. school Rejuvenation and helping them to achieve good infrastructure.

Distribution of Activities - Semester wise from 3rd to 6th semester

Course outcomes (Course Skill Set):

At the end of the course, the student will be able to:

Cos	Description
M23BNSK410.1	Understand the importance of his / her responsibilities towards society.
M23BNSK410.2	Analyse the environmental and societal problems/issues and will be able to design
W125D1\\5K410.2	solutions for the same.
M23BNSK410.3	Evaluate the existing system and to propose practical solutions for the same for
W125D1\5K410.5	sustainable development.
M23BNSK410.4	Implement government or self-driven projects effectively in the field.
M23BNSK410.5	Develop capacity to meet emergencies and natural disasters & practice national
1V123D1\3K410.3	integration and social harmony in general.

Pedagogy – Guidelines :

It may differ depending on local resources available for the study as well as environment and climatic differences, location, and time of execution.

Sl No	Торіс	Group size	Location	Activity execution	Reporting	Evaluation of the Topic
1.	Organic farming, Indian Agriculture (Past, Present, and Future) Connectivity for marketing.	May be individual or team	Farmers land/ Villages/ roadside/ community area /College campus etc	Site selection / proper consultation/ Continuous monitoring/ Information board	Report should be submitted by an individual to the concerned evaluation authority	Evaluation as per the rubrics of the scheme and syllabus by NSS officer
2.	Waste management– Public, Private and	May be individual	Villages/ City Areas / Grama	Site selection / proper	Report should	Evaluation as per the rubrics



	Govt	or team	panchayat/	consultation/	be submitted	of the scheme
	organization, 5 R's.		public	Continuous	by an	and
			associations/	monitoring/	individual	syllabus by
			Government	Information	to the	NSS officer
			Schemes	board	concerned	
			officers /		evaluation	
			campus etc		authority	
3.	Setting of the information imparting club for women leading to contribution in social and economic issues.	May be individual or team	Women empowerment groups/ Consulting NGOs & Govt Teams / College campus etc	Group selection / proper consultation / Continuous monitoring / Information board	Report should be submitted by an individual to the concerned evaluation	Evaluation as per the rubrics of the scheme and syllabus by NSS officer
4.	Water conservation techniques – Role of different stakeholders– Implementation.	May be individual or team	Villages/ City Areas / Grama panchayat/ public associations/ Government Schemes officers, campus etc	Site selection / Proper consultation/ Continuous monitoring/ Information board	authority Report should be submitted by an individual to the concerned evaluation authority	Evaluation as per the rubrics of the scheme and syllabus by NSS officer
5.	Preparing an actionable business proposal for enhancing the village income and approach for implementation.	May be individual or team	Villages/ City Areas / Grama panchayat/ public associations/ Government Schemes officers, campus etc	Group selection / proper consultation / Continuous monitoring / Information board	Report should be submitted by an individual to the concerned evaluation authority	Evaluation as per the rubrics of the scheme and syllabus by NSS officer
6.	Helping local schools to achieve good results and enhance their enrolment in Higher/ technical/ vocational education.	May be individual or team	Villages/ City Areas / Grama panchayat/ public associations/ Government Schemes officers, campus etc	School selection / proper consultation / Continuous monitoring / Information board	Report should be submitted by an individual to the concerned evaluation authority	Evaluation as per the rubrics of the scheme and syllabus by NSS officer
7.	Developing Sustainable Water management system for rural areas and implementation approaches.	May be individual or team	Villages/ City Areas / Grama panchayat/ public associations/ Government Schemes officers /	Site selection / proper consultation / Continuous monitoring / Information board	Report should be submitted by an individual to the concerned evaluation	Evaluation as per the rubrics of the scheme and syllabus by NSS officer

2023 Scheme - 3^{rd} to 4^{th} Sem Competency Based Syllabi for B.E in CS & BS



2023 Scheme - 3 ^{re}	^d to 4 th Sem	Competency	Based Syllabi	for B.E in CS & BS

			campus etc		authority	
8.	Contribution to any national-level initiative of the Government of India. For eg. Digital India, Skill India, Swachh Bharat, Atmanirbhar Bharath, Make in India, Mudra scheme, Skill development programs etc.	May be individual or team	Villages/ City Areas / Grama panchayat/ public associations/ Government Schemes officers / campus etc	Group selection / proper consultation / Continuous monitoring / Information board	Report should be submitted by an individual to the concerned evaluation authority	Evaluation as per the rubrics of the scheme and syllabus by NSS officer
9.	Spreading public awareness under rural outreach programs.(minimum5 programs). ///// Social connect and responsibilities.	May be individual or team	Villages/ City Areas / Grama panchayat/ public associations/ Government Schemes officers / campus etc	Group selection / proper consultation / Continuous monitoring / Information board	Report should be submitted by an individual to the concerned evaluation authority	Evaluation as per the rubrics of the scheme and syllabus by NSS officer
10.	Plantation and adoption of plants. Know your plants.	May be individual or team	Villages/ City Areas / Grama panchayat/ public associations/ Government Schemes officers / campus etc	Place selection / proper consultation / Continuous monitoring / Information board	Report should be submitted by an individual to the concerned evaluation authority	Evaluation as per the rubrics of the scheme and syllabus by NSS officer
11.	Organize National integration and social harmony events /workshops /seminars. (Minimum 02 programs).	May be individual or team	Villages/ City Areas / Grama panchayat/ public associations/ Government Schemes officers / campus etc	Place selection / proper consultation / Continuous monitoring / Information board	Report should be submitted by an individual to the concerned evaluation authority	Evaluation as per the rubrics of the scheme and syllabus by NSS officer
12.	Govt. school Rejuvenation and helping them to achieve good infrastructure.	May be individual or team	Villages/ City Areas / Grama panchayat/ public associations/ Government Schemes officers / campus etc	Place selection / proper consultation / Continuous monitoring / Information board	Report should be submitted by an individual to the concerned evaluation authority	Evaluation as per the rubrics of the scheme and syllabus by NSS officer



2023 Scheme - 3^{rd} to 4^{th} Sem Competency Based Syllabi for B.E in CS & BS

Dlan of	Action ((Execution of Activities For Fach S		,	
Sl. No	Action ((Execution of Activities For Each S	emester) Session Desci	rintior	
1	Lecture session by NSS Officer	e Session Desci	iption	
2	Students' Presentation on Topics			
$\frac{2}{3}$	•	1		
	Presentation - 1 , Selection of topic, PHASE			
4	Commencement of activity and its progress -	PHASE - 2		
5	Execution of Activity			
6	Execution of Activity			
7	Execution of Activity			
8	Execution of Activity			
9	Execution of Activity			
10	Case study-based Assessment, Individual per	formance		
11	Sectorwise study and its consolidation			
12	Video-based seminar for 10 minutes by each	student At the	end of	the semester with a Report.
•	In every semester from 3rd semester to 6th se scheme and syllabus. At the end of every semester student perfor assigned activity progress and its completion At last in 6 th semester consolidated report of should be submitted as per the instructions.	ormance has to	be ev	valuated by the NSS officer for the
Assessn	nent Detans:	CIE	1	
	Weightage	CIE –		
Presenta	ation - 1	100%		Implementation strategies of the
Selectio	n of topic, PHASE - 1	10 Marks		project (NSS work).
Comme PHASE	ncement of activity and its progress - - 2	10 Marks		The last Report should be signed by the NSS Officer, the HOD, and the principal.
Case Perform	Study-based Assessment Individual ance with Report	10 Marks	•	At last Report should be evaluated by the NSS officer of the institute.
Sector-v	vise study & its consolidation	10 Marks		Finally, the consolidated marks sheet
	ased seminar for 10 minutes by each student nd of semester with Report. Activities.	10 Marks		should be sent to the university and made available at the LIC visit.
	arks for the course in each semester	50 Marks		
Marks	scored for 50 by the students should be Sca	le down to 25	marks	In each semester for CIE entry in
	U portal.			v
	ks CIE entry will be entered in University	IA marks por	tal at	the end of each semester 3 rd to 6 th
sem, Re	eport and assessment copy should be made a	vailable in the	e depa	rtment semester wise
	s should present the progress of the activities			
the field				
There sl	nould be positive progress in the vertical order	for the benefit	of soc	iety in general.
	ted Learning Resources:			
Books :	-			
1. NSS	Course Manual, Published by NSS Cell, VTU	Belagavi.		
	rnment of Karnataka, NSS cell, activities repo	-		
	rnmont of India NSS coll Activities reports a			

3. Government of India, NSS cell, Activities reports and manual.

4th Semester

Non-Credit Mandatory Course (NCMC) YOGA

M23BYOK410

	Yoga		
Course Code	M23BYOK410		
Number of Lecture Hours/Week(L: T: P: S)	0:0:2:0	CIE Marks	100
Total Number of Lecture Hours		SEE Marks	-
Credits	0	Total Marks	100
	jective type Theory / Prac		100
Course objectives:			
1. To enable the student to have good Health			
2. To practice mental hygiene.			
3. To possess emotional stability.			
4. To integrate moral values.			
5. To attain a higher level of consciousness.			
The Health Benefits of Yoga			
The benefits of various yoga techniques have	been supposed to improv	ve	
 body flexibility, 			
• performance,			
• stress reduction,			
• attainment of inner peace, and			
• self-realization.		1 12 6 1	
The system has been advocated as a complem ailments such as	ientary treatment to aid th	he healing of several	
 coronary heart disease, depression 			
 depression, anxiety disorders,			
anxiety disorders,asthma, and			
,	naluding musaulaskalata	I problems and traumatic	hroin inium
• extensive rehabilitation for disorders i The system has also been suggested as behavi			
abuse (including alcohol abuse).	for a merupy for smoking	cessation and substance	·
If you practice yoga, you may receive these p	hysical, mental, and spiri	tual benefits:	
Physical	, , , <u>1</u>		
1. Improved body flexibility and bal	lance		
2. Improved cardiovascular enduran			
3. Improved digestion	-		
4. Improved abdominal strength			
5. Enhanced overall muscular streng	gth		
6. Relaxation of muscular strains			
7. Weight control			
8. Increased energy levels			
9. Enhanced immune system			
 Mental 1. Relief of stress resulting from the 	control of amotions		
2. Prevention and relief from stress-			
3. Intellectual enhancement, leading		aking skills	
 Spiritual 	, to improved decision-in	uning brins	
1. Life with meaning, purpose, and	direction		
2. Inner peace and tranquility			
3. Contentment			
	Yoga Syllabus		
	Semester III		

- Yoga, its origin, history and development. Yoga, its meaning, definitions.
- Different schools of yoga, Aim and Objectives of yoga, importance of prayer
- Yogic practices for a common man to promote positive Health

- Rules to be followed during yogic practices by the practitioner
- Yoga its misconceptions,
- Difference between yogic and non-yogic practices
- Surya namaskar prayer and its meaning, Need, importance and benefits of Surya namaskar 12 count, 2 rounds
- Asana, Need, importance of Asana. Different types of asanas. Asana its meaning by name, technique, precautionary measures and benefits of each asana
- Different types of Asanas
 - a. Sitting
 - 1. Padmasana
 - 2. Vajrasana
 - b. Standing
 - 1. Vrikshana
 - 2. Trikonasana
 - c. Prone line
 - 1. Bhujangasana
 - 2. Shalabhasana
 - d. Supine line
 - Utthitadvipadasana
 Ardhahalasana

Semester IV

- Patanjali's Ashtanga Yoga, its need and importance.
- Yama : Ahimsa, satya, asteya, brahmacarya, aparigraha.
- Niyama :shoucha, santosh, tapa, svaadhyaya, Eshvarapranidhan
- Suryanamaskar12 count- 4 rounds of practice
- Asana, Need, importance of Asana. Different types of asana. Asana its meaning by name, technique, precautionary measures and benefits of each asana.
- Different types of Asanas
 - a. Sitting
 - 1. Sukhasana
 - 2. Paschimottanasana
 - b. Standing
 - 1. Ardhakati Chakrasana
 - 2. Parshva Chakrasana
 - c. Prone line
 - 1. Dhanurasana
 - d. Supine line
 - 1. Halasana
 - 2. Karna Peedasana
 - Meaning, importance and benefits of Kapalabhati.
 - 40 strokes/min 3 rounds
- Meaning, Need, importance of Pranayama. Different types. Meaning by name, technique, precautionary measures and benefits of each Pranayama.
- Pranayama
 - 1. Suryanuloma Viloma
 - 2. Chandranuloma-Viloma
 - 3. Suryabhedana
 - 4. Chandra Bhedana
 - 5. Nadishodhana

Semester V

- Patanjali'sAshtanga Yoga its need and importance.
 - Ashtanga Yoga
 - 1. Asana
 - 2. Pranayama
 - 3. Pratyahara
 - Asana its meaning by name, technique, precautionary measures and benefits of each asana
- Different types of Asanas
 - a. Sitting 1. Ardha Ushtrasana 2. Vakrasana 3. Yogamudra in Padmasana

- b. Standing 1. UrdhvaHastothanasana 2. Hastapadasana 3. ParivrittaTrikonasana 4. Utkatasana
- c. Prone line 1. Padangushtha Dhanurasana 2. Poorna Bhujangasana / Rajakapotasana
- d. Supine line 1. Sarvangasana 2. Chakraasana 3. Navasana/Noukasana 4. Pavanamuktasana
- Revision of practice 60 strokes/min 3 rounds
- Meaning by name, technique, precautionary measures and benefits of each Pranayama 1. Ujjayi 2. Sheetali 3. Sheettari

Semester VI

- Ashtanga Yoga
 - 1. Dharana
 - 2. Dhyana (Meditation)
 - 3. Samadhi
- Asana by name, technique, precautionary measures and benefits of each asana
- Different types of Asanas
 - a. Sitting 1. Bakasana 2. Hanumanasana 3. Ekapada Rajakapotasana 4. Yogamudra in Vajrasana
 - b. Standing 1. Vatayanasana 2. Garudasana
 - c. Balancing 1. Veerabhadrasana 2. Sheershasana
 - d. Supine line 1. Sarvangasana 2. Setubandha Sarvangasana 3. Shavasanaa (Relaxation poisture).
 - Revision of Kapalabhati practice 80 strokes/min 3 rounds
 - Different types. Meaning by name, technique, precautionary measures and benefits of each Pranayama 1. Bhastrika 2. Bhramari
 - Meaning, Need, importance of Shatkriya.
 - Different types. Meaning by name, technique, precautionary measures and benefits of each Kriya 1. Jalaneti & sutraneti 2. Nouli (only for men) 3. Sheetkarma Kapalabhati

Course outcomes (Course Skill Set):

At the end of the course, the student will be able to:

- Understand the meaning, aim and objectives of Yoga.
- Perform Suryanamaskar and able to Teach its benefits.
- Understand and teach different Asanas by name, its importance, methods and benefits.
- Instruct Kapalabhati and its need and importance.
- Teach different types of Pranayama by its name, precautions, procedure and uses
- Coach different types of Kriyas, method to follow and usefulness.

Assessment Details (both CIE and SEE)

- Students will be assessed with internal test by a. Multiple choice questions b. Descriptive type questions (Two internal assessment tests with 25 marks/test)
- Final test shall be conducted for whole syllabus for 50 marks.
- Continuous Internal Evaluation shall be for 100 marks (including IA test)

Suggested Learning Resources:

Books:

- 1. Yogapravesha in Kannada by Ajitkumar
- 2. Light on Yoga by BKS Iyengar
- 3. Teaching Methods for Yogic practices by Dr. M L Gharote & Dr. S K Ganguly
- 4. Yoga Instructor Course hand book published by SVYASA University, Bengaluru
- 5. Yoga for Children step by step by Yamini Muthanna

Web links and Video Lectures (e-Resources):

Refer links

6. <u>https://youtu.be/KB-TYlgd1wE</u>

7. https://youtu.be/aa-TG0Wg1Ls

4th Semester

Non-Credit Mandatory Course (NCMC) PHYSICAL EDUCATION (SPORTS & ATHLETICS) — I

M23BPEK410

		Semester - III		
	PHYSICAL E	DUCATION (SPORTS & A	THLETICS) — I	
	Course Code	M23BPEK410	CIE Marks	100
Number of Lecture H	ours/Week(L: T:		SEE Marks	
	P: S)			
Total Number of	of Lecture Hours		Total Marks	100
	Credits	0	Exam Hours	-
Course Outcomes: A	At the end of the c	ourse, the student will be able	to	
Cos		Descripti		
M23BPEK410.1 Understand the fundamental concepts and skills of Physical Educa				
M23BPEK410.2	Nutrition and Fit	of health-related Exercise	s Sports for overall a	rowth and
W125D1 121X410.2	development.		s, sports for overall g	iowiii allu
M23BPEK410.3		ion for the professionals in Ph	systeal Education and Sports	5.
M23BPEK410.4		competition at regional/state		
M23BPEK410.5 Create consciousness among the students on Health, Fitness and Wellness in				
developing and maintaining a healthy lifestyle.				
	1.0	Module-1		
Orientation:				(5 hours)
A. Lifestyle				
B. Fitness				
C. Food & Nutri				
D. Health & We				
E. Pre-Fitness te	est.	Module-2		
General Fitness & (Components of F			(15 hours)
	(Free Hand exerc			(10 1100115)
	Push-up / Pull-up			
C. Speed -30		15		
D. Agility $-S$				
E. Flexibility -				
•		- Harvard step Test		
T. Calulovasci		Module-3		
Recreational Activi	ties:	1110uuit-5	(10 hours)
A. Postural def				
B. Stress mana				
	0			
C. Aerobics.				

Scheme and Assessment for auditing the course and Grades:

Sl. No.	Activity	Marks
1.	Participation of student in all the modules	20
2.	Quizzes — 2, each of 15 marks	30
3.	Final presentation/exhibition / Participation in competitions/practical on specific tasks assigned to the students	50
	Total	100

PHYSICAL EDUCATION (SPORTS & ATHLETICS) - II

Course Outcomes: At the end of the course, the student will be able to

- CO1.Understand the ethics and moral values in sports and athletics
- CO2.Perform in the selected sports or athletics of the student's choice.

CO3.Understand the roles and responsibilities of organisation and administration of sports and games.

Module-1

 Ethics and Moral Values:
 (5 hours)

 A. Ethics in Sports
 (5 hours)

 B. Moral Values in Sports and Games
 Module-2

 Specific Games (Any one to be selected by the student):

 A. Volleyball — Attack, Block, Service, Upper Hand Pass and Lower hand Pass.

- B. Throwball Service, Receive, Spin attack, Net Drop & Jump throw.
- C. Kabaddi Hand touch, Toe Touch, Thigh Hold, Ankle hold and Bonus.
- D. Kho-Kho Giving Kho, Single Chain, Pole dive, Pole turning, 3-6 Up.
- E. Table Tennis Service (Fore Hand & Back Hand), Receive (Fore Hand & Back Hand), Smash.
- F. Athletics (Track / Field Events) Any event as per availability of Ground.

Module-3

(5 hours)

Scheme and Assessment for auditing the course and Grades:

Role of Organisation and administration:

Sl. No.	Activity	Marks
1.	Participation of student in all the modules	20
2.	Quizzes — 2, each of 15 marks	30
3.	Final presentation/exhibition / Participation in competitions/practical on specific tasks assigned to the students	50
	Total	100

	4 th Semester	Basic Science Course (BS) Diploma Mathematics-II	M23BDIPM411	
--	--------------------------	---	-------------	--

1. Prerequisites

S/L	Proficiency	Prerequisite		
		S		
Linear Algebra Linear				
2	Higher-Order Differential Equations	To effectively learn and understand higher-order differential equations, one should have a solid foundation in several mathematical areas like Algebraic Manipulations, Differentiation, First-Order ODEs, Familiarity with solving second-order linear differential equations with constant coefficients, including homogeneous and non-homogeneous cases and Partial Fraction.		
3	Probability Theory Higher-Order Differential Equations	Probability theory is an essential subject for engineering students, as it provides the foundation for understanding and modeling uncertainty in various engineering applications. Comfort with simplifying and solving algebraic equations, Understanding of basic counting principles, such as the multiplication rule, permutations, and combinations.		
4	Numerical Methods-I & II	Strong foundation in calculus, linear algebra, and basic programming skills. Understanding concepts such as differentiation, integration, matrices, vectors, and algorithms is essential for effectively applying numerical methods in solving mathematical problems.		
5	Previous Coursework	Completion of introductory courses in Mathematics or a related field.		

2. Competencies

S/L	Competencies	KSA Description		
1	Linear Algebra	 Knowledge:Understand the concept of an inverse matrix and how to find it (if it exists), solving systems of linear equations, such as Gaussian elimination and matrix inversion, Understand row reduction techniques and the concepts of row echelon form (REF) and reduced row echelon form (RREF). Skills: Studying linear algebra effectively requires a combination of specific skills and Analytical Skills to develop the ability to approach and solve a variety of linear algebra problems systematically, Attitude: Understanding its practical utility can make the subject more engaging and relevant. 		
2	Higher- Order Differential Equations	 Knowledge: Understand what constitutes a higher-order differential equation and the significance of the order, differences and implications of homogeneous and non-homogeneous equations, learn to form and solve the characteristic equation to find the general solution of homogeneous equations, Skills: Develop the ability to systematically approach and solve a variety of differential equations, Recognize and understand the applications of differential equations in other areas of engineering, such as mechanical vibrations, electrical circuits, and control systems, develop skills to model real-world engineering problems using differential equations. Attitude: It can significantly enhance your learning experience and success in studying higher-order differential equations, some of them are 		
3	Probabil ity Theory	 Knowledge: Understanding of basic probability concepts including sample spaces, events, and the axioms of probability, Familiarity with probability rules such as addition and multiplication rules. Skills: Develop systematic approaches to solving probability problems, Practice breaking down complex problems into simpler parts. Enhance the ability to critically evaluate probabilistic models and assumptions. Attitude: Develop an interest in how probability theory applies to real-world engineering problems, such as reliability analysis, quality control, and risk assessment. 		

4	Numeric al Methods- I & II	 Knowledge: Students will learn various numerical approximation techniques, such as interpolation, curve fitting, and numerical differentiation and integration, which are essential for approximating functions and data in engineering analysis. Skills: It helps to acquire practical skills and knowledge that are essential for solving complex engineering problems that may not have analytical solutions. Solving complex engineering problems, analyzing mechanical systems, and optimizing design processes using computational tools and simulations. Attitude: Methodical approach to testing and validating numerical algorithms for accuracy and efficiency. Adaptability to new tools, libraries, and frameworks that facilitate numerical computations.
---	-------------------------------------	--

3. Syllabus

Diploma Mathematics-II			
	Semester-IV		
Course Code	M23BDIPM411	CIE Marks	50
Number of Lecture Hours/Week(L: T: P: S)	(2:0:0:0)	SEE Marks	00
Total Number of Lecture Hours	20 Hours	Total Marks	50
Credits	00	Exam Hours	00

Course objectives:

The mandatory course M23BDIPM411viz., Diploma Mathematics –IIaims to provide essential concepts of Linear algebra, Second and higher-order differential equations, insight into Elementary probability theory and Numerical methods.

Module -1: Linear Algebra

Introduction, Rank of a matrix by elementary row operations, Consistency of system of linear equations, Solution by Gauss Elimination method. Eigenvalues and eigenvectors of a square matrix. Problems.

Module -2: Higher-Order Differential Equations

Linear homogeneous/nonhomogeneous differential equations of second and higher-order with constant coefficients. Solution by using the inverse differential operator method.

Module -3: Probability Theory

Introduction, Sample space and Events, Axioms of Probability. Addition and Multiplication theorem. Conditional Probability. Independent events. Baye's theorem, Problems.

Module -4: Numerical Methods -1

Finite differences, Interpolation/extrapolation using Newton's forward and Backward difference formulae (No derivation), Problems. Solution of polynomial and transcendental equations by Newton–Raphson and Regula–Falsi methods (no derivation), Problems. Numerical Integration: Simson's 1/3 rd rule and 3/8 rule, problems.

Module -5: Numerical Methods -2

Numerical solution of first-order ordinary differential equations: Taylor's series method, Modified Euler's method, Runge-Kutta method of order 4, Milne's predictor-corrector method. Problems.

Text Books:

1. Higher Engineering Mathematics: B. S. Grewal, Khanna Publishers, New Delhi, 43rd Ed., 2015.

2. Higher Engineering Mathematics: V. Ramana, McGraw-Hill Education, 11th Ed.

Reference Books:

1. Engineering Mathematics: Srimanta Pal & Subodh C. Bhunia, Oxford University Press, 3rd Reprint, 2016.

2. A textbook of Engineering Mathematics: N.P Bali and Manish Goyal, Laxmi Publications, Latest edition.

3. Higher Engineering Mathematics: H.K. Dass and Er. Rajnish Verma, S. Chand Publication (2014).

4. SyllabusTimeline

S/L	Syllabus Timeline	Description
1	Week 1-2: Linear Algebra	Introduction Rank of a matrix by elementary row operations Consistency of system of linear equations Problems Solution by Gauss Elimination method. problems Eigenvalues and eigenvectors of a square matrix.

2023 Scheme -	3^{rd} to 4	th Sem	Competency	Based Syllab	i for B.E in CS & BS

		Problems.
2	Week 3-4: Higher-Order Differential Equations	Linear homogeneous Complementary function Problems Non-homogeneous differential equations Solution by using the inverse differential operator method. Particular method for e ^{ax} Particular method for sinax/ cosax Particular method for x ⁿ
3	Week 5-6: Probability Theory	Introduction, Sample space and Events, Axioms of Probability. Addition and Multiplication theorem. Conditional Probability. Independent events. Baye's theorem, Problems.
4	Week 7-8: Numerical Methods -1	Solution of algebraic and transcendental equations - Regula-Falsi and Newton-Raphson methods, Problems. Finite differences, Interpolation using Newton's forward and backward difference formulae. Newton's divided difference formula Lagrange's interpolation formula. Problems. Numerical integration: Trapezoidal, Simpson's (1/3) rd and (3/8) th rules. Problems.
5	Week 9-10: Numerical Methods -2	Numerical solution of ordinary differential equations of first order and first degree - Taylor's series method. Problems Modified Euler's method Problems. Runge-Kutta method of fourth order. Problems. Milne's predictor-corrector formula. Problems.
6	Week 11-12: IntegrationandPractical Applications	Apply learned concepts and competencies to real-world scenarios. Hands-onpractice

5. Teaching-Learning Process Strategies

S/L	TLP Strategies:	Description
1	Lecture Method	Utilize various teaching methods within the lecture format to reinforce competencies.
2	Video/Animation	Incorporate visual aids like videos/animations to enhance understanding of concepts.
3	Collaborative Learning	Encourage collaborative learning for improved competency application.
4	Higher Order Thinking (HOTS) Questions:	Pose HOTS questions to stimulate critical thinking related to each competency.
5	Problem-Based Learning (PBL)	Implement PBL to enhance analytical skills and practical application of competencies
6	Multiple Representations	Introduce topics in various representations to reinforce competencies
7	Real-World Application	Discuss practical applications to connect theoretical concepts with real-world competencies.

2023 Scheme - 3rd to 4th Sem Competency Based Syllabi for B.E in CS & BS

8	Flipped Class Technique	Utilize a flipped class approach, providing materials before class to facilitate deeper understanding of competencies	
9	Programming Assignments	Assign programming tasks to reinforce practical skills associated with competencies.	

6. Assessment Details (both CIE and SEE)

The weightage of Continuous Internal Evaluation (CIE) is 100%. The minimum passing mark for theCIE is 40% of the maximum marks (100). A student shall be deemed to have satisfied the academic. Requirements if the student secures not less than 40% (40 Marks out of 100) in the CIE.

Continuous Internal Evaluation:

	Components	Number	Weightage	Max. Marks	Min. Marks	
(i)	Internal Assessment-Tests (A)	2	50%	25	10	
(ii)	Assignments/Quiz/Activity (B)	2	50%	25	10	
	TotalMarks	50	20			

FinalCIEMarks =(A) + (B)

Average internal assessment shall be the average of the 2 test marks conducted.

7. Learning Objectives

S/L	Learning Objectives	Description
1	Linear Algebra	Linear algebra is used to model and analyze dynamic systems, such as electrical circuits, mechanical systems, and chemical processes. Techniques like matrix operations, eigenvalues, and eigenvectors help engineers understand system behavior and design controllers for optimal performance.
2	Higher-Order Differential Equations	Engineers use higher-order differential equations to model the motion of mechanical systems such as vibrating structures, rotating machinery, and vehicles, also used to describe the behavior of electrical circuits, including the flow of current and voltage across different components.
3	Probability Theory	Probability theory in engineering is a mathematical framework used to model and analyze uncertainty in engineering systems. It provides tools for quantifying the likelihood of various outcomes and understanding the behavior of complex systems under uncertain conditions.
4	Numerical Methods	Numerical integration methods, such as the trapezoidal rule, Simpson's rule are used to approximate definite integrals. Numerical differentiation methods, such as finite differences, are used to estimate derivatives.

8. Course Outcomes (COs) and Mapping with POs/ PSOs

Course Outcomes (COs)

COs	Description					
M23BDIPM411.1	Apply elementary probability theory; solve related problems on consistency and system of					
	linear equations.					
M23BDIPM411.2	Apply numerical methods in modeling and the concept of higher order differential					
	equations for solving engineering problems.					
M23BDIPM411.3	Analyze the Engineering application problem through Numerical technique.					

CO-PO-PSO Mapping

COs/POs	PO1	PO2	PO3	PO4	PO5	PO6	PO7	PO8	PO9	PO10	PO11	PO12
M23BDIPM411.1	3	-	-	-	-	-	-	-	-	-	3	-
M23BDIPM411.2	3	-	-	-	-	-	-	-	-	-	3	-
M23BDIPM411.3	-	3	-	-	-	-	-	-	-	-	-	3
M23BDIPM411	3	3	-	-	-	-	-	-	-	-	3	3

9. Assessment Plan

Continuous Internal Evaluation (CIE)								
	CO1	CO2	CO3	Total				
Module 1	2	3	5	10				
Module 2	2	3	5	10				
Module 3	2	3	5	10				
Module 4	2	3	5	10				
Module 5	2	3	5	10				
Total	10	15	25	50				

Continuous Internal Evaluation (CIE)

10. Future with this Subject

The "Diploma Mathematics-II "course in the second year of the B.E program has strong foundation for several future courses in the undergraduate program. The future for engineering students who study subjects like linear algebra, higher-order differential equations, probability theory, and numerical methods is promising and filled with opportunities. Here's why:

Industry Demand:

Industries across various sectors, including aerospace, automotive, electronics, and energy, rely heavily on mathematical modeling and analysis. Proficiency in subjects like linear algebra, differential equations, probability theory, and numerical methods is essential for solving complex engineering problems in these industries.

Advanced Technology and Innovation:

With the rapid advancement of technology, engineering solutions are becoming increasingly complex. Skills in mathematical modeling and computational techniques are crucial for developing innovative technologies and solutions. Knowledge of these mathematical subjects is not limited to a single engineering discipline but finds applications across various fields.Engineering students with a strong foundation in these subjects can explore interdisciplinary opportunities and collaborate on projects that require diverse skill sets.

Research and Development:

In research and development (R&D) roles, engineers often encounter complex mathematical problems that require advanced analytical and computational techniques. Proficiency in subjects like linear algebra, differential equations, and numerical methods is essential for conducting impactful research and developing innovative solutions.

